# **FINAL REPORT B**

**Climate Change Action Fund** 

Project A217

# SUMMARY OF COMMUNICATIONS AND PRESENTATIONS

# E. Swansburg and N. El-Jabi

School of Engineering / École de génie Université de Moncton Moncton, New Brunswick

# G. Chaput and D. Caissie

Diadromous Fish Division / Section des poissons diadromes Fisheries and Oceans / Pêches et Océans Canada Moncton, New Brunswick



### **COMMUNICATIONS AND PRESENTATIONS**

Results from this project have been presented at various workshops, symposiums and conferences in the past 8 months. To date, 7 presentations have been completed. Descriptions of presentations made are summarized below, while copies of material presented are attached to this document. Presenting author is underlined.

1). *Atlantic Canada Climate Change – A Community Forecast*: October 12 – 13<sup>th</sup> 2000, Rodd Miramichi River, Miramichi, New Brunswick

N. El-Jabi, G. Chaput, D. Caissie, and E. Swansburg
Pamphlet
Impact of climate change on river water temperatures and fish arowth

Distributed a pamphlet to government, industry, and community groups outlining the objectives and preliminary results of research on the effects of environmental conditions (temperature, discharge) on growth of juvenile Atlantic salmon.

2). *Miramichi Atlantic Salmon Workshop*: December 1, 2000, Atlantic Salmon Museum, Doaktown, New Brunswick

Authors:	N. El-Jabi, G. Chaput, D. Caissie, and <u>E. Swansburg</u>
Type of Communication:	Oral Presentation
Title:	Impact of climate change on river water temperatures and fish growth
	growth

This presentation briefly discussed preliminary changes in air temperature, discharge and fork length of juvenile Atlantic salmon in the last 30-50 years in the Northwest and Southwest Miramichi Rivers with reference to climate change. Workshop participants included government, industry, and community groups.

3). *Canadian Conference for Fisheries Research (CCFFR)*: January 4 – 6<sup>th</sup> 2001, Royal York Hotel, Toronto, Ontario

Authors:	E. Swansburg, N. El-Jabi, G. Chaput, and D. Caissie
Type of Communication:	Poster Presentation
Title:	Impact of climate change on river water temperatures and growth
	of Atlantic salmon (Salmo salar)

This presentation examined changes in air temperature, discharge and fork length of juvenile Atlantic salmon in the last 30-50 years in the Northwest and Southwest Miramichi Rivers with reference to climate change. Growth potential of juvenile Atlantic salmon (1970-99) was also examined using a maximum growth model and compared to changes in juvenile fork length. Conference participants included government, university, and industry.

4). *Miramichi Salmon Association Symposium*: February 10<sup>th</sup>, 2001, Boston, Massachusetts

Authors:	<u>D. Moore</u> and G. Chaput
Type of Communication:	Oral Presentation
Title:	What has caused decreased salmon returns to the Miramichi
	River in recent years - freshwater or marine factors?

This presentation examined whether declines in the return of adult salmon were as a result of decreased smolt production or decreased smolt survival at sea. Climate change (i.e. warmer river water temperatures) was examined as a factor contributing to decreased smolt production. Outfitters and anglers were in attendance.

5). *Fisheries and Oceans Open House – Science Branch*: March 2, 2001, Gulf Fisheries Centre, Moncton, New Brunswick

Authors:	E. Swansburg, N. El-Jabi, G. Chaput, and D. Caissie
Type of Communication:	Poster Presentation
Title:	Impact of climate change on river water temperatures and growth of Atlantic salmon ( <i>Salmo salar</i> ) / Impact du changement climatique sur la température de l'eau et sur la croissance du saumon Atlantic ( <i>Salmo salar</i> )

This presentation examined changes in hydrological and meteorological conditions and fork length of juvenile Atlantic salmon in the Miramichi River over the past 30 – 50 years, with reference to climate change. Associations between increased temperature and decreased fork length were described. Open house participants included government employees at Gulf Fisheries Centre.

6). *Fisheries Oceanography Committee*: March 27 - 30<sup>th</sup>, 2001, Gulf Fisheries Centre, Moncton, New Brunswick

Authors:	D. Caissie, E. Swansburg, G. Chaput and N. El-Jabi
Type of Communication:	Oral Presentation
Title:	Long-term hydrologic conditions in the Miramichi River and
	potential implication of climate change to aquatic resources

This presentation outlined the results of the climate change action fund (CCAF) research relating environmental conditions of the Miramichi River to fish population and fish growth. Data were presented on trends in both seasonal and annual air and discharge. Long-term trends in summer fish growth and its potential relation to water temperatures were also presented.

7). North Atlantic Working Group of the International Council for the Exploration of the Sea (ICES): April 2-12, 2001, Aberdeen, Scotland

Authors:	E. Swansburg, N. El-Jabi, <u>G. Chaput,</u> D. Caissie, and D. Moore
Type of Communication:	Oral Presentation, Distribution of Final Report
Title:	Impact of climate change on river water temperatures and juvenile
	salmon growth

A similar presentation was made at ICES as was given at the Fisheries Oceanography Committee. The working group consisted of national representatives from Canada and US and all European countries with interests in Atlantic salmon.

# For more information contact:

Nassir El-Jabi École de genie Université de Moncton Moncton, New Brunswick E1A 3E9 Tel: (506) 858-4296 eljabin@umoncton.ca

Gérald Chaput Fisheries and Oceans/ Pêches et Océans, Moncton, New Brunswick E1C 9B6 Tel: (506) 851-2022 ChaputG@dfo-mpo.gc.ca

Daniel Caissie Fisheries and Oceans/ Pêches et Océans, Moncton, New Brunswick E1C 9B6 Tel: (506) 851-6287 CaissieD@dfo-mpo.gc.ca

# CANADIAN CLIMATE ACTION FUND

# IMPACT OF CLIMATE CHANGE ON RIVER WATER TEMPERATURES AND FISH GROWTH

N. El-Jabi<sup>1</sup>, G. Chaput<sup>2</sup>, D. Caissie<sup>2</sup>, E. Swansburg<sup>1</sup>. <sup>1</sup>Université de Moncton, <sup>2</sup>Fisheries and Oceans Canada.

## INTRODUCTION:

Climate change in the Maritime Provinces is projected to result in a 2 to 6° C increase in air temperature within the next 100 years. Higher air temperatures are expected to contribute to increased water temperatures, alterations in stream flow conditions. and ultimatelv reductions in available fish habitat. In the Miramichi River, New Brunswick, Atlantic salmon (Salmo salar) are located near the southern limit of its' distribution, making them sensitive to extreme environmental conditions.

Recent increases in water temperature, approaching upper lethal limits (30° C), and severe low flow conditions may be adversely affecting growth of juvenile Atlantic salmon and reducing at sea survival.

## **OBJECTIVES**:

The objective of the present proposal is to examine hydrological conditions and river temperatures in eastern Canada during the past 50 years and to assess the potential consequences of climate change on the growth of juvenile Atlantic salmon.

### Specifically, the study will:

1. use an existing database on air temperature (1940-99) and water temperature (1990-99) to extend the water temperature time series from 1970-99. Level and frequency of high summer temperature events (1970-99) against the historical occurrences (1940-99) and relative to the warming scenario of 2 to 6° C.

2. examine the association between extreme hydrological conditions (high temperature and low flow) and size-atage juvenile Atlantic salmon (1970-99).

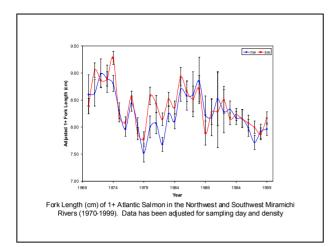
### PRELIMINARY RESULTS:

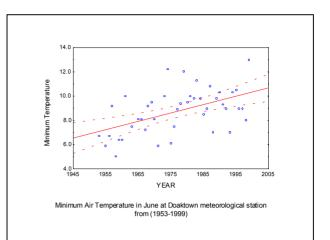
Record high summer air temperatures were observed in 1999, which resulted in a long duration of high water In 1998 and 1999. temperatures. deviations from monthly mean air temperatures were largest during the spring, fall and winter months. Extreme winter conditions (high peak flows) were not observed more frequently over recent years. However, severity of drought conditions has increased in the Miramichi Drainage Basin. The most severe low flow conditions in the past 60 years have been observed recently.

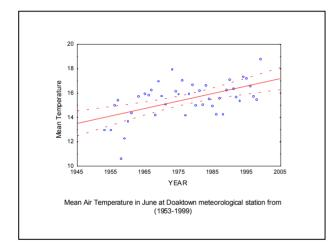
A stochastic model was calibrated using the Little Southwest Miramichi River temperatures, from 1992 to 1999. It was possible to predict stream water temperatures within 1.5° C of actual observed data on a daily basis. On a monthly basis, the stochastic model predicts water temperatures within 0.75° C of actual values. Mean annual fork length of small and large Atlantic salmon parr have decreased significantly (0.02 cm/year) since 1970 (p<0.006). Mean fork length of small and large salmon parr are 5.5% and 6.5% smaller, respectively, in 1999 than in 1970. Mean annual fork length of Atlantic salmon fry increased marginally (0.002 cm/year) since 1970, although this trend is not significant (p<0.811).

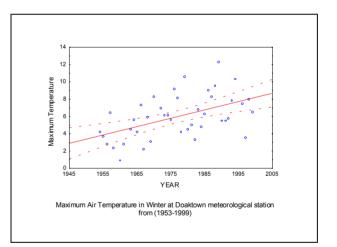
### APPLICATIONS:

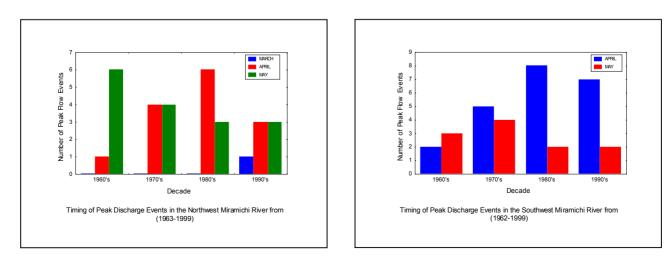
This study will allow us to better understand the potential negative effects of climate change on important resources and provide guidance for the development of mitigative measures, such as the protection of cold water streams.











Miramichi Atlantic Salmon Workshop, December 1, 2000

#### IMPACT OF CLIMATE CHANGE ON RIVER WATER TEMPERATURE AND GROWTH OF ATLANTIC SALMON (Salmo salar)



E. Swansburg<sup>1</sup>, N. El-Jabi<sup>1</sup>, G. Chaput<sup>2</sup>, and D. Caissie<sup>2</sup> <sup>1</sup>School of Engineering / École de génie, Université de Moncton, Moncton, N.B. <sup>2</sup>Fisheries and Oceans Canada / Pêches et Océans, Moncton, N.B.

Fisheries and Oceans Péches et Océans

#### ABSTRACT

Climate change in the Maritime Provinces is projected to result in a 2 to 6°C increase in air temperatures within the next 100 years. Higher air temperatures are expected to contribute to increased water temperatures, alterations in stream flow conditions, and utimately reductions in available fish habitat. Recent increases in water temperature, may be adversely affecting growth of juvenile Atlantic saturon and reducing sea survival. Mean annual air temperature at Doaktown has increased significantly. by 0.22° Culecade, from 1955-1999 (p-0.032). Significant increases in air temperature ever also observed in spring and summer months. Timing of spring peak discrete, in the Northwest Ministration chass difference Atlantic saturation of the store and the store at th May in the 1960s to April in the 1990's. In the 1990's peak discharge was observed in March. Mean annual fork length of small and large Atlantic salmon parr have decreased significantly (0.19 cm/decade) since 1970 (pc-0.06). Hower, the potential for growth of lyueniles in the Northwest and Southwest Miramichi R. has remained unchanged from 1970-1999, according to the growth potential model (GPI). In addition, there is a negative correlation between GPI and fork length of juveniles from 1970-1999 ((po.002)). In this system, allerations in air and water temperature are not directly contributing to changes in fish growth.

#### INTRODUCTION

Among the most important environmental conditions linked to productivity in Among the most important environmental conditions linked to productivity in aquatic ecosystems are water temperatures and streamflow. Climate change in the Maritime Provinces is expected to increase air temperature by 2 to 6°C, altering water temperature regimes and streamflow conditions (11, High water temperatures can adversely effect aquatic resources by limiting growth [2], reducing available fish habita [3], increasing susceptibility to infection and disease [4], and increasing fish mortality [5,6].

High water temperatures (= 30°C) and severe low flow conditions have been observed recently in the Miramich R., New Brunswick (7.8). Coincident with hese conditions, juvenile asiano a tage were smaller than expected. While high juvenile Atlantic salmon abundance has been observed in the Miramichi Rwr, this has not translated into high adult returns. In fact, returning adults have declined [9]. Recent high temperatures may be adversely affecting growth of juvenile Atlantic salmon and contributing to reduce de sea survival.

#### OBJECTIVES

1). Examine trends in hydrological, meteorological and biological data over tin

 $H_0$ : no change over time  $H_A$ :  $\uparrow$  in temperature,  $\downarrow$  in fork length

. Examine relationship between GPI and fish size from 1970-1999 in the Miramichi Drainage basin

- hage basin  $H_0$ : no change in fish size with ↑ GPI  $H_{A1}$ : ↑ fork length with ↑ GPI  $H_{A2}$ : ↓ fork length with ↑ GPI

#### **MATERIALS AND METHODS**

#### Data Collection

Air temperature and river discharge data were collected meteorological and 2 hydrometric stations operating in the Mir region from 1943-99 (Fig.1).

Juvenile Atlantic salmon fork length data was obtained from electrofishing surveys conducted on the Northwest and Southwest Miramichi Rivers (1970-1999).

#### Data Analysis

Growth potential was determined based on the model by Elliott and Hurley (1997)

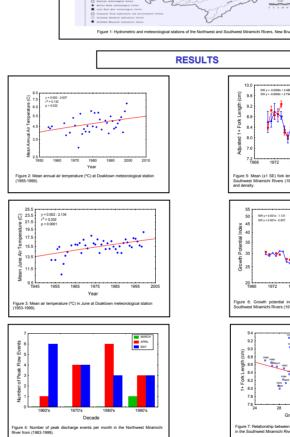


GPI was calculated daily and summed over the parr growing season (early May - July 15).


Trends were analysed by linear regression (STATISTICA). All data was log to transformed prior to analysis


#### ACKNOWLEDGEMENTS

We would like to thank the Climate Change Action Fund (Project A217) for providing the funding for this project We would also like to thank Environment Canada for providing some historical hydrological and meteorological data, Dave Moore (DFO) for compiling Altantic salmon electrofishing data, and Jim Conton (DFO) for preparing the Miramichi danage basin size map.



10.0 Northwest
 Southwest 8x + 2.455: 91 9.2 enath 8.8 1+ Fork 8.4 8.1 vdiusted 7.





DISCUSSION

Air temperature at Doaktown has increased significantly by 0.22° C/decade. Within the next 100 years, assuming this rate of increase is constant, air temperature will increase by 2.2° C, which is within the range (2.6° C) predicted for the Maritime region [1]. Such an increase it intemperature may adversely affect growth [2], reduce available fish habitat [3], increase susceptibility to infection and disease [4], and in crease fish mortality [5,6].

Peak discharge in the Northwest Miramichi River occurred earlier in the year with each subsequent decade. Earlier snow melt and runoff advances the onset of dry spring-summer conditions, hastening the occurrence of low flow conditions [10].

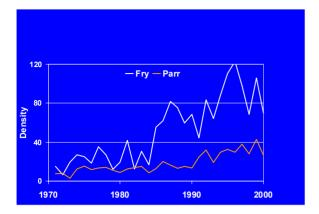
uvenile Atlantic salmon were significantly smaller in recent years than previously documented. Smaller fork length could affect the ability of salmon to compete freshwater habitats and survive a seaward migration [11].

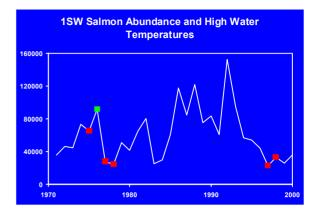
Growth potential has not changed significantly over the past 30 years, despite increasing temperatures. In fact, contrary to our hypothesis, increasing growth potential is significantly correlated to decreasing fork length. Elliott and Hurleys [2] growth potential index may not be well suited to predict fish growth in these populations, perhaps due to the laboratory basis for its derivation (ample food, no competition, predation). Alternatively, these fish may not be frequently experiencing temperatures that are outside their range of tolerance for growth.

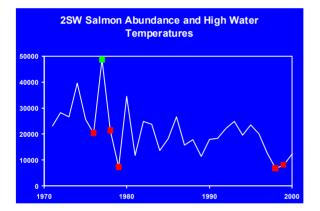
e environmental conditions are changing in the Miramichi River, these changes do not appear to contribute significantly to reductions in fish growth efore, the effect of climate change on the Atlantic salmon populations remains uncertain.

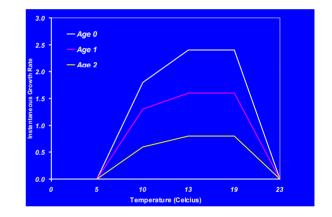
#### REFERENCES

nes. 1986 in Norman Jubio no 100 Januari Remova Rench Conta Conta Conta Conta 2 Ulti M ord M J Indep 100 Frankania District, 11 500 (3 Long) A A C Contain Rench Rench Conta (3 Long) A Conta Conta (3 Long) A Con

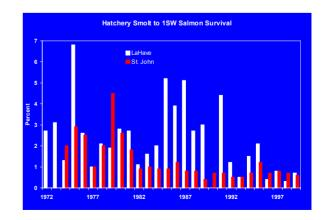




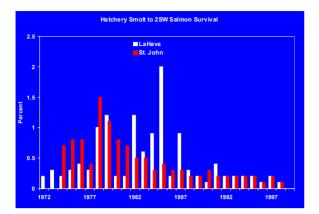


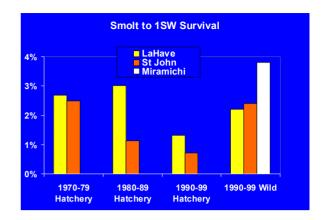


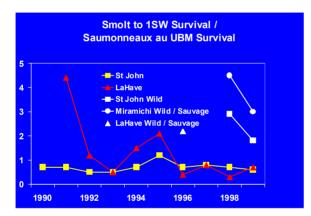


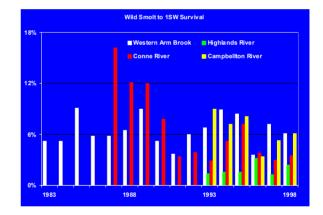


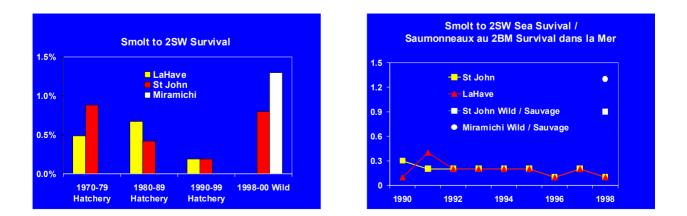
Miramichi Salmon Association Symposium, February 10, 2001











Miramichi Salmon Association Symposium, February 10, 2001

#### IMPACT OF CLIMATE CHANGE ON RIVER WATER TEMPERATURE AND GROWTH OF ATLANTIC SALMON (Salmo salar) / IMPACT DU CHANGEMENT CLIMATIQUE SUR LA TEMPÉRATURE DE L'EAU ET SUR LA CROISSANCE DU SAUMON ATLANTIC (Salmo salar)



E. Swansburg<sup>1</sup>, N. El-Jabi<sup>1</sup>, G. Chaput<sup>2</sup>, and D. Caissie<sup>2</sup>

<sup>1</sup>School of Engineering / École de génie, Université de Moncton, Moncton, N.B. <sup>2</sup>Fisheries and Oceans Canada / Pêches et Océans, Moncton, N.B.

Fisheries and Oceans Canada Pêches et Océana Canada

CLIMATE CHANGE IN THE MARITIME PROVINCES / CHANGEMENT CLIMATIQUE DANS LES PROVINCES MARITIMES

- air temperature ↑ of 2 6° C within next 100 years
- higher air temperature
- increased water temperature
- alterations in stream flow conditions
- reductions in available fish habitat
- implications
- reduce growth of juvenile Atlantic salmon
- reduce at-sea survival



• 1 de 2 - 6° C de la température de l'air dans les 100 prochaines années

- température de l'air plus élevée
- augmentations de la température de l'eau
- changement dans l'écoulement de surface
- réduction de l'habitat disponible du poisson
- implications
- réduction de la croissance des saumons juvéniles
- réduction de la suivie en mer

DATA COLLECTION / COLLECTE DE DONNÉES

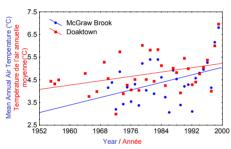
- meteorological and hydrological data collected (1943-1999)
- · biological data collected from electrofishing surveys in the NW and SW Miramichi R. (1970-1999)

Annual

/lean

- données météorologiques et hydrologiques (1943-1999)
- · données biologiques de pêche électrique des rivières NW et SW Miramichi (1970 - 1999)

MEAN ANNUAL AIR AND WATER TEMPERATURE AT DOAKTOWN AND MCGRAW BROOK (1955-1999) / TEMPÉRATURE ANNUELLE MOYENNE DE L'AIR ET DE L'EAU À DOAKTOWN ET MCGRAW BROOK (1955-1999)

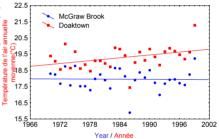


Mean annual air temperature at Doaktown and McGraw Brook increased  $\odot$  significantly from 1952-1999 (p<0.028), by 0.24° C/decade and 0.42° C/decade respectively. Air temperature during spring and summer also princeased significantly (p<0.008),

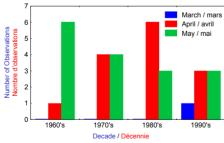
Annually, water temperature did not change significantly in either the Northwest or SW Miramichi R., despite air temperature increases. However, water temperature did significantly increase during summer months in the SW Miramichi R. (p<0.037).

Water Une augmentation significative de la température moyenne de l'air à Doaktown et McGraw Brook a été observée de 1952-1999 (p<0.028), de 0.24° Cidécennie et de 0.42° Cidécenne, respectivement. Une augmentation significative a aussi été observée au niveau de la température de l'air au printempa et en été (p<0.008). pérature Annual

une base annuelle la température de l'eau ne démontra pas de Je. Con uno vasce antituere la temperature de l'eau rie definitifa pas de changements significatives pour les rivières Northwest ou SW Miramichi, même que la température de l'air démontra une augmentation. Par contre, la température de l'eau démontra une augmentation durant la période estivale pour la rivière SW Miramichi (p<0.037).



MONTHLY DISTRIBUTION OF PEAK DISCHARGE EVENTS IN THE NW MIRAMICHI R. MEAN ANNUAL FORK LENGTH (cm) OF 1+ PARR (1970-1999) / LONGUEUR ANNUELLE (1961-1999) / DISTRIBUTION MENSUELLE DES DÉBITS DE POINTE DE LA RIVIÈRE MOYENNE (cm) DES JUVÉNILES 1+ (1970-1999) NW MIRAMICHI (1961-1999)

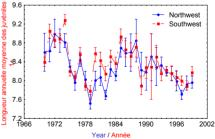


Timing of spring peak discharge, in the NW Miramichi R., shifted from May in the 1960's to April in the 1980's, with a single peak discharge event in March in the 1990's. Timing of peak discharge changed significantly in both the NW and SW Miramichi, occurring 6 and 5 days earlier, respectively, with each subsequent decade (p-00.026). 1+ Parr Length both the NW and SW Miramichi R., mean annual fork length of small

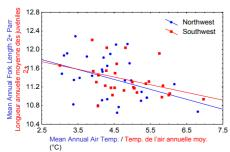
(1+) and large (2+) Atlantic salmon parr decreased significantly (0.20 cm/decade) since 1970 (p<0.029). Fork

Le temps d'occurrence des crues printanières de la rivière NW Miramichi ont été observé en mai durant les années 60, en avril durant les années 80 et une crue printanière a été observé en mars durant les années 90. Le temps d'occurrence des crues printanières est plus tôt de façon significatifs sur les rivières NW et SW Miramichi de 5 à 6 jours par décennie (p<0.026).

Sur les rivière NW et SW Miramichi, la longueur moyenne annuelle des saumons de l'Atlantique juvéniles alevin (1+) et juvéniles (2+) ont subi une diminution significative (0.20 cm/décennie) depuis 1970 (p<0.029).



AIR AND WATER TEMPERATURE VS. FORK LENGTH OF JUVENILE ATLANTIC SALMON / TEMPÉRATURE DE L'AIR ET DE L'EAU EN FONCTION DE LA LONGUEUR DES SAUMONS ATLANTIQUES JUVÉNILES

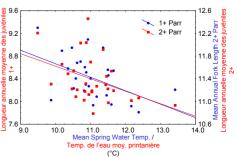


In both the NW and SW Miramichi R., fork length of 2+ part decreased significantly (0.17 - 0.21 cm<sup>2</sup>C) with increased annual air temperature (p=0.041). Fork length in the NW Miramichi was not correlated to water temperature. In the SW Miramichi R. fork length decreased significantly with increased water temperature both annually and seasonally (spring Parr + nd fry growth season) (p<0.037)

Within the next 100 years we should expect to see declines in the fork set and that its same in the Miramichi R. Fork length of 2+ par may decline by  $0.42 \pm 0.65$ ) cm in the SW Miramichi R. and  $0.34 \pm 0.15$ ) -  $1.02 \pm 0.46$ ) cm in the SW Miramichi R.

Pour chaque rivière, NW et SW Miramichi, une diminution significative de la longueur des juvenies 2+ a été observée (0.17 - 0.21 cm°C) avec une gugmentation de la température de la rian nuelle (Pc.041). La longueur des juvenies de la mivière NW Miramichi in était pas reliée avec la température de lea. Pour la rivière SW Miramichi, la longueur des auvenies démontra une diminution avec une augmentation de la température de l'eau sur une base annuelle es assonniere (printemps et Annual on de croissance des alevins 0+) (p<0.037)

Dans les prochaines 100 années, on devrait observer une diminution dans La longueur los processes y los animetis, on derviait observer une diminution dans la longueur des juvéniles de saurons Atlantiques dans la nvière Miramichi. La longueur des juvéniles 2+ subira une diminution de 0.42 (± 0.18) - 1.26 (± 0.55) cm dans la rivière SW Miramichi, et de 0.34 (± 0.15) - 1.02 (± 0.46) cm dans la rivière SW Miramichi.



### Long-term hydrological conditions in the Miramichi River and potential implication of climate change to aquatic resources

by

D. Caissie<sup>1</sup>, E. Swansburg<sup>2</sup>, G. Chaput<sup>1</sup>, D. Moore<sup>1</sup>, N. El-Jabi<sup>2</sup>

1. Fisheries and Oceans; 2. Université de Moncton

# Introduction

#### - Higher air temperature:

- increased water temperature;
- alterations in streamflow regime;
- changes in available fish habitat.

#### - Potential biological implications:

- reduced growth of juvenile Atlantic salmon;
- reduced at-sea survival.

# Materials and methods

- Meteorological and hydrological data in the Miramichi River, 1943-99;
- · River water temperatures, 1992-99;
- Biological data collected from electrofishing surveys in the Miramichi R., 1970-99.

# **Study Sites**

### Hydrological Data (discharge):

- Southwest Miramichi River (Blackville);
- Northwest Miramichi River (Trout Brook);
- Air temperature Data:
   Doaktown station;
  - McGraw Brook station;
- Water Temperature Data:
  - SW Miramichi at Doaktown;
  - Little Southwest Miramichi R.;
- Biological Data (electrofishing):
  - SW Miramichi R., (>13 sites);
  - Northwest Miramichi R., (> 22 sites).

# Annual/seasonal trends

- Annual, seasonal & growth season:
  - Winter (Jan-Mar), Spring (Apr-Jun);
  - Summer (Jul-Sep), Autumn (Oct-Dec);
  - Fish growth season.
- Fish growth season:
  - Starting with the 3-day moving avg. reaching 6°C for water temperature;
  - Ending on July 15 for parr & Aug 31 for Fry.

# Extending water temperature time series (1970-99)

- · Stochastic water temperature model:
  - With data from Little Southwest Miramichi R. (1992-99) and SW Miramichi R. (1999-00), calibrate a stochastic water temperature model.
- Simulate water temperatures (1970-99):
   Simulation of water temperatures for both
  - Northwest and Southwest Miramichi R.;

# Stochastic water temperature model calibration (1992-99), simulation (1970-99)

Water temperature (Tw) :

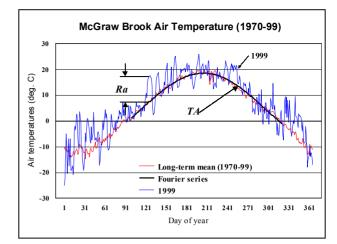
Tw(t) = TA(t) + Rw(t)

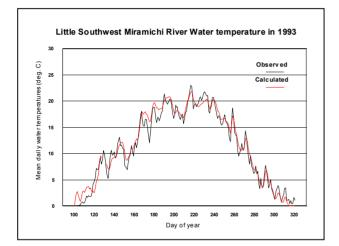
Annual component, Fourier series (TA):

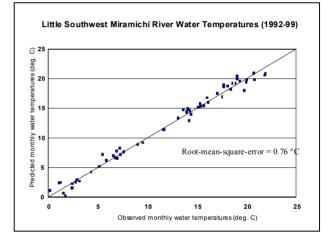
$$TA(t) = \frac{A_o}{2} + \sum_{n=1}^{\infty} (A_n [\cos((t-j-1)\frac{2n\pi}{N})] + B_n [\sin((t-j-1)\frac{2n\pi}{N})])$$

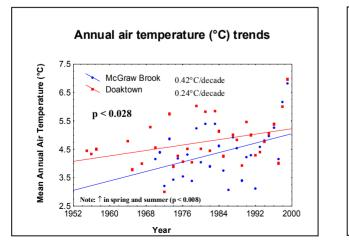
Short-term residuals, i.e. departure from annual (*Rw*):

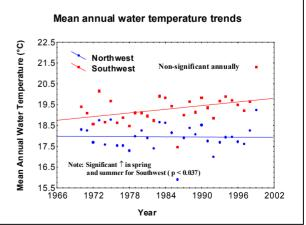
 $Rw(t) = A_1 Rw(t - 1) + A_2 Rw(t - 2) + K Ra(t)$ 



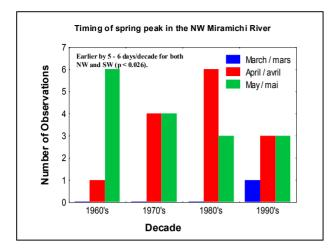




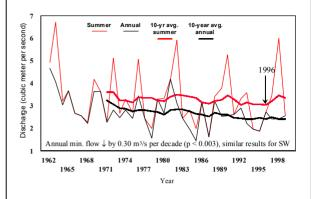




Fisheries Oceanography Committee, March 27-30, 2001



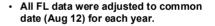
Northwest Miramichi River Low Flows (Annual and summer)

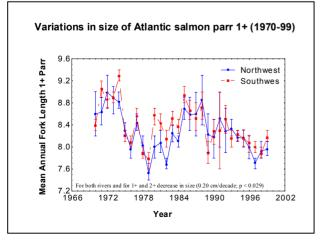


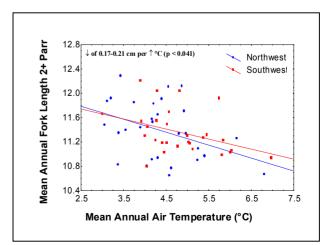
Summer low flow		
•	• • •	rears of summer ramichi River (Q <
Period	# Years	Duration in days
1960-69	5	126
1970-79	2	27
1980-89	2	34
1990-99	6	148



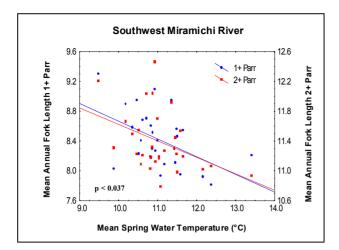
- Fork length (FL) was used to represent fish condition:
- · FL was corrected for sampling date;
- FL was corrected for density of age class;

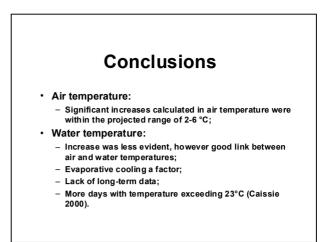






Fisheries Oceanography Committee, March 27-30, 2001





# **Conclusions (cont)**

- · River discharge:
  - Changes in the timing of the spring flood peaks (5-6 day earlier per decade);
  - Increase in the severity of low flow conditions annually and highest duration (days) of summer low flow in 90s.
- Fish condition:
  - Decrease in size of salmon 1+ and 2+ parr.
  - Significant relation with size of fish and water temperature (annual + spring).

# Other research / Acknowledgement

- · Interannual fish growth study:
  - Calculated growth potential within the summer season using Elliot's Model;
  - Bi-weekly sampling of fish to estimate actual growth during the summer season.

#### · Acknowledgement:

- Climate Change Action Fund;

### Impact of climate change on river water temperatures and juvenile salmon growth

#### E. Swansburg<sup>2</sup>

N. El-Jabi<sup>2</sup> G. Chaput<sup>1</sup> D. Caissie<sup>1</sup> D. Moore<sup>1</sup>

1. Fisheries and Oceans; 2. Université de Moncton

### Impact of climate change on river water temperatures and juvenile salmon growth

 Water temperature and streamflow are important environmental determinants of distribution and productivity of Atlantic salmon in freshwater

affect growth, behaviour, and survival


- Temperature tolerance of 0 28  $^{\circ}\,\mathrm{C}$ 
  - Begin feeding at 6 7  $^{\rm o}$  C
  - Optimal growth at 16 19 ° C
  - Seek refuge from thermal stress at 22 24  $^{\circ}$  C
- Juvenile salmon in the Miramichi are already experiencing water temperatures approaching lethal limit (30 °C)

### Impact of climate change on river water temperatures and juvenile salmon growth

- Climate change projections: air temperature ↑ of 2 - 6° C within next 100 years (Atlantic):
- Higher air temperature:
  - increased water temperature;
  - alterations in streamflow regime;
  - changes in available fish habitat.
- Potential biological implications:
  - reduced growth of juvenile Atlantic salmon;
  - ▶ reduced at-sea survival.

- Impact of climate change on river water temperatures and juvenile salmon growth
- Large annual variation in mean size at age of all age groups of
- juveniles

  Small mean sizes
  have been
- prevalent through the 1990s
- Juvenile salmon abundance has increased but adult returns have declined

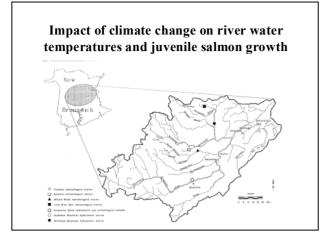


### Impact of climate change on river water temperatures and juvenile salmon growth

- Objectives of the study:
  - simulate water temperatures between 1970 to 1999 using a stochastic model based on air temperature (Caissie et al. 1998)
  - describe variations in air and water temperatures, discharge, and size-at-age of juvenile salmon for the period 1970-1999
  - examine the association between environmental variables (temperature, hydrology) and size-at-age of juvenile salmon
  - examine the utility of a juvenile growth model to predict the effects of water temperature on size-at-age of juveniles

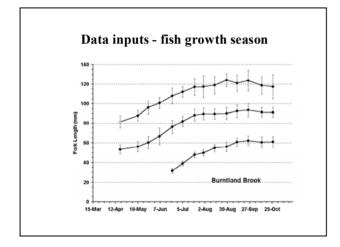
# **Study Sites**

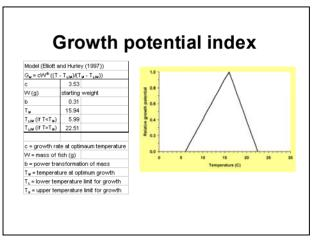
- Hydrological Data (discharge):
  - Southwest Miramichi River (Blackville);
     Northwest Miramichi River (Trout Brook);
- Air temperature Data:
  - Doaktown station;
  - McGraw Brook station;
- Water Temperature Data:
  - SW Miramichi at Doaktown;
  - Little Southwest Miramichi R.;
- Biological Data (electrofishing):
  - SW Miramichi R., (>13 sites);
  - Northwest Miramichi R., (> 22 sites).



# Annual/seasonal trends

- Annual, seasonal & growth season:
  - Winter (Jan-Mar), Spring (Apr-Jun);
  - Summer (Jul-Sep), Autumn (Oct-Dec);
  - Fish growth season.
- Fish growth season:
  - Starting with the 3-day moving avg. reaching 6°C for water temperature;
  - Ending on July 15 for parr & Aug 31 for Fry





# Extending water temperature time series (1970-99) • Stochastic water temperature model: • With data from Little Southwest Miramichi R. (1992-99) and SW Miramichi R. (1999-00), calibrate a stochastic water temperature model. • Simulate water temperatures (1970-99): – Simulation of water temperatures for both

### Northwest and Southwest Miramichi R.;

# Stochastic water temperature model calibration (1992-99), simulation (1970-99)

Water temperature (Tw):

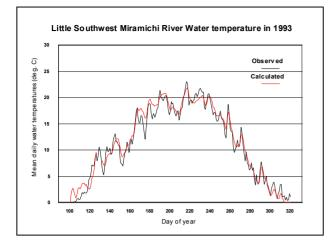
Tw(t) = TA(t) + Rw(t)

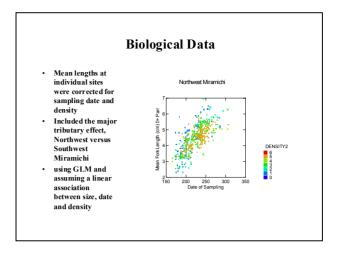
Annual component, Fourier series (TA):

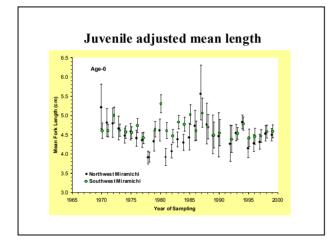
$$TA(t) = \frac{\overline{A^{\sigma}}}{2} + \sum_{N=1}^{\infty} (A^{n} [\cos((t-j-1)\frac{2n\pi}{N})] + B^{n} [\sin((t-j-1)\frac{2n\pi}{N})])$$

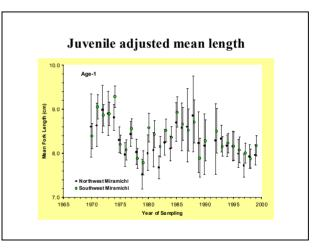
Short-term residuals, i.e. departure from annual (*Rw*):

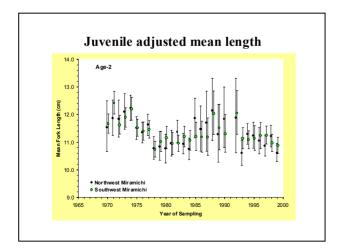
$$Rw(t) = A_1 Rw(t - 1) + A_2 Rw(t - 2) + K Ra(t)$$

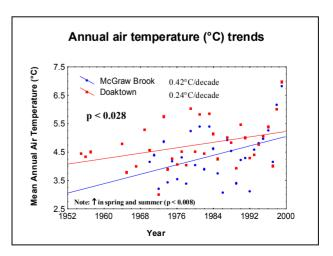




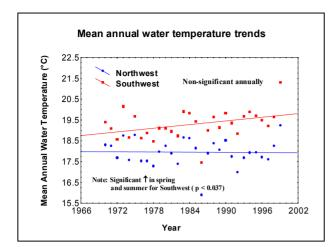


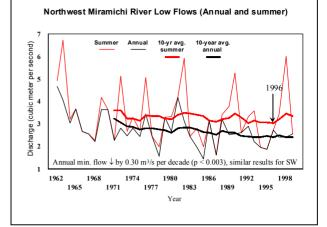




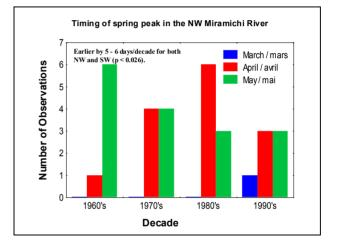


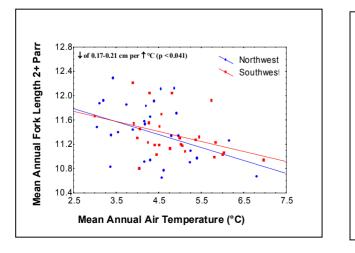
North Atlantic Working Group of the International Council for the Exploration of the Sea, April 2-12, 2001

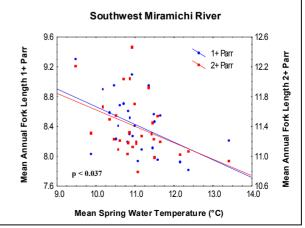




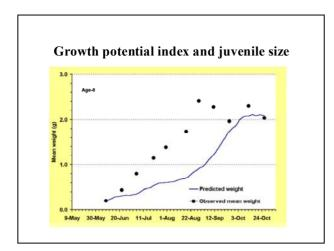
<ul> <li>Duration (days) and years of summer low flow in the SW Miramichi River (Q &lt; 20 m<sup>3</sup>/s):</li> </ul>			
1960-69	5	126	
1970-79	2	27	
1980-89	2	34	
	6	148	

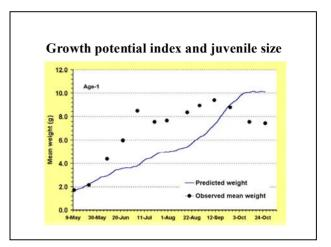


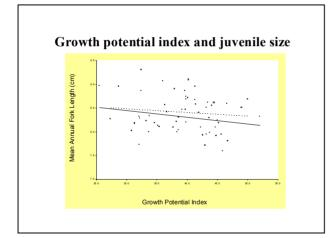


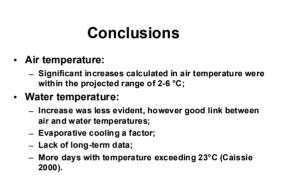


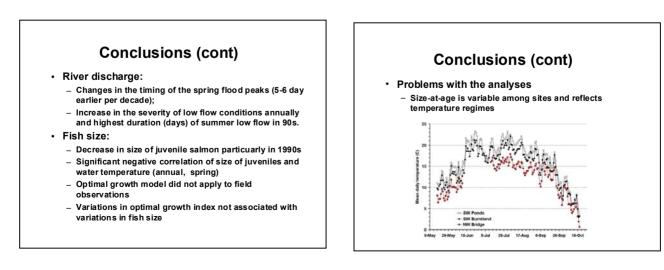
North Atlantic Working Group of the International Council for the Exploration of the Sea, April 2-12, 2001

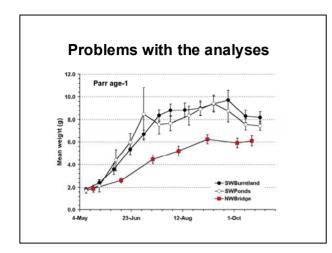


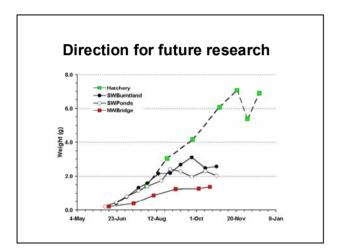












# Problems with the analyses

- Size-at-age is variable among sites and reflects temperature regimes
  - Difficult to relate size-at-age in a large system with variable growth conditions to general indices of environmental conditions
- Temperature and discharge may ultimately explain only a small part of the growth potential in the wild
  - Food availability is likely more important but difficult to measure (as an index)