Alberta Superintendent of Insurance Annual Report

Business of 2003





The Honourable Shirley McClellan Minister of Finance 224 Legislature Building Edmonton, Alberta

Dear Honourable McClellan:

I am pleased to send you the 91st Annual Report of the Superintendent of Insurance, which shows the insurance business transacted in Alberta for the year ended December 31, 2003. The Annual Report includes:

- (c) a summary of insurance companies licensed under the Insurance Act,
- (c) summaries of premiums written and claims incurred; and
- (c) detailed financial statements of provincial companies.

Yours truly,

[Original Signed]

Dennis Gartner
Superintendent of Insurance

Alberta Insurance Statistics Business of 2003

		(\$000)
Total Premiums Written Life and General	\$	7,314,230
Total Claims and Disbursements - Life, Annuities & General	\$	4,924,018
Total Amount of Life Insurance in Force	\$2	63,417,550
Insurers Licensed in Alberta		
Life Insurers		69
Fraternal Benefit Societies		17
Reciprocal Insurance Exchanges		17
Alberta Incorporated Insurers		8
Property and Casualty Insurers		186
TOTAL INSURERS LICENSED IN ALBERTA		297

CONTENTS

	Page
Letter of Transmittal to Minister from Superintendent of Insurance	i ii
Summary of Licences Issued Under the Insurance Act	2
Statistical Review of Insurance Business in Alberta Comparative Analysis of Life Insurance in Force for Individual and Group Total Direct Premiums Written and Disbursements - Life Insurance (Graph) Total Direct Premiums Written and Disbursements - Other Than Life (Graph) Comparative Summary by Year of Total Direct Premiums Written and Claims Incurred - Life and Other Than Life Insurance	4 5 6
List of Insurance Companies Licensed in Alberta	8
Annual Statement of Provincial Companies Alberta Motor Association Insurance Company First Canadian Insurance Corporation Innovative Insurance Corporation Mennonite Mutual Insurance Co. (Alberta) Ltd Millennium Insurance Corporation Peace Hills General Insurance Company Trans Global Insurance Company Trans Global Life Insurance Company	30 35 39 44 49 54 59 64
Abstract of Returns Life Insurance - Direct Premiums Written Life Insurance - Direct Claims Including Dividends Life Insurance - Exhibit of Certificates Fraternal Societies - Direct Premium and Direct Claims Incurred Fraternal Societies - Exhibit of Certificates Automobile and Property Insurance Accident and Sickness Insurance Liability and Fidelity Insurance Surety and Boiler & Machinery Insurance Aircraft and Marine Insurance Hail and Title Insurance Mortgage and Credit Insurance Legal Expense Insurance	68 70 76 83 84 85 89 92 95 97 98 99

Insurers Licensed in 2003

(a) There were 297 insurance companies and exchanges licensed at December 31, 2003.

Provincial Companies	8
Extra-Provincial Companies	29
Canadian Authorized Companies	226
Fraternal Societies	17
Reciprocal Exchanges	17
TOTAL	297

(b) The following five insurance companies became licensed in Alberta during 2003.

ACA Assurance
Alberta Roofing Contractors Reciprocal Insurance Exchange
Western Reciprocal Group
XL Insurance Company Limited
PBC Health Benefits Society

(c) The following insurance company withdrew from Alberta during 2003.

Maritime Insurance Company Limited New Hempshire Insurance Company RGA Life Reinsurance Company of Canada

(d) The following eight insurance companies changed their name during 2003.

Former Name

Current Name

Gerling Global Life Insurance Company XL Winterthur International Insurance	to	Revios Reinsurance Canada Ltd.
Company Limited	to	XL Insurance Company Limited
Gerling Canada Insurance Company	to	GCAN Insurance Company
Combined Specialty Insurance Company	to	Virginia Surety Company, Inc.
Associates Financial Life Insurance		
Company	to	American Health and Life Insurance Company
Industrial Alliance Life Insurance Company	to	Industrial Alliance Insurance and Financial
		Services Inc.
CGU Insurance Company of Canada		Aviva Insurance Company of Canada
London Guarantee Insurance Company	to	St. Paul Guarantee Insurance Company

(e) The following two insurance companies merged during 2003

ING Western Union Insurance Company amalgamated with ING Insurance Company of Canada, the continuing company name is ING Insurance Company of Canada

Clarica Life Insurance Company amalgamated with Sun Life Assurance Company of Canada, the continuing company name is Sun Life Assurance Company of Canada

Summary of Business

For the year 2003, the total insurance premiums paid to insurers was seven billion three hundred fourteen million dollars (\$7,314,000,000) compared to the 2002 figure of six billion five hundred thirty two million dollars (\$6,532,000,000),

Insurance Councils

In 2003, the Alberta Insurance Council issued 28,159 Certificates. These included 25,883 Certificates of Authority to insurance agents and adjusters and 2,276 Corporate Certificates of Authority. A total of 992 complaint files were opened and a total of 57 disciplinary actions were taken. Decisions of the Insurance Councils were appealable to the Insurance Councils Appeal Board. A total of four appeals were heard. Of these appeals, one appeal was dismissed, two were altered and one appeal is pending.

Comparative Analysis of Life Insurance in Force (Excluding Fraternal Societies)

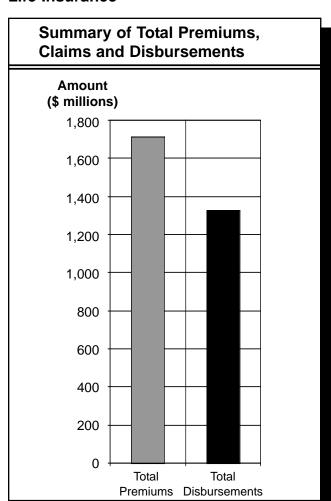
Alberta Business Only

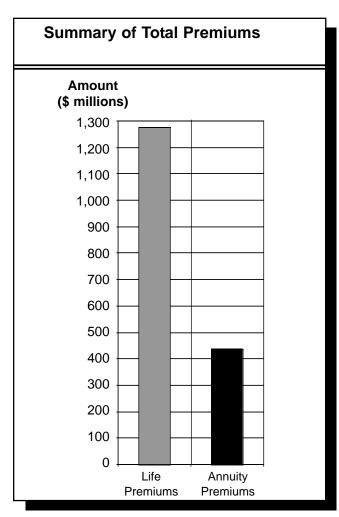
	INDIVIDUAL			GROUP	
Amount of Insurance in Force (\$'000)	Amount of Premiums Collected (\$'000)	Average Annual Premium per \$1,000 Insurance in Force	Amount of Insurance in Force (\$'000)	Amount of Premiums Collected (\$'000)	Average Annual Premium per \$1,000 Insurance in Force
63,758,064	544,792	8.54	65,295,645	196,447	3.01
68,711,319 71,150,849	562,162 584,329	8.18 8.21	74,421,532 78,228,155	232,587 241,191	3.13 3.08
77,909,195 78,328,861	620,666 658,660	7.96 8.41	88,576,298 96,446,936	247,297 262,499	2.79 2.72
85,957,829 91,415,684	669,570 744,328	7.78 8.14	101,507,573 105,037,120	282,136 307,493	2.77 2.93
102,392,955 111,254,818	861,487 815.509	7.74 7.29	107,762,562 120.036.083	324,131 338.793	3.01 2.82
120,518,400	886,652	7.36	128,762,453	356,290	2.77 2.91
	Insurance in Force (\$'000) 63,758,064 68,711,319 71,150,849 77,909,195 78,328,861 85,957,829 91,415,684 102,392,955 111,254,818	Amount of Insurance in Force (\$'000) 63,758,064 68,711,319 71,150,849 77,909,195 78,328,861 85,957,829 91,415,684 102,392,955 111,254,818 120,518,400 Amount of Premiums Collected (\$'000) 63,758,064 544,792 620,666 78,328,660 658,660 85,957,829 669,570 744,328 102,392,955 861,487 111,254,818 815,509 120,518,400 886,652	Amount of Insurance in Force (\$'000) 63,758,064 68,711,319 71,150,849 77,909,195 78,328,861 85,957,829 91,415,684 102,392,955 120,518,400 Amount of Premiums Collected (\$'000) Average Annual Premium per \$1,000 Insurance in Force \$1,000 Insurance in Force \$2,000 Insurance in Force \$4,792 \$2,100 Insurance in Force \$4,792 \$2,100 Insurance in Force \$4,792 \$3,18 \$4,329 \$3,18 \$4,329 \$4,329 \$4,329 \$4,328 \$4,41 \$4,328 \$4,41 \$4,328 \$4,428 \$4,4328 \$4,44,4328 \$4,44,4328 \$4,44,4328 \$4,44,44,44,44,44,44,44,44,44,44,44,44,4	Amount of Insurance in Force (\$'000) 63,758,064 68,711,319 562,162 71,150,849 584,329 78,328,861 85,957,829 669,570 91,415,684 744,328 711,254,818 815,509 7.29 120,036,083 120,518,400 Awerage Annual Premium per \$1,000 Insurance in Force (\$'000) Amount of Insurance in Force (\$'000) 8.54 65,295,645 64,700 8.54 65,295,645 74,421,532 74,421,532 78,228,155 77,909,195 620,666 7.96 88,576,298 78,328,861 96,446,936 85,957,829 669,570 7.78 101,507,573 91,415,684 744,328 8.14 105,037,120 107,762,562 111,254,818 815,509 7.29 120,036,083 128,762,453	Amount of Insurance in Force (\$'000)Amount of Premiums Collected (\$'000)Amount of Premium per \$1,000 Insurance in Force (\$'000)Amount of Insurance in Force (\$'000)Amount of Premiums Collected (\$'000)63,758,064544,7928.5465,295,645196,44768,711,319562,1628.1874,421,532232,58771,150,849584,3298.2178,228,155241,19177,909,195620,6667.9688,576,298247,29778,328,861658,6608.4196,446,936262,49985,957,829669,5707.78101,507,573282,13691,415,684744,3288.14105,037,120307,493102,392,955861,4877.74107,762,562324,131111,254,818815,5097.29120,036,083338,793120,518,400886,6527.36128,762,453356,290

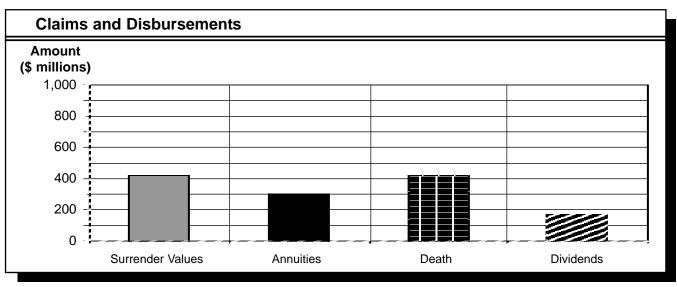
^{*} Adjusted

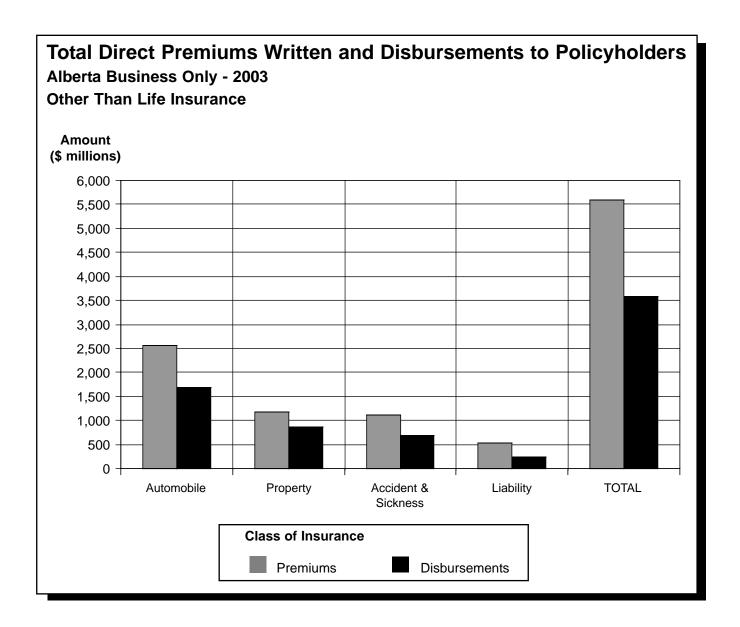
Note: The Figures above do not include annuities

Total Direct Premiums Written and Disbursements to Policyholders Alberta Business Only - 2003 Life Insurance









Comparative Summary of Total Direct Premiums Written and Claims Including Dividends - Alberta Business Only

LIFE INSURANCE *				OTHER THAN LIFE **			
Year	Premiums (\$'000)	Claims Including Adjustment Expenses (\$'000)	Direct Claims Ratio	Premiums (\$'000)	Claims Including Adjustment Expenses (\$'000)	Direct Claims Ratio	
1993	1,367,751	1,378,539	100.8%	2,444,084	1,729,916	70.8%	
1994	1,398,038	1,446,530	103.5%	2,610,058	1,741,695	66.7%	
1995	1,512,583	1,467,024	97.0%	2,826,302	2,067,387	73.1%	
1996	1,339,046	1,590,962	118.8%	2,973,141	2,287,207	76.9%	
1997	1,316,979	1,771,505	134.5%	3,205,883	2,286,120	71.3%	
1998	1,253,102	1,499,870	119.7%	3,416.354	2,331,806	68.3%	
1999	1,463,619	1,533,394	105%	3,465,031	2,425,096	69.9%	
2000	1,466,588	1,542,841	105%	3,710,295	2,771,847	74.7%	
2001	1,630,364	1,421,819	87.2%	4,152,045	3,229,969	77.8%	
2002	1,644,212	1,322,671	80.4%	4,887,821	3,217,944	65.8%	
2003	1,715,900	1,328,738	77.4%	5,598,330	3,595,280	64.2%	

^{*} Includes ordinary and group insurance and ordinary and group annuities

Comparative Summary of Total Direct Premiums Written and Claims by Class of Insurance - Other than Life

	Premiums	Claims Including Adjustment Expenses	Claims Ratio				
Class	2003(\$'000)	2003 (\$'000)	2003	2002	2001	2000	1999
Accident & Sickness	1,112,101	695,919	62.6%	61.9%	78.4%	69.9%	74.3%
Aircraft	32,323	7,024	21.7%	50.4%	27.5%	84%	90.5%
Automobile	2,569,182	1,705,090	66.4%	75.9%	86.7%	82.4%	75%
Boiler & Machinery	49,218	49,329	100.2%	27.3%	27.3%	55%	63.5%
Credit	2,589	15	.6%	30.7%	118.2%	60.6%	12.3%
Fidelity	9,722	3,105	31.9%	63.1%	38.7%	113.9%	44.4%
Hail	9,742	6,239	64.0%	69.0%	60.7%	151.5%	71.4%
Legal Expense	289	124	47.9%	25.4%	100.0%	223.1%	57.1%
Liability	532,639	238,797	44.8%	70.5%	61.2%	96%	77.8%
Marine	7,990	7,677	96.1%	33.6%	79.6%	169%	100.3%
Mortgage	48,432	1,555	3.2%	5.1%	17.6%	11.9%	5.7%
Property	1,187,016	871,438	73.4%	52.4%	65.6%	56.9%	52.9%
Surety	26,027	6,459	24.8%	3.4%	17.1%	10.6%	40.4%
Title	11,060	2,509	22.7%	12.2%	15%	6.3%	6.4%

^{**} Includes marine insurance

Name and Address

Classes of Insurance

ACA Assurance 3050 Boul. St. Jean Trois-Rivieres, QC G9A-5E1 Life, Accident and Sickness - To the extent authorized by its Articles of Incorporation, Constitution and by-laws

ACE INA Insurance 2 First Canadian Place, The Exchange Tower 130 King Street West, 12th Floor Toronto, ON M5X 1A8 Accident and Sickness, Aircraft, Automobile, Boiler and Machinery, Fidelity, General Liability, Hail, Marine, Property, Surety

ACE INA Life Insurance 130 King Street West 12th Floor Toronto, ON M5X-1A6 Accident and Sickness, Life, Loss of Employment

Actra Fraternal Benefit Society 1000 Yonge Street Toronto, ON M4W 2K2 Life, Accident and Sickness - To the extent authorized by its Articles of Incorporation, Constitution and by-laws

Aetna Life Insurance Company 1145 Nicholson Rd. Unit 2 New Market, ON L3Y-9C3 Accident and Sickness, Life

Affiliated F.M. Insurance Company Suite 500 165 Commerce Valley Drive West Thornhill, ON L3T-7V8

Boiler & Machinery, Fidelity, General Liability, Property, Surety

AIG Assurance Canada 60 Yonge Street Toronto, ON M5E 1H5 Life, Accident and Sickness

AIG Life Insurance Company of Canada 60 Yonge Street

Toronto, ON M5E-1H5

Accident and Sickness, Life

Alberta Local Authorities' Reciprocal Insurance Exchange 2510 Sparrow Drive Nisku, AB T9E-8N5 Discontinuing - To allow its existing contracts to run to maturity, to collect premiums and pay claims but not to undertake or renew contracts of insurance in the Province of Alberta

Alberta Motor Association Insurance Company 10310 G.A. MacDonald Avenue Edmonton, AB T6J 6R7 Accident and Sickness, Automobile, Boiler and Machinery General Liability, Property

Alberta Municipal Insurance Exchange 10507 Saskatchewan Drive Edmonton, AB T6E-4S1 Property, Liability

Alberta Real Estate Insurance Exchange 330, 2424 4th Street SW Calgary, AB T2S 2T4 Liability

Name and Address Classes of Insurance

Alberta Roofing Contractors Reciprocal Insurance Exchange 2380 Pegasus Road NE

Liability

Alberta School Boards Insurance Exchange

535 Dickens Lopp

Calgary, AB T2E-8G8

Edmonton, AB T6M-2S1

Liability, Fidelity, Property

Allianz Insurance Company of Canada

10 York Mills Road Suite 700 Toronto. ON M2P-2G5

Accident and Sickness, Automobile, Boiler and Machinery, Credit, Employers' Liability, Fidelity, General Liability, Legal Expense, Marine,

Property, Surety, Aircraft, Guarantee

Allianz Life Insurance Company of North America

Suite 700, 2003 Sheppard Avenue East

Willowdale, ON M2J 5B4

Accident and Sickness, Life

Allstate Insurance Company 10 Allstate Parkway

Markham, ON L3R 5P8

Aircraft, Automobile, Boiler and Machinery, Fidelity, General Liability,

Hail, Property, Surety

Allstate Insurance Company of Canada

27 Allstate Parkway Suite 100 Markham, ON L3R 5P8 Automobile, Boiler & Machinery, Fidelity, General Liability, Legal

Expense, Property, Surety

American Bankers Insurance Company of Florida 5160 Yonge Street Northeast Tower, Suite 500

North York, ON M2N-7C7

Accident and Sickness, Automobile, Credit, Fidelity, General Liability,

Property

American Bankers Life Assurance Company

of Florida

5160 Yonge Street Northeast Tower, Suite 500

North York, ON M2N-7C7

Accident and Sickness, Life

American Health and Life Insurance Company

201 Queens Avenue London, ON N6A-1J1

Life

American Home Assurance Company 145 Wellington Street West, 14th Floor

Toronto, ON M5J 1H8

Accident and Sickness, Aircraft, Automobile, Boiler and Machinery,

Credit, Fidelity, General Liability, Marine, Property, Surety

American Income Life Insurance Company

c/o McLean & Kerr

Suite 2800, 130 Adelaide Street West

Toronto, ON M5H 3P5

Accident and Sickness, Life

American Re-Insurance Company

Munich Re Centre 390 Bay St 22nd Floor

Toronto, ON M5H-2Y2

Accident and Sickness, Aircraft, Automobile, Boiler and Machinery,

Credit, Fidelity, Hail, Property, Liability, Marine, Surety

American Road Insurance Company Unit 2, 1145 Nicholson Road Newmarket, ON L3Y-9C3 Automobile, Boiler and Machinery, Credit, Property, Surety

Name and Address

Classes of Insurance

AMEX Assurance Company 36 King Street East, Suite 500 Toronto, ON M5C-1E5 Accident and Sickness

Anglo Canada General Insurance Company Fourth Floor, 217 York Street London, ON N6A 5P9 Discontinuing - To allow its existing contracts to run to maturity, to collect premiums and pay claims but not to undertake or renew contracts of insurance in the Province of Alberta

Ascentus Insurance Ltd. 10 Wellington Street East Toronto, ON M5E-1L5 Accident and Sickness, Automobile, Liability, Property, Surety, Legal Expense

Asset Protection Insurance Exchange 1221, 8th Street East Saskatoon, SK S7H-0S5 Boiler and Machinery, Property

Assumption Mutual Life Insurance Company 770 Main Street P.O. Box 160 Moncton, NB E1C-8L1 Accident and Sickness, Life

Avemco Insurance Company Suite 401, 133 Richmond Street West Toronto, ON M5H 2L3 Accident and Sickness, Aircraft, Marine

Aviation & General Insurance Company Limited 36 King Street East Suite 500 Toronto, ON M5C-1E5

Aircraft, General Liability

Aviva Insurance Company of Canada 2206 Eglinton Avenue East Scarborough, ON M1L-4S8 Accident and Sickness, Aircraft, Automobile, Boiler and Machinery, Fidelity, General Liability, Hail, Marine, Property, Surety, Legal Expense, Credit, Liability, Guarantee, Livestock, Weather

AXA Assurance Inc. 1100, Rene-Levesque West Boulevard 16e Floor Montreal, QC H3B-4P4 Accident and Sickness, Life

AXA Corporate Solutions Assurance 1800 McGill College Bureau 2000 Montreal, QC H3A-3J6 Accident and Sickness, Aircraft, Automobile, Boiler and Machinery, Credit, Fidelity, Hail, Legal Expense, Liability, Marine, Property, Surety

AXA Equitable Life Insurance Company Suite 606 P.O. Box 14, 55 Town Centre Court Scarborough, ON M1P-4X4

Accident and Sickness, Life

AXA Insurance (Canada) 217 York Street, 4th Floor London, ON N6A-5P9 Accident and Sickness, Automobile, Boiler and Machinery, Fidelity, General Liability, Legal Expense, Marine, Property, Surety

AXA Pacific Insurance Company 999 West Hasting Street Vancouver, BC V6C 2W2 Accident and Sickness, Aircraft, Automobile, Boiler and Machinery, Credit, Fidelity, General Liability, Hail, Marine, Property, Surety

Name and Address

Classes of Insurance

Bankers Life and Casualty Company Box 20 Suite 4200 Toronto Dominion Centre Toronto, ON M5K-1N6

Accident and Sickness, Life

Bankers Life Insurance Company O/A National Fidelity Life Insurance Company 19 Celina Street, Suite 104 Oshawa, ON L1H-4M9

Accident and Sickness, Life

Belair Insurance Company Inc. 7101 Jean-Talon Suite 300 Montreal, QC H1M-3T6

Automobile, Liability, Property, Boiler & Machinery, Legal Expense,

Fidelity, Surety, Accident and Sickness, Marine

Blue Cross Life Insurance Company of Canada

644 Main Street P.O. Box 220 Moncton, NB E1C 8L3

Accident and Sickness, Life

BMO Life Insurance Company 55 Bloor Street West, 15th Floor

Toronto, ON M4W-3N5

Accident and Sickness, Life, Loss of Employment

Boiler Inspection and Insurance Company

of Canada 18 King Street East Toronto, ON M5C 1C4 Boiler and Machinery, General Liability, Property

British Aviation Insurance Company Limited (The)

100 Renfrew Drive Suite 200 Markham, ON L3R 9R6

Aircraft, General Liability, Inland Transportation

Canada Life Assurance Company (The)

330 University Avenue Toronto, ON M5G 1R8 Accident and Sickness, Life, Loss of Employment

Canada Life Insurance Company of Canada

330 University Avenue Toronto, ON M5G 1R8 Accident and Sickness, Life

Canadian Applicators Insurance Reciprocal

1002 Warsaw Avenue Winnipeg, MB R3M 1E4 Aircraft, Property

Canadian Direct Insurance Incorporated

Suite 217, 610 - 6th Street New Westminster, BC V3L 3C2 Accident and Sickness, Automobile, Liability, Property

Canadian Farm Insurance Corp. 375, 13220 St Albert Trail

Accident, Boiler and Machinery, Fidelity, Liability, Property, Surety

Canadian Lawyers Insurance Association

600, 919 - 11th Avenue S.W. Calgary, AB T2R 1P3

Edmonton, AB T5L 4W1

Liability

Name and Address

Classes of Insurance

Canadian Northern Shield Insurance Company 1900, 555 West Hastings Street Vancouver, BC V6B 4N6

Accident and Sickness, Automobile, Boiler and Machinery, Fidelity, Liability, Property, Surety

Canadian Premier Life Insurance Company 80 Tiverton Court Markham, ON L3R 0G4

Accident and Sickness, Life, Loss of Employment

Canadian Professional Sales Association 610, 145 Wellington Street West Toronto, ON M5J 1H8

Life, Accident and Sickness - To the extent authorized by its Articles of Incorporation, Constitution and by-laws

Canadian Slovak Benefit Society 55 Barron Street Welland, ON L3C 2K4

Life - To the extent authorized by its Articles of Incorporation Constitution and by-laws

Canadian Union Insurance Company 2475, Boul Laurier Sillery, QC G1T 1C4

Aircraft

Canadian Universities Reciprocal Insurance Exchange

Liability, Property

5500 North Service Road 9th Floor Burlington, ON L7L-6W6

Canassurance General Insurance Company Inc. 550 Sherbrooke Street West Suite B-9 Montreal, QC H3A-3S3

Property

Canassurance Life Insurance Company Inc. 550 Sherbrooke Street West Suite B-9 Montreal, QC H3A-3S3

Centennial Insurance Company

Accident and Sickness, Life

Accident and Sickness, Aircraft, Automobile, Boiler and Machinery, Hail, Suite 500 36 King Street East Liability, Property, Fidelity, Surety Toronto, ON M5C 1E5

Certas Direct Insurance Company 6300 boulevard de la Rive-Sud Levis, QC G6V-6P9

Liability, Marine, Property, Surety, Automobile

CGU International Insurance plc 1400 Blair Place Suite 500 Ottawa, ON K1J-9B8

Aircraft, Liability, Marine, Property.

Chicago Title Insurance Company 2700 Argentia Road

Mississauga, ON L5N-5V4

Title

Chubb Insurance Company of Canada One Financial Place 16th Floor, 1 Adelaide Street East Toronto, ON M5C 2V9

Accident and Sickness, Automobile, Boiler and Machinery, Fidelity, General Liability, Marine, Property, Surety, Credit

CIBC Life Insurance Company Limited

P.O Box 3020

Mississauga, ON L5A-4M2

Name and Address

CIGNA Life Insurance Company of Canada Suite 606 P.O. Box 14, 55 Town Centre Court

Scarborough, ON M1P-4X4

Citadel General Assurance Company (The)

1075 Bay Street

Toronto, ON M5S 2W5

Co-operators General Insurance Company

Priory Square

Guelph, ON N1H 6P8

Co-operators Life Insurance Company

1920 College Avenue Regina, SK S4P 1C4

Combined Insurance Company of America

7300 Warden Avenue Markham, ON L3R 0X3

Commerce and Industry Insurance Company

of Canada

145 Wellington Street West 14th Floor

Toronto, ON M5J 1H8

Commonwealth Insurance Company

1500, 595 Burrard Street

Vancouver, BC V7X 1G4

Community Newspapers Reciprocal Insurance

Exchange

Suite 103, 3050 Harvester Road

Burlington, ON L7N 3J1

CompCorp Life Insurance Company Suite, 1600, 1 Queen Street East

Toronto, ON M5C 2X9

Connecticut General Life Insurance Company Suite 606, P.O. Box 14 55 Town Centre Court

Scarborough, ON M1P-4X4

Continental Casualty Company 250 Yonge Street Suite 1500

Toronto, ON M5B-2L7

Coronation Insurance Company Limited 77 King St West, 34th floor P.O. Box 284 Royal Trust Tower Toronto, ON M5K-1K2

Classes of Insurance

Accident and Sickness, Life

Accident and Sickness, Life

Accident and Sickness, Aircraft, Automobile, Boiler and Machinery, Fidelity, General Liability, Legal Expense, Property, Surety, Employers'

Liability

Accident and Sickness, Aircraft, Automobile, Boiler and Machinery,

Fidelity, General Liability, Hail, Legal Expense, Property, Surety

Accident and Sickness, Life

Accident and Sickness, Life

Accident and Sickness, Aircraft, Automobile, Boiler and Machinery,

Credit, Fidelity, General Liability, Hail, Property, Surety

Aircraft, Automobile, Boiler and Machinery, Fidelity, General Liability,

Marine, Property, Surety

General Liability

Accident and Sickness, Life to the extent authorized by its Incorporating

instrument.

Accident and Sickness, Life

Accident and Sickness, Aircraft, Automobile, Boiler and Machinery, Fidelity, General Liability, Marine, Property, Surety, Credit, Hail

Discontinuing - To allow its existing contracts to run to maturity, to collect premiums and pay claims but not to undertake or renew

contracts of insurance in the Province of Alberta

Name and Address

Classes of Insurance

Coseco Insurance Company Priory Square

Guelph, ON N1H 6P8

Croatian Fraternal Union of America Suite 1400, BCE Place 181 Bay Street

Toronto, ON M5J-2V1

Crown Life Insurance Company Suite 1900 1874 Scarth Street Regina, SK S4P-4B3

CT Financial Assurance Company

Toronto, ON M5H-1T1

Richmond Adelaide Centre 120 Adelaide Street West, 2nd Floor

Cumis General Insurance Company 151 North Service Road P.O. Box 5065 Burlington, ON L7R 4C2

Cumis Life Insurance Company 151 North Service Road P.O. Box 5065 Burlington, ON L7R 4C2

CUNA Mutual Insurance Society 151 North Service Road P.O. Box 5065 Burlington, ON L7R 4C2

DaimlerChrysler Insurance Company 2425 Matheson Blvd East Suite 300 East Tower Mississagua, ON L4W 5N7

Desjardins Financial Security Life Assurance Company

200 avenues des Commandeurs Levis, QC G6V 6R2

Dominion of Canada General Insurance Company (The)

165 University Avenue Toronto, ON M5H 3B9

Eagle Star Insurance Company Limited Suite 500, 36 King Street East Toronto, ON M5C 1E5

Ecclesiastical Insurance Office Public **Limited Company** Suite 502, 2300 Yonge Street Toronto, ON M4P 1E4

Automobile, General Liability, Property, Accident and Sickness

Life, Accident and Sickness - To the extent authorized by its Articles of

Incorporation, Constitution and by-laws

Life

Accident and Sickness, Life

Accident and Sickness, Automobile, Boiler and Machinery, Fidelity,

General Liability, Property, Surety

Accident and Sickness, Life

Discontinuing - To allow its existing contracts to run to maturity, to collect premiums and pay claims but not to undertake or renew

contracts of insurance in the Province of Alberta

Automobile, General Liability, Property, Surety

Accident and Sickness, Life

Aircraft, Automobile, Boiler & Machinery, Fidelity, General Liability,

Property, Surety

Accident and Sickness, Aircraft, Automobile, Boiler and Machinery, Fidelity, General Liability, Marine, Property, Surety

Automobile, Boiler & Machinery, Fidelity, General Liability, Marine,

Property

Name and Address

Classes of Insurance

Echelon General Insurance Company 1550 Enterprise Road Suite 310 Mississauga, ON L4W-4P4 Accident and Sickness, Automobile, Liability, Property, Surety, Legal Expense

Economical Mutual Insurance Company 111 Westmount Road South Waterloo, ON N2J 4S4 Automobile, Boiler & Machinery, Fidelity, General Liability, Property, Surety, Marine

Elite Insurance Company 4th Floor, 2206 Eglinton Avenue East Scarborough, ON MIL 4S8 Accident and Sickness, Aircraft, Automobile, Boiler and Machinery, Fidelity, General Liability, Marine, Property, Surety, Employers' Liability, Hail

Empire Life Insurance Company (The) 259 King Street East P.O. Box 1000 Kingston, ON K7L 3A8

Accident and Sickness, Life

Employers Insurance Company of Wausau 181 Bay Street Suite 1000 Toronto, ON M5J 2T3 Boiler and Machinery, Aircraft, Automobile, Fidelity, General Liability, Marine, Property, Surety

Employers Reinsurance Corporation Suite 400 P.O. Box 166 200 Wellington Street West Toronto, ON M5V 3C7 General Liability, Boiler & Machinery, Property

Energy Insurance Exchange (EIR) Suite 500, 717-7th Avenue SW Calgary, AB T2P 0Z3 Automobile, General Liability, Property

Equitable General Insurance Company (The) 2475 Laurier Boulevard Sillery, QC G1T 1C4 Discontinuing - To allow its existing contracts to run to maturity, to collect premiums and pay claims but not to undertake or renew contracts of insurance in the Province of Alberta

Equitable Life Insurance Company of Canada (The) One Westmount Road North Waterloo, ON N2J 4C7 Accident and Sickness, Life

EULER American Credit Indemnity Company CIBC Tower, Suite 1702 1155 Rene Levesque Blvd. West Montreal, QC H3B-3Z7

Credit

Everest Insurance Company of Canada 130 King Street West Suite 2520, P.O. Box 431 Toronto, ON M5X 1E3 Aircraft, Automobile, Boiler and Machinery, Credit, Fidelity, Hail, Liability, Property, Surety

Factory Mutual Insurance Company Suite 500, 165 Commerce Valley Drive West Thornhill, ON L3T 7V8 Boiler and Machinery, Fidelity, General Liability, Marine, Property, Surety

Name and Address

Classes of Insurance

Federal Insurance Company c/o Chubb Insurance Company One Adelaide Street East Toronto, ON M5C 2V9

Accident and Sickness, Automobile, Boiler and Machinery, Fidelity, General Liability, Marine, Property, Surety

Federated Insurance Company of Canada P.O. Box 5800, 717 Portage Avenue Winnipeg, MB R3C 3C9

Automobile, Boiler and Machinery, Fidelity, General Liability, Property, Surety

Federated Life Insurance Company of Canada P.O. Box 5800, 717 Portage Avenue Winnipeg, MB R3C 3C9

Accident and Sickness, Life

Federation Insurance Company of Canada 1000, De La Gauchetiere Street. W. Suite 500 Montreal, QC H3B 4W5

Automobile, Boiler and Machinery, Fidelity, General Liability, Legal Expense, Marine, Property, Surety

First American Title Insurance Company 2235 Sheridan Garden Drive Oakville, ON L6J 7Y5

Title, Mortgage, Property limited to personal property title insurance

First Canadian Insurance Corporation 10727 - 82 Avenue Edmonton, AB T6E 2B1

Accident and Sickness, Life

First North American Insurance Company 5650 Yonge Street Toronto, ON M2M 4G4

Automobile, Property, Accident and Sickness

Forethought Life Insurance Company P.O. Box 1442 Stn LCD 1

Burlington, ON L7R 4L9

Fortis Benefits Insurance Company 1145 Nicholson Road Unit 2 Newmarket, ON L3Y 9C3

Life

Life

GCAN Insurance Company 480 University Avenue Toronto, ON M5G 1V6

Aircraft, Automobile, Boiler and Machinery, Credit, Employers' Liability, Explosion, Fire, Guarantee, Inland Marine, Inland Transportation, Livestock, Marine, Plate Glass, Property, Property Damage, Public Liability, Sprinkler Leakage, Surety, Theft, Weather, Workers' Compensation

General American Life Insurance Company Suite 1000, 1225 Peel Street

Montreal, QC H3B 2T9

Accident and Sickness, Life

Genesis Reciprocal Insurance Exchange 2510 Sparrow Drive Nisku, AB T9E 8N4

Liability, Property

Genworth Financial Mortgage Insurance Company of Canada

2300 Meadowvale Blvd. Mississauga, ON L5N 5P9

Name and Address

Mortgage

Gerber Life Insurance Company 1145 Nicholson Road Unit # 2

New Market, ON L3Y 9C3

Gore Mutual Insurance Company 252 Dundas Street Cambridge, ON N1R 5T3

Grain Insurance and Guarantee Company Richardson Building 1240 One Lombard Place Winnipeg, MB R3B 0V9

Grand Orange Lodge of British America Benefit Fund (The)

94 Sheppard Avenue West Willowdale, ON M2N 1M5

Great American Insurance Company Suite 2100, Scotia Plaza 40 King Street Toronto, ON M5H 3C2

Great American Insurance Company of New York 2100 Scotia Plaza 40 King Street Toronto, ON M5H 3C2

Great-West Life Assurance Company (The) 100 Osborne Street North

Green Shield Canada 5001 Yonge Street Suite 1600 North York, ON M2N 6P5

Winnipeg, MB R3C 3A5

Guarantee Company of North America (The) 4950 Yonge Street Madison Centre Suite 1400 Toronto, ON M2N-6K1

Hartford Fire Insurance Company P.O. Box 600, 36 York Mills Road, Suite 504 Toronto, ON M2P 2E9

Hartford Life Insurance Company 4 King Street West Suite 1103 Toronto, ON M5H 1B6

Healthcare Insurance Reciprocal of Canada Suite 1600-4711 Yonge Street North York, ON M2N 6K8

Life

Workers' Compensation, Accident and Sickness, Aircraft, Automobile, Boiler and Machinery, Credit, Explosion, Fire, Forgery, Guarantee, Hail, Inland Transportation, Livestock, Plate Glass, Property, Sprinkler

Leakage, Theft, Weather

Classes of Insurance

Fidelity, General Liability, Property, Surety, Boiler and Machinery, Automobile

Life - To the extent authorized by its Articles of Incorporation, Constitution and by-laws

Aircraft, Automobile, Boiler and Machinery, Fidelity, General Liability, Hail, Marine, Property, Surety

Automobile, Hail, Property, Boiler and Machinery - excluding Machinery, Liability

Accident and Sickness, Life

Accident and Sickness

Fidelity, Liability, Surety, Credit, Accident and Sickness, Property, Automobile

Accident and Sickness, Aircraft, Automobile, Boiler and Machinery, Fidelity, Hail, Liability, Marine, Property, Surety

Accident and Sickness, Life

Fidelity, Liability, Legal Expense, Property



Name and Address

Classes of Insurance

Heritage General Insurance Company 5th Floor, 401 Bay Street Toronto, ON M5H 2Y4 Accident and Sickness

Home Insurance Company (The) Suite 500, 36 King Street East Toronto, ON M5C 1E5 Discontinuing - To allow its existing contracts to run to maturity, to collect premiums and pay claims but not to undertake or renew contracts of insurance in the Province of Alberta

Household Life Insurance Company 5th Floor 101 Duncan Mills Road North York, ON M3B 1Z3 Accident and Sickness, Life

Independent Order of Foresters (The) 15th Floor, 789 Don Mills Road Toronto, ON M3C 1T9 Life, Accident and Sickness - To the extent authorized by its Articles of Incorporation, Constitution and by-laws

Industrial Alliance Insurance and Financial Services Inc.1080, Chemin St. LouisC.P. 1907, Succursale TerminusSillery, QC G1K 7M3 Accident and Sickness, Life

Industrial-Alliance Pacific General Insurance Corporation

ce Accident and Sickness

#330, 3303 Hillsdale Street Regina, SK S4S 6W9

Industrial-Alliance Pacific Life Insurance Company 2165 Broadway West Vancouver, BC V6K 4N5 Accident and Sickness, Life, Loss of Employment

ING Insurance Company of Canada 181 University Avenue 7th Floor Toronto, ON M5H 3M7 Accident and Sickness, Aircraft, Automobile, Boiler and Machinery, Fidelity, Hail, Marine, Property, Surety, Legal Expense, Liability, Loss of Employment, Credit

ING Novex Insurance Company of Canada 5775 Yonge Street Suite 600

Accident and Sickness, Automobile, Credit, Fidelity, General Liability, Legal Expense, Marine, Property, Boiler and Machinery, Surety

Innovative Insurance Corporation 200, 17920 - 105 Avenue Edmonton, AB T5S 2H5

Toronto, ON M2M-4J1

Boiler and Machinery, Automobile limited to comprehensive coverage on automobile window glass, Property

Jevco Insurance Company Room 1150, 2021 Union Avenue Montreal, QC H3A 2S9 Automobile, General Liability, Property, Surety

John Alden Life Insurance Company Unit #2 1145 Nicholson Road Newmarket, ON L3Y 9C1 Discontinuing - To allow its existing contracts to run to maturity, to collect premiums and pay claims but not to undertake or renew contracts of insurance in the Province of Alberta

Name and Address

Classes of Insurance

John Hancock Life Insurance Company Suite 2800, 130 Adelaide Street West Toronto, ON M5H 3P5 Accident and Sickness, Life limited to servicing policies issued prior to December 31, 1995 with exception of business arising from conversion of group policies to individual policies, policies issued jointly with The Maritime Life Assurance Company, and group annuities.

Jubilee Reciprocal Insurance Exchange 9th Floor Merrill Lynch Tower Edmonton Centre Edmonton, AB T5J 0Y2 Property

Kingsway General Insurance Company 200, 5310 Explorer Drive Mississauga, ON L4W 5H8 Automobile, Fidelity, Liability, Marine, Property, Surety, Boiler and Machinery

Knights of Columbus 25 Campbell Street Belleville, ON K8N 1S6 Life, Accident and Sickness - To the extent authorized by its Articles of Incorporation, Constitution and by-laws

Lawyers Title Insurance Corporation 90 Mulcaster Street Barrie, ON L4M 4Y5 Title

Lawyers' Professional Indemnity Company 1 Dundas Street West Suite 2200 Toronto, ON M5G 1Z3

Liability, Title

Legacy General Insurance Company 80 Tiverton Court Markham, ON L3R OG4

Accident and Sickness, Property, Loss of Employment

Liberty Insurance Company of Canada Suite 100 675 Cochrane Drive Unionville, ON L3R 0S7 Automobile, General Liability, Property

Liberty Life Assurance Company of Boston 181 Bay Street, Suite 1000 Toronto, ON M5J 2T3

Accident and Sickness, Life

Liberty Mutual Fire Insurance Company Suite 1000,181 Bay Street Toronto, ON M5J 2T3 Accident and Sickness, Aircraft, Automobile, Boiler and Machinery, Fidelity, General Liability, Marine, Property, Surety - limited to servicing of existing policies, except for automobile insurance

Liberty Mutual Insurance Company 181 Bay Street, Suite 1000 Toronto, ON M5J 2T3 Accident and Sickness, Aircraft, Automobile, Boiler and Machinery, Fidelity, General Liability, Marine, Property, Surety

Life Insurance Company of North America Suite 606, P.O. Box 14, 55 Town Centre Court Scarborough, ON M1P 4X4

Accident and Sickness, Life

Life Investors Insurance Company of America c/o John Milnes & Associates 1300 Bay Street 4th Floor Toronto, ON M5R 3K8 Accident and Sickness, Life

Name and Address

Classes of Insurance

Lincoln National Life Insurance Company (The) 1145 Nicholson Road Unit #2 Newmarket, ON L3Y 9C3 Discontinuing - To allow its existing contracts to run to maturity, to collect premiums and pay claims but not to undertake or renew contracts of insurance in the Province of Alberta

Lloyd's Underwriters Suite 1540, 1155 rue Metcalfe Montreal, QC H3B 2V6 Accident and Sickness, Aircraft, Automobile, Boiler and Machinery, Credit, Fidelity, General Liability, Hail, Legal Expense, Marine, Property, Surety

Lombard General Insurance Company of Canada 105 Adelaide Street West Toronto, ON M5H 1P9 Aircraft, Automobile, Boiler and Machinery, Credit, Fidelity, Hail, Liability, Marine, Property, Surety, Accident

Lombard Insurance Company 105 Adelaide Street West Toronto, ON M5H 1P9

London, ON N6A 1J1

Aircraft, Automobile, Boiler and Machinery, Credit, Fidelity, Hail, Liability, Marine, Property, Surety, Accident and Sickness

London and Midland General Insurance Company 201 Queens Avenue

Accident and Sickness, Automobile, Boiler and Machinery, Fidelity, Legal Expense, Liability, Property, Surety, Loss of Employment

London Life Insurance Company 255 Dufferin Avenue London, ON N6A 4K1

Accident and Sickness, Life

Loyalist Insurance Company (The) 911 Golf Links Road Suite 111 Ancaster, ON L9K 1H9 Automobile, Boiler and Machinery, Fidelity, Liability, Property, Surety, Vehicle Warranty

Lumbermen's Underwriting Alliance #500, 185 Dorval Avenue Dorval, QC H9S 5J9 Boiler and Machinery, Inland Marine, Marine, Property

Lumbermens Mutual Casualty Company 141 Adelaide Street Suite 770 Toronto, ON M5H-3L5 Accident and Sickness, Automobile, Boiler and Machinery, Fidelity, General Liability, Property, Surety, limited to servicing of existing policies,

Lutheran Life Insurance Society of Canada 470 Weber Street North Waterloo, ON N2J 4G4

Life, Accident and Sickness - To the extent authorized by its Articles of Incorporation, Constitution and by-laws

Manufacturers Life Insurance Company (The) 200 Bloor Street East Toronto, ON M4W 1E5 Accident and Sickness, Life

Manulife Canada Ltd. 500 King Street North Waterloo, ON N2J 4C6

Accident and Sickness, Life

Maritime Life Assurance Company (The) 7 Maritime Place P.O. Box 1030 Halifax, NS B3J 2X5

Accident and Sickness, Life

Name and Address

Classes of Insurance

Markel Insurance Company of Canada 55 University Avenue, 15th Floor

Aircraft, Automobile, Boiler & Machinery, Fidelity, General Liability, Hail, Marine, Property, Surety

Toronto, ON M5J 2H7

Massachusetts Mutual Life Insurance Company Suite 2800, 130 Adelaide Street West

Toronto, ON M5H 3P5

Accident and Sickness, Life

MD Life Insurance Company 1870 Alta Vista Drive Ottawa, ON K1G-6R7

Life

Mennonite Mutual Insurance Co. (Alberta) Ltd. #76 Skyline Crescent NE

Calgary, AB T2K-5X7

Automobile, Fidelity, General Liability, Property

Metropolitan Life Insurance Company Suite 1750, 360 Albert Street

Ottawa, ON K1R 7X7

Accident and Sickness, Life

MFC Insurance Company Limited

500 King Street North Waterloo, ON N2J 4C6 Accident and Sickness, Life

Millennium Insurance Corporation

10727 - 82 Avenue Edmonton, AB T6E 2B1 Automobile, Property, Guarantee insurance limited to liability under warranties issued on automobile protection products, Vehicle

Warranty

Minnesota Life Insurance Company Suite 2800, 130 Adelaide Street West

Toronto, ON M5H 3P5

Life

Missisquoi Insurance Company (The)

50 reu Principale

Frelighsburg, QC JOJ 1CO

Automobile, Property

Mitsui Sumitomo Insurance Company, Limited

1 Adelaide Street, East 24th Floor

Toronto, ON M5C 2V9

Boiler and Machinery, Fidelity, Liability, Marine, Property, Surety, Accident and Sickness, Automobile, General Liability, Aircraft

Mortgage Insurance Company of Canada (The)

Suite 400, 100 Yonge Street Toronto, ON M5H 1H1

Fidelity, Mortgage, Surety

Motors Insurance Corporation

Suite 400, 8500 Leslie Street P.O. Box 6000

Thornhill, ON L3T 4S5

Automobile, Boiler & Machinery, Fidelity, General Liability, Property, Surety

National Bank Life Insurance Company 600 de La Gauchetiere West, 4th Floor

Montreal, QC H3B 4L2

Accident and Sickness, Life

Name and Address

Classes of Insurance

National Life Assurance Company of Canada (The) 522 University Avenue

Toronto, ON M5G 1Y7

Accident and Sickness, Life

New York Life Insurance Company Suite 2100 Scotia Plaza 40 King Street West

Toronto, ON M5H 3C2

Accident and Sickness, Life

Nipponkoa Insurance Company, Limited Suite 500, 2206 Eglinton Avenue East

Scarborough, ON M1L 4S8

Aircraft, Automobile, Boiler and Machinery, Fidelity, General Liability,

Inland Marine, Marine, Property, Surety

Nordic Insurance Company of Canada (The)

181 University Avenue Toronto, ON M5H 3M7 Accident and Sickness, Aircraft, Automobile, Boiler and Machinery, Credit, Fidelity, General Liability, Legal Expense, Marine, Property, Surety

North American Specialty Insurance Company

150 King Street West Suite 2200

Toronto, ON M5H 1J9

Aircraft, Credit, Liability, Property, Surety, Boiler and Machinery, Fidelity,

Hail

North Waterloo Farmers Mutual Insurance

Company

100 Erb Street East Waterloo, ON N2J 1L9 Hail, Liability, Property, Automobile, Fidelity, Boiler and Machinery

North West Commercial Travellers 28 Queen Elizabeth Way

Winnipeg, MB R3C 2H6

Life - To the extent authorized by its Articles of Incorporation,

Constitution and by-laws

Old Republic Insurance Company of Canada

Box 557, 100 King Street West

Hamilton, ON L8N 3K9

Aircraft, Automobile, General Liability, Property, Vehicle Warranty

Optimum West Insurance Company Suite 800 1055 West Georgia Street,

P.O. Box 11103

Vancouver, BC V6E 3P3

Guarantee, Automobile, Boiler and Machinery, Fidelity, General Liability,

Inland Marine, Marine, Property, Surety

Order of United Commercial Travelers of

America (The)

901 Centre Street NW Room 300

Calgary, AB T2E 2P6

Life, Accident and Sickness - To the extent authorized by its Articles of

Articles of Incorporation, Constitution and by-laws

Palliser Insurance Company Limited 103, 3502 Taylor Street East

Saskatoon, SK S7H 5H9

PBC Health Benefits Society

PO Box 7000

Vancouver, BC V6B-4E1

Hail

Accident and Sickness

Peace Hills General Insurance Company

3rd Floor 10709 Jasper Avenue Edmonton, AB T5J 3N3

Aircraft, Automobile, Boiler & Machinery, Credit, Fidelity, General Liability, Marine, Mortgage, Property, Surety, Title, Accident and Sickness



Name and Address

Classes of Insurance

Pembridge Insurance Company

27 Allstate Parkway Allstate Centre, Suite 100

Markham, ON L3R 5P8

Automobile, Property

Penncorp Life Insurance Company

55 Superior Blvd.

Mississauga, ON L5T 2X9

Accident and Sickness, Life

Pennsylvania Life Insurance Company

55 Superior Blvd.

Mississauga, ON L5T 2X9

Accident and Sickness, Life

Personal Insurance Company (The) 6300 boulevard de la Rive-Sud

Levis, QC G6V-6P9

Aircraft, Automobile, Boiler and Machinery, Fidelity, General Liability,

Legal Expense, Property, Surety

Perth Insurance Company

111 Westmount Road South P.O. Box 2000

Waterloo, ON N2J 4S4

Automobile, General Liability, Property

Pilot Insurance Company

90 Eglinton Avenue West 3rd Floor

Toronto, ON M4P 1E6

Fidelity, Surety

Pool Insurance Company 1007, 220 Portage Avenue

Winnipeg, MB R3C 0A5

Property

Portage La Prairie Mutual Insurance Company

749 Saskatchewan Avenue East P.O. Box 340

Portage La Prairie, MB R1N 3B8

Automobile, Legal Expense, Property, Liability

Primerica Life Insurance Company of Canada

2000 Argentia Road

Mississauga, ON L4T 4C2

Accident and Sickness, Life

Primmum Insurance Company 2161 Yonge Street 4th Floor

Toronto, ON M4S 3A6

Automobile, General Liability, Legal Expense, Property, Boiler and

Machinery

Principal Life Insurance Company

c/o John Milnes & Assoc. 1300 Bay Street 4th Floor Toronto, ON M5H-3K8

Accident and Sickness, Life

Progressive Casualty Insurance Company

7th Floor 200 Yorkland Blvd. Willowdale, ON M2J 5C1

Automobile, General Liability, Inland Marine, Property

Protective Insurance Company c/o John Milnes & Associates 4th floor 1300 Bay Street

Toronto, ON M5R 3K8

Automobile, Liability, Property

Name and Address

Classes of Insurance

Providence Washington Insurance Company 1145 Nicholson Rd. Unit # 2 Newmarket, ON L3Y 9C3

Discontinuning - the classes of insurance were amended limited to the servicing of existing policies.

Provident Life and Accident Insurance Company P.O. Box 5044 1122 International Boulevard Burlington, ON L7R 4C1

Accident and Sickness, Life

Provincial Health Authorities of Alberta Liability and Property Insurance Plan

200, 10044-108 Street Edmonton, AB T5J 3S7 Liability, Property

Prudential Insurance Company of America (The)

300 Consilium Place Suite 1200

Toronto, ON M1H 3G2

Accident and Sickness, Life

Rain and Hail Insurance Corporation Suite 200 4303 Albert Street

Regina, SK S4S 3R6

Hail

RBC General Insurance Company 6880 Financial Drive, West Tower

Mississauga, ON L5N 7Y5

Accident and Sickness, Automobile, Liability, Property

RBC Life Insurance Company 6880 Financial Drive West Tower Mississauga, ON L5N 7Y5

RBC Travel Insurance Company 6880 Financial Drive West Tower Mississauga, ON L5N 7Y5

Accident and Sickness, Life

Reassure America Life Insurance Company Suite 3000 161 Bay Street Toronto, ON M5J 2T6

Accident and Sickness, Property

Discontinuing - To allow its existing contracts to run to maturity, to collect premiums and pay claims but not to undertake or renew contracts of insurance in the Province of Alberta

Reliable Life Insurance Company 100 King Street West Box 557 Hamilton, ON L8N 3K9

Accident and Sickness, Life

Revios Reinsurance Canada Ltd.

480 University Avenue Toronto, ON M5G 1V6 Accident and Sickness, Life

Royal & Sun Alliance Insurance Company

of Canada

10 Wellington Street East Toronto, ON M5E 1L5

Accident and Sickness, Aircraft, Automobile, Boiler and Machinery, Fidelity, Hail, Legal Expense, Marine, Property, Surety, General Liability

Saskatchewan Mutual Insurance Company 279 - 3rd Avenue North

Saskatoon, SK S7K 2H8

Automobile, Boiler and Machinery, Fidelity, Liability, Property

Scotia General Insurance Company 100 Yonge Street, Suite 400 Toronto, ON M5H 1H1

Name and Address

Accident and Sickness, Legal Expense

Scotia Life Insurance Company c/o Scotia Insurance 100 Yonge Street, 4th Floor Toronto, ON M5H 1H1 Accident and Sickness, Life

Classes of Insurance

Scottish & York Insurance Co. Limited 2206 Eglinton Avenue East Scarborough, ON M1L 4S8

Automobile, Fidelity, General Liability, Hail, Marine, Mortgage, Property, Surety, Aircraft, Boiler and Machinery

Security Insurance Company of Hartford 48 Yonge, Street Suite 400 Toronto, ON M5E 1G6 Accident and Sickness, Automobile, General Liability, Marine, Property

Security National Insurance Company 12th Floor, 50 Place Cremazie Montreal, QC H2P 1B6 Accident and Sickness, Automobile, General Liability, Property

Sentry Insurance A Mutual Company Suite 2100 Scotia Tower, 40 King Street West Toronto, ON M5H 3C2 Aircraft, Automobile, Boiler & Machinery, Fidelity, General Liability, Property, Surety

Sompo Japan Insurance Inc. 2 First Canadian Place 12th Floor Toronto, ON M5X 1A6 Automobile, Fidelity, Liability, Property, Surety, Boiler and Machinery

Sons of Scotland Benevolent Association Suite 202 40 Eglinton Avenue East Toronto, ON M4P 3A2 Life - To the extent authorized by its Articles of Incorporation, Constitution and by-laws

Sovereign General Insurance Company (The) 500 Sovereign Centre 6700 Macleod Trail SE Calgary, AB T2H 0L3

Accident and Sickness, Aircraft, Automobile, Boiler and Machinery, Credit, Fidelity, General Liability, Property, Surety

Specialty National Insurance Company Suite 500 36 King Street East Toronto, ON M5C 1E5 Automobile, General Liability, Property, limited to the servicing of existing policies.

SSQ Life Insurance Company Inc. 2525 Boulevard Laurier Sainte-Foy, QC G1V 4H6 Life, Accident and Sickness

St. Paul Fire and Marine Insurance Company P.O. Box 93 Suite 1200, 121 King Street West Toronto, ON M5H 3T9 Aircraft, Automobile, Boiler and Machinery, Fidelity, General Liability, Marine, Property, Surety

St. Paul Guarantee Insurance Company 77 King St West, 34 th Floor Royal Trust Tower PO Box 284 Toronto, ON M5K 1K2 Accident and Sickness, Aircraft, Automobile, Boiler and Machinery, Fidelity, General Liability, Hail, Legal Expense, Marine, Property, Surety Title, Credit

Name and Address

Classes of Insurance

Standard Life Assurance Company (The) Room 206 1245 Sherbrooke Street West

Montreal, QC H3G 1G3

Accident and Sickness, Life

Standard Life Assurance Company of Canada (The) Life, Accident and Sickness

Room 206 1245 Sherbrooke Street West

Montreal, QC H3G 1G3

State Farm Fire and Casualty Company (The)

Suite 102, 100 Consilium Place Scarborough, ON M1H 3G9

Aircraft, Automobile, Boiler & Machinery, Fidelity, General Liability, Property, Surety

State Farm Life Insurance Company (The)

Suite 102, 100 Consilium Place Scarborough, ON M1H 3G9

Life

State Farm Mutual Automobile Insurance Company

Suite 102, 100 Consilium Place Scarborough, ON M1H 3G9

Automobile, Accident

Stewart Title Guaranty Company

Royal Bank Plaza, North Tower 200 Bay Street,

Suite 2200

Toronto, ON M5J 2J2

Title

Stonebridge Life Insurance Company

80 Tiverton Court

Markham, ON L3R 0G4

Accident and Sickness, Life

Sun Life Assurance Company of Canada

150 King Street West, 7th Floor

Toronto, ON M5H 1J9

Accident and Sickness, Life, Loss of Employment

T.H.E. Insurance Company 1010 - 48 Yonge Street

Toronto, ON M5E 1G6

12th Floor 50 Place Cremazie

Automobile, Liability, Property

TD General Insurance Company Automobile, Aircraft, Boiler & Machinery, Fidelity, Liability, Surety, Property

Montreal, QC H2P 1B6

TD Life Insurance Company Richmond Adelaid Centre

120 Adelaide Street West, 2nd Floor

Toronto, ON M5H 1T1

Life. Accident and Sickness

Temple Insurance Company 22nd Floor 390 Bay Street

Toronto, ON M5H 2Y2

Machinery, Fidelity, Hail, Property, Aircraft

TIG Insurance Company

P.O.Box 5800

Winnipeg, MB R3C 3C9

Credit, Liability, Surety, Automobile, Accident and Sickness, Boiler and

Accident and Sickness, Automobile, Boiler and Machinery, Fidelity,

Liability, Property, Surety

Name and Address

Classes of Insurance

Tokio Marine & Fire Insurance Company Limited (The) 105 Adelaide Street West 3rd Floor Toronto, ON M5H 1P9 Automobile, Boiler & Machinery, Fidelity, General Liability, Marine, Property, Surety, Aircraft

Traders General Insurance Company 2206 Eglinton Avenue East Scarborough, ON M1L 4S8 Accident and Sickness, Aircraft, Automobile, Boiler and Machinery, Fidelity, General Liability, Hail, Legal Expense, Marine, Property, Credit, Surety

Trafalgar Insurance Company of Canada 10 York Mills Road Suite 700 Toronto, ON M2P 2G5 Accident and Sickness, Automobile, Boiler and Machinery, General Liability, Marine, Property

Trans Global Insurance Company Suite 275 16930 -114th Avenue Edmonton, AB T5M 3S2 Accident and Sickness, Boiler and Machinery, General Liability, Inland Marine, Marine, Property

Trans Global Life Insurance Company Suite 275 16930 - 114th Avenue Edmonton, AB T5M 3S2 Accident and Sickness, Life

Transamerica Life Canada 5000 Yonge Street Toronto, ON M2N 7J8

Accident and Sickness, Life

Transatlantic Reinsurance Company 145 Wellington Street West Toronto, ON M5J 1H8 Accident and Sickness, Aircraft, Automobile, Boiler and Machinery, Fidelity, General Liability, Hail, Marine, Property, Surety

3310-77 King Street West Box 225 Royal Trust Tower Toronto, ON M5K 1J3

Travelers Casualty and Surety Company of Canada Aircraft, Automobile, Boiler and Machinery, Fidelity, General Liability, 3310-77 King Street West Marine, Property, Surety

Travelers Indemnity Company (The) 3310-77 King Street West Box 225 Royal Trust Tower Toronto, ON M5K 1J3 Accident and Sickness, Aircraft, Automobile, Boiler and Machinery, Fidelity, General Liability, Hail, Marine, Property, Surety

Travelers Insurance Company (The) 1145 Nicholson Road Unit 2 Newmarket, ON L3Y 7V1 Discontinuing - To allow its existing contracts to run to maturity, to collect premiums and pay claims but not to undertake or renew contracts of insurance in the Province of Alberta

UAP-New Rotterdam Insurance Company N.V. 2206 Eglinton Avenue East Scarborough, ON M1L 4S8 Discontinuing - To allow its existing contracts to run to maturity, to collect premiums and pay claims but not to undertake or renew contracts of insurance in the Province of Alberta

Ukrainian Fraternal Society of Canada 235 McGregor Street Winnipeg, MB R2W 4W5 Life, Accident and Sickness - To the extent authorized by its Articles of Incorporation, Constitution and by-laws $\,$

Name and Address

Classes of Insurance

Ukrainian Mutual Benefit Association of Saint Nicholas of Canada

804 Selkirk Avenue Winnipeg, MB R2W 2N6 Life - To the extent authorized by its Articles of Incorporation,

Constitution and by-laws

Ukrainian National Association Inc.

Suite 406 2800 - 14th Avenue Markham, ON L3R 0E4

Life, Accident and Sickness - To the extent authorized by its Articles of

Incorporation, Constitution and by-laws

Unifund Assurance Company

95 Elizabeth Avenue St. John's, NF A1B 1R7 Accident and Sickness, Automobile, Liability, Property

United American Insurance Company 130 Adelaide Street West Suite 2800

Toronto, ON M5H 3P5

Accident and Sickness, Life

Unity Life of Canada 112 St. Clair Avenue West

Toronto, ON M4V 2Y3

Accident and Sickness, Life

Utica Mutual Insurance Company 1145 Nicholson Road Unit #2 Newmarket, ON L3Y 9C3

Automobile, Boiler & Machinery, Fidelity, Liability, Property

Virginia Surety Company, Inc. Markham, ON L3R 0X3

7300 Warden Avenue Suite 300

Automobile, Boiler & Machinery, Liability, Property

Waterloo Insurance Company 111 Westmount Road South P.O. Box 2000

Waterloo, ON N2J 4S4

Automobile, General Liability, Property

Wawanesa Life Insurance Company 9th Floor - 191 Broadway Avenue

Winnipeg, MB R3C 3P1

Accident and Sickness, Life

Wawanesa Mutual Insurance Company (The)

191 Broadway Avenue Winnipeg, MB R3C 3P1 Automobile, Boiler & Machinery, Fidelity, General Liability, Marine, Property, Surety, Fire, Accident and Sickness

Western Agricultural Insurance Corporation

339 Main Street North Moose Jaw, SK S6H 0W2 Hail

Western Assurance Company 10 Wellington Street East

Toronto, ON M5E 1L5

Aircraft, Automobile, Boiler & Machinery, Fidelity, General Liability, Hail, Marine, Property, Surety

Western Reciprocal Group

260 Inglenook Road Headingley, MB R4H 1C8 Property

Name and Address

Classes of Insurance

Western Surety Company Box 527 2000 - 1874 Scarth Regina, SK S4P 2G8

Fidelity, Surety

Women's Life Insurance Society P.O. Box 234

Life - To the extent authorized by its Articles of Incorporation,

Constitution and by-laws

Sarnia, ON N7T 7H9

Disability, Life - To the extent authorized by its Articles of Incorporation,

Constitution and by-laws

Workers Benevolent Association of Canada 595 Pritchard Avenue Winnipeg, MB R2W 2K4

XL Insurance Company Limited Accident and Sickness, Boiler & Machinery, Liability, Property, Surety, Automobile

1075 Bay Street, 10th Floor Toronto, ON M5S 2B1

> Accident and Sickness, Aircraft, Automobile, Fidelity, Hail, Liability, Property, Surety - limited to the business of reinsurance

XL Reinsurance America Inc. 1400 Blair Place Suite 500 Ottawa, ON K1J 9B8

Automobile, Credit, Fidelity, Liability, Marine, Property, Surety

York Fire & Casualty Insurance Company 201, 5310 Explorer Drive Mississauga, ON L4W 5H8

Zenith Insurance Company Automobile, Liability, Property, Accident and Sickness

105 Adelaide Street West Toronto, ON M5H 1P9

Accident and Sickness, Aircraft, Automobile, Boiler and Machinery, **Zurich Insurance Company** 400 University Avenue 25th Floor Fidelity, General Liability, Marine, Property, Surety, Vehicle Warranty, Toronto, ON M5G 1S7

Credit

Alberta Motor Association Insurance Company

Head Office - Edmonton, AB

Incorporated -1974

Commenced Business in Alberta - 1974

Licensed in the Provinces of Alberta, Manitoba, British Columbia, Saskatchewan and Ontario

Officers

D. Smitten	President, Chief Executive Officer, Secretary
D. Creighton	Chief Financial Officer

Directors

Peace River, Alberta
Medicine Hat, Alberta
Calgary, Alberta
Calgary, Alberta
Valleyview, Alberta
Calgary, Alberta
Lethbridge, Alberta
Lethbridge, Alberta
Rocky Mountain House
Edmonton, Alberta
Medicine Hat, Alberta
Edmonton, Alberta
Calgary, Alberta
Red Deer, Alberta

Auditors

PricewaterhouseCooper, LLP

Alberta Motor Association Insurance Company Statements for the Year Ended December 31, 2003

Balance Sheet

	Current Year 2003 (\$000)	Restated Prior Year 2002 (\$000)
Assets		
Cash	21,524	17,110
Investment income due and accrued	1,279	965
Investments		
Bonds and Debentures	126,341	103,819
Mortgage Loans	46,791	21,124
Preferred Shares	6,979	14,226
Common Shares	63,780	70,307
Other Investments	13,851	18,911
Total Investments	257,742	228,437
Receivables		
Agents and Brokers	92	222
Policyholders	0	13,618
Installment Premiums	27,821	9,862
Other Insurers	968	409
Facility Association and the PRR	10,725	5,815
Subsidiaries and Affiliates	0	0
Income Taxes	0	7,102
Other Receivables	113	89
Recoverable from Reinsurers		
Unearned Premiums	4,742	3,963
Unpaid Claims and Adjustment Expenses	15,151	12,506
Deferred Policy Acquisition Expenses	8,260	6,868
Future Income Taxes	112	0
Other Assets	2,049	1,797
TOTAL ASSETS	350,578	308,713

Alberta Motor Association Insurance Company Statements for the Year Ended December 31, 2003

Balance Sheet (continued)

	Current Year 2003 (\$000)	Restated Prior Year 2002 (\$000)
Liabilities		
Borrowed Money and Accrued Interest	23,575	9,052
Payables		
Policyholders	168	147
Other Insurers	1,916	1,689
Subsidiaries and Affiliates	215	1,003
Expenses due and accrued	2,021	1,089
Income taxes due and accrued	6.637	0
Other Taxes due and accrued	8,729	7,527
Unearned Premiums	66,601	55,130
Unpaid Claims and Adjustment Expenses	155,399	146,192
Unearned Commissions	1,115	893
Future Income Taxes	1,404	1,177
Other Liabilities	0	2,713
Total Liabilities	267,780	226,612
Equity		
Reserves	0	6,003
Capital Stock issued and paid	4,000	4,000
Retained Earnings	78,798	72,098
Total Equity	82,798	82,101
TOTAL LIABILITIES AND EQUITY	350,578	308,713

Alberta Motor Association Insurance Company Statements for the Year Ended December 31, 2003

Statement of Income

Statement of Income	Current Year 2003 (\$000)	Restated Prior Year 2002 (\$000)
Underwriting Operations Premiums Written		
Direct Reinsurance Ceded	161,847 21,190	130,706 11,975
Net Premiums Written Decrease (increase) in Net Unearned Premiums	140,657 (10,692)	118,731 (9,051)
Net Premiums Earned Service Charges	129,965 3,378	109,680 2,852
Total Underwriting Revenue	133,343	112,532
Net Claims and Adjustment Expenses	98,066	96,213
Acquisition Expenses Commissions Taxes General Expenses	11,767 4,426 11,422	10,659 3,633 9,255
Total Claims and Expenses	125,681	119,760
Underwriting Income (Loss)	7,662	(7,228)
Investment Operations Income Recognized Gains (losses) Expenses	10,332 306 1,696	10,749 (6,329) 1,620
Net Investment Income	8,942	2,800
Other Revenue and Expenses Other Revenue	426	259
Income (Loss) before Income Taxes and Extraordinary Items	17,030	(4,169)
Income Taxes Current Future	6,901 (728)	(4,751) 2,039
Total Income Taxes	6,173	(2,712)
NET INCOME (LOSS) FOR THE YEAR	10,857	(1,457)

Alberta Motor Association Insurance Company Statements for the Year Ended December 31, 2003

	Current Year 2003 (\$000)	Restated Prior Year 2002 (\$000)
Balance at beginning of year	72,098	72,578
Prior Period Adjustment	6,003	0
Net income (loss) for the year	10,857	(1,457)
Dividends declared to shareholders	10,160	160
Decrease (Increase) in Reserves Required	0	1,137
Net increase (decrease) in retained earnings during the year	697	(480)
Balance at end of year	78,798	72,098

First Canadian Insurance Corporation

Head Office - Edmonton, AB

Incorporated - 1987

Commenced business in Alberta - 1988

Licensed in all Provinces, and in the Yukon and North West Territories

Officers

D. A. Wheaton President
W.G. Wheaton Vice President

D. D. McCurchi Chief Financial (

R. D. McCurdy Chief Financial Officer

R. W. Code Secretary

Directors

D. A. Wheaton Edmonton, Alberta
D. H. Wheaton Edmonton, Alberta

D. J. Wheaton Victoria, British Columbia

D. K. Welliver Edmonton, Alberta
D. M. Erker Edmonton, Alberta

S. D. Laird Naniamo, British Columbia

W. G. Wheaton
D. C. Brown
Fickering, Ontario
K. Ward
Toronto, Ontario

Auditors

Deloitte & Touche, LLP

First Canadian Insurance Corporation Statements for the Year Ended December 31, 2003

	Current Year 2003 (\$000)	Restated Prior Year 2002 (\$000)
Assets		
Cash	31,600	4,091
Short Term Investments	11,350	0
Accrued Investment Income	1,097	1,161
Accounts Receivable	7,008	6,904
Bonds and Debentures	2,366	3,732
Preferred and Common Shares	78,716	101,420
Other loans and invested assets	3,882	0
Goodwill and Other Assets	2,477	849
TOTAL ASSETS	138,496	118,157
Liabilities		
Net Actuarial Liabilities Under Insurance Policies	23,606	21,272
Other Insurance Policy and Contract Liabilities	43,360	35,700
Accounts Payable	12,419	12,687
Other Liabilities	1,286	1,298
Deferred Income Taxes	9,900	8,500
Total Liabilities	90,571	79,457
Charabaldara! Equity		
Shareholders' Equity Capital Stock	38,000	38,000
Contributed Surplus	30,000	38,000
Retained Earnings	9,925	700
Total Shareholders' Equity	47,925	38,700
	,===	23,: 33
TOTAL LIABILITIES AND EQUITY	138,496	118,157

First Canadian Insurance Corporation Statements for the Year Ended December 31, 2003

Statement of Income

Statement of income	Current Year 2003 (\$000)	Restated Prior Year 2002 (\$000)
Revenue		
Insurance Premiums	43,780	40,239
Net Investment Income	4,762	3,927
Other Revenue	5,819	5,466
Total Revenue	54,361	49,632
Policy Benefits and Expenses Policyholder Benefits		
Claims	5,893	5,080
Other	373	130
Net Changes to Policy Liabilities - Insurance	2,334	3,112
Commissions	18,925	17,341
Interest Expense	0	550
General Expenses and Taxes (excl. income taxes)	15,919	14,233
Total Benefits and Expenses	43,444	40,446
Net Income Before Income Tax	10,917	9,186
Provision for Income Taxes		
Current	292	278
Future	1,400	740
NET INCOME	9,225	8,168

First Canadian Insurance Corporation Statements for the Year Ended December 31, 2003

	Current Year 2003 (\$000)	Restated Prior Year 2002 (\$000)
Balance at beginning of year	700	5,532
Net income Dividend to shareholders	9,225 0	8,168 13,000
Balance at end of year	9,925	700_

Innovative Insurance Corporation

Head Office - Edmonton, AB Incorporated January 4, 2001 Commenced business in Alberta - 2001 Licensed in British Columbia, Alberta, Ontario, New Brunswick, Nova Scotia

Officers

D.B. Luckwell President/Chief Executive Officer Chief Financial Officer/Secretary

Directors

F. Easton
L. Burke
Calgary, Alberta
T. Jones
St. Albert, Alberta
L. Lafontaine
L. Mackie
B. Sideroff
J. Wilkie
Sherwood Park, Alberta
Calgary, Alberta
Beaverlodge, Alberta
St. Albert, Alberta

Auditors

Kouri Berezan Heinrichs, C.A.

(\$000)	
Acceta	
Assets Cash 41	22
	22
Investment Income 27	22
Investments	
Term Deposits 50	50
	,359
Preferred shares 162	62
Common Shares 118	154
Other Investment 753	799
Total Investments 3,295 3,	,424
Receivables	
Agents and Brokers 112	176
Affiliates 335	40
Income Taxes 3	34
income taxes	34
Deferred Policy Acquisition Expense 537	456
Other Assets 45	68
TOTAL ASSETS 4,395 4,	,242

Balance Sheet (continued)

	Current Year 2003 (\$000)	Restated Prior Year 2002 (\$000)
Liabilities		
Expense due and accrued	23	25
Income taxes due and accrued	0	0
Other taxes due and accrued	49	32
Unearned premiums	1,193	1,060
Unpaid Claims and Adjustment Expense	116	123
Other liabilities	0	0
Total Liabilities	1,381	1,240
Equity		
Shares Issued	3,036	3,036
Retained Earnings	(22)	(34)
Total Equity	3,014	3,002
TOTAL LIABILITIES AND EQUITY	4,395	4,242

Statement of Income

Statement of income	Current Year 2003 (\$000)	Restated Prior Year 2002 (\$000)
Underwriting Operations		
Premiums Written	2.700	0.400
Direct Net Premiums Written	2,798 2,798	2,122 2,122
Decrease (increased) in Net Unearned Premiums	(133)	321
Net Premiums Earned	2,665	2,443
Total Underwriting Revenue	2,665	2,443
Net Claims and adjustment expense	1,448	1,293
Acquisition Expense		
Commissions	1,159	1,121
Taxes	80	73
General Expenses	98	173
Total Claims and Expenses	2,785	2,660
Premium Deficiency Adjustments	0	28
Underwriting Income (Loss)	(120)	(245)
Investment Operations		
Income	152	160
Recognized Gains (Losses)	(5)	(10)
Expense	14	15
Net Investment Income	133	135_
Other Revenue and Expense		
Income (Loss) Before Taxes and Extraordinary Items Income Taxes	13	(110)
Current	1	(22)
Future	0	0
Total Income Taxes	1	(22)
NET INCOME (LOSS) FOR THE YEAR	12	(88)

	Current Year 2003 (\$000)	Restated Prior Year 2002 (\$000)
Balance at beginning of year	(34)	(34)
Net income (loss) for the year Net increase (decrease) in Retained Earnings during the year	12 12	(88) (88)
Balance at end of year	(22)	(34)

Mennonite Mutual Insurance Co. (Alberta) Ltd.

Head Office - Calgary, AB Incorporated - 1960 Commenced business in Alberta - 1961 Licensed in the Province of Alberta Only

Officers

S. Rempel	Chairman
M . Klassen	Vice Chairman
C. Quapp	Treasurer

Directors

Grande Priarie, Alberta
LaCrete, Alberta
Spruce Grove, Alberta
Vauxhall, Alberta
Calgary, Alberta
Calgary, Alberta
Bluffton, Alberta
LaCrete, Alberta
Linden, Alberta

Auditors

Retzlaff & Wong, CA

	Current Year 2003 (\$000)	Restated Prior Year 2002 (\$000)
Assets		
Cash	0	180
Investment income due and accrued	58	64
Investments		
Term deposits	400	400
Bonds and Debenture	4,875	4,246
Mortgage Loans	0	3
Other investments	1,352	1,446
Total Investments	6,627	6,095
Receivables		
Policyholders	65	33
Other Insurers	12	71
Income Taxes	26	0
Recoverable from Reinsurers		
Unpaid Claims and Adjustment Expenses	17	19
Future Income Taxes	59	26
Other Assets	75	56
TOTAL ASSETS	6,939	6,544

	Current Year 2003 (\$000)	Restated Prior Year 2002 (\$000)
Liabilities		
Overdraft	155	0
Payables		
Other Insurers	0	54
Expenses due and accrued	104	86
Income Taxes due and accrued	0	36
Unearned Premiums	225	90
Unpaid Claims and Adjustment Expenses	310	192
Total Liabilities	794	458
Equity		
Retained Earnings	6,145	6,086
Total Equity	6,145	6,086
TOTAL LIABILITIES AND EQUITY	6,939	6,544

Statement of Income

Statement of Income	Current Year 2003 (\$000)	Restated Prior Year 2002 (\$000)
Underwriting Operations		
Premiums Written Direct Reinsurance Ceded	2,174 307	1,715 225
Net Premiums Written Decrease (increase) in Net Unearned Premiums	1,867 (135)	1,490 (39)
Net Premiums Earned	1,732	1,451
Total Underwriting Revenue	1,732	1,451
Net Claims and Adjustment Expenses	1,258	575
Acquisition Expenses Commissions Taxes	1 66	(40) 52
General Expenses	703	677
Total Claims and Expenses	2,028	1,264
Underwriting Income (Loss)	(296)	187
Investment Operations Income	359	297
Recognized Gains (losses)	(1)	20
Net Investment Income	358	317
Income (Loss) before Income Taxes and Extraordinary Items	62	504
Income Taxes Current Deferred/Future	22 (19)	62 1
Total Income Taxes	3	63
NET INCOME (LOSS) FOR THE YEAR	59	441

	Current Year 2003 (\$000)	Restated Prior Year 2002 (\$000)
Balance at beginning of year	6,085	5,644
Net income (loss) for the year	59	441
Net increase (decrease) in retained earnings surplus during the year	59	441
Balance at end of year	6,144	6,085

Millenium Insurance Corporation

Head Office -Edmonton, AB Incorporated -1998 Commenced business in Alberta - 2000 Licensed in Alberta, British Columbia and Saskatchewan

Officers

W.G. Wheaton President and Chief Executive Officer R.D. McCurdy Chief Financial Officer

R.W. Code Secretary

Directors

D. BrownD. ErkerPickering, OntarioEdmonton, Alberta

S. Laird Nanaimo, British Columbia

K. WardD. A. WheatonD. H. WheatonEdmonton, AlbertaEdmonton, Alberta

D. J. Wheaton Victoria, British Columbia

Auditors

Deloitte & Touche, LLP

	Current Year 2003 (\$000)	Restated Prior Year 2002 (\$000)
Assets		
Cash	3,439	3,668
Investment income due and accrued	124	136
Investments		
Term Deposits	1,050	1,050
Preferred Shares	17,989	17,092
Total Investments	19,039	18,142
Receivables		
Policyholders	107	173
Installment Premiums	3,016	1,325
Other Insurers	0	2,202
Other Receivables	43	0
Recoverable from Reinsurers		
Unearned Premiums	0	0
Unpaid Claims and Adjustment Expenses	183	163
Deferred Policy Expense	218	1,185
Future Income Taxes	299	690
Other Assets	1,881	185
Total Assets	28,349	27,889

	Current Year 2003 (\$000)	Restated Prior Year 2002 (\$000)
Liabilities		
Payables		
Other Insurers	35	0
Unearned Premiums	507	416
Unpaid Claims and Adjustment Expenses	13,943	17,258
Unearned Commissions	1,925	1,186
Other Liabilities	988	589
Total Liabilities	17,398	19,449
Equity		
Capital Stock issued and paid	7,500	7,500
Retained Earnings	3,451	940
Total Equity	10,951	8,440
TOTAL LIABILITIES AND EQUITY	28,349	27,889

Statem	ent	of	Inco	me
Otatoni	CIIL	VI.		/IIIC

Statement of Income	Current Year 2003 (\$000)	Restated Prior Year 2002 (\$000)
Underwriting Operations Premiums Written		
Direct Reinsurance Assumed Reinsurance Ceded	19,920 (8) 336	13,367 3,766 270
Net Premiums Written Decrease (increase) in Net Unearned Premiums	19,576 (3,896)	16,863 (4,150)
Net Premiums Earned Service Charges	15,680 (83)	12,713 (106)
Total Underwriting Revenue	15,597	12,607
Net Claims and Adjustment Expenses Acquisition Expenses	5,507	5,459
Commissions Taxes Other General Expenses	4,334 621 722 1,499	4,773 427 449 1,107
Total Claims and Expenses	12,683	12,215
Underwriting Income (Loss)	2,914	392
Investment Operations Income Recognized Gains (Losses)	1,032 (76)	497 (13)
Net Investment Income	956	484
Other Revenue and Expenses	(422)	(304)
Income (Loss) before Income Taxes and Extraordinary Income Taxes	3,448	572
Current Income Taxes Future	546 391	449 (690)
Total Income Taxes	937	(241)
NET INCOME (LOSS) FOR THE YEAR	2,511	813

	Current Year 2003 (\$000)	Restated Prior Year 2002 (\$000)
Balance at beginning of year	940	(239)
Prior period adjustments Net income (loss) for the year	_ 2,511	366 813
Net increase (decrease) in Retained Earnings	2,511	813
Balance at end of year	3,451	940

Peace Hills General Insurance Company

Head Office - Edmonton, Alberta

Incorporated - 1957

Commenced business in Alberta - 1957

Licensed in the Provinces of Alberta, Manitoba, British Columbia, and Saskatchewan, North West Territories, Yukon and Nunavut

Officers

D. Strashok President, Chief Executive Officer

T. Swampy Secretary

P. Buffalo Chairperson of the Board

Directors

V. Bruno	Hobbema, Alberta
V. Buffalo	Hobbema, Alberta
P. Buffalo	Hobbema, Alberta
J. Crier	Hobbema, Alberta
B. Kordyback	Edmonton, Alberta
J. Koziak	Edmonton, Alberta
D. Leonard	Edmonton, Alberta
W. Lightning	Hobbema, Alberta
F. Luby	Edmonton, Alberta
I. Nepoose	Hobbema, Alberta
L. Saddleback	Hobbema, Alberta
D. Strashok	Edmonton, Alberta
T. Swampy	Hobbema, Alberta
J. Szumlas	Edmonton, Alberta
M. Yellowbird	Hobbema, Alberta

Auditors

KPMG, LLP

	Current Year 2003 (\$000)	Restated Prior Year 2002 (\$000)
Assets		
Cash	9,482	11,733
Investment income due and accrued	330	343
Investments		
Term deposits	0	50
Bonds and Debentures	36,987	27,851
Common Shares	29,041	26,220
Real Estate	2,290	2,222
Total Investments	68,318	56,343
Receivables		
Agents and Brokers	4,466	4,128
Installment Premiums	16,028	15,692
Other Insurers	1,094	120
Facility Association and the PRR	8,186	4,468
Income Taxes	0	808
Other Receivables	1,221	1,310
Recoverable from Reinsurers		
Unearned Premiums	15,580	13,857
Unpaid Claims and Adjustment Expenses	30,038	28,281
Real Estate for Insurer's Own Use	1,689	1,833
Deferred Policy Acquisition Expenses	11,026	9,747
Future Income Taxes	2,080	977
Other Assets	922	693
TOTAL ASSETS	170,460	150,333

	Current Year 2003 (\$000)	Restated Prior Year 2002 (\$000)
Liabilities		
Payables		
Agents and Brokers	1,901	1,058
Other Insurers	1,097	730
Expenses due and accrued	271	310
Income Taxes due and accrued	4,041	
Other Taxes due and accrued	3,079	2,793
Encumbrances on Real Estate	2,766	2,929
Unearned Premiums	49,366	44,590
Unpaid Claims and Adjustment Expenses	80,057	75,982
Unearned Commissions	3,848	3,052
Other Liabilities	2,958	2,195
Total Liabilities	149,384	133,639
Equity		
Capital Stock issued and paid	2,000	2,000
Contributed Surplus	9,362	9,362
Retained Earnings	9,714	5,332
Total Equity	21,076	16,694
TOTAL LIABILITIES AND EQUITY	170,460	150,033

Statement of Income

Statement of income	Current Year 2003 (\$000)	Restated Prior Year 2002 (\$000)
Underwriting Operations		
Premiums Written Direct Reinsurance Ceded	106,172 38,967	96,381 34,571
Net Premiums Written Decrease (increase) in Net Unearned Premiums	67,205 (3,053)	61,810 (3,411)
Net Premiums Earned Service Charges	64,152	58,399 1,311
Total Underwriting Revenue	65,076	59,710
Net Claims and Adjustment Expenses	38,347	42,201
Acquisition Expenses Commissions Taxes Other General Expenses	8,949 3,171 (181) 10,277	7,480 2,771 (139) 8,698
Total Claims and Expenses	60,563	61,011
Underwriting Income (Loss)	4,513	(1,301)
Investment Operations Income Recognized Gains (losses) Expenses	2,525 279 215	2,800 704 192
Net Investment Income	2,589	3,312
Other Revenue and Expenses Share of Net Income (Loss) of Subsidiaries and Affiliates Other Revenue Less from fluctuations in Foreign Exchange Rates Income (Loss) before Income Taxes and Extraordinary Items Income Taxes Current Future	(417) 384 (172) 6,897 3,619 (1,104)	(220) 272 2,063 193 706
Total Income Taxes	2,515	899
NET INCOME (LOSS) FOR THE YEAR	4,382	1,164

	Current Year 2003 (\$000)	Restated Prior Year 2002 (\$000)
Balance at beginning of year	5,332	3,292
Prior Period Adjustments Net income (loss) for the year Dividend declared	4,382 0	926 1,164 50
Net increase (decrease) in retained earnings	4,382	1,114
Balance at end of year	9,714	4,301

Trans Global Insurance Company

Head Office -Edmonton, AB Incorporated -1997 Commenced business in Alberta - January 1, 1999 Licensed in all Provinces and Territories with the exception of Quebec

Officers

R. Barbaro	President, Chief Executive Officer
J. Roczkowsky	Chief Financial Officer
R. Butler	Secretary

Directors

G. Campbell	Edmonton, Alberta
J. Butler	Edmonton, Alberta
R. Barbaro	Toronto, Ontario
W. Comrie	Edmonton, Alberta
R. Innes	Edmonton, Alberta
R. Tweddle	Edmonton, Alberta
A. Swyripa	Edmonton, Alberta
B. Saville	Edmonton, Alberta

Auditors

Deloitte & Touche, LLP

	Current Year 2003 (\$000)	Restated Prior Year 2002 (\$000)
Assets		
Cash	167	245
Investment income due and accrued	3	3
Investments		
Term deposits	2,713	947
Bonds and Debenture	377	383
Preferred Shares	9,177	6,434
Common Shares	3,121	639
Total Investments	15,388	8,403
Receivables		
Policyholders	1,504	1,680
Subsidiaries and Affiliates	38	9
Future Income	222	94
Taxes Other Assets	13	16
TOTAL ASSETS	17,335	10,450

	Current Year 2003 (\$000)	Restated Prior Year 2002 (\$000)
Liabilities		
Payables		
Subsidiaries and Affiliates	63	20
Expenses due and accrued	8,264	158
Income Taxes due and accrued	406	383
Other Taxes due and accrued	131	253
Unearned Premiums	318	454
Unpaid Claims and Adjustment Expenses	617	751
Future Income Taxes	8	0
Total Liabilities	9,807	2,019
Equity		
Shares issued and paid	4,000	4,000
Contributed Surplus	1,000	1,000
Retained Earnings	2,528	3,431
Total Equity	7,528	8,431
TOTAL LIABILITIES AND EQUITY	17,335	10,450

Statement of Income

Underwriting Operations Premiums Written Direct 9,353 9,119 Net Premiums Written Decrease (increase) in Net Unearned Premiums 136 (178) Net Premiums Earned 9,489 8,941 Total Underwriting Revenue 9,489 8,941 Net Claims and Adjustment Expenses 169 308 Acquisition Expenses 353 333 General Expenses 8,384 370 Total Claims and Expenses 8,906 1,011 Underwriting Income (Loss) 583 7,930 Investment Operations		Current Year 2003 (\$000)	Restated Prior Year 2002 (\$000)
Direct 9,353 9,119 Net Premiums Written Decrease (increase) in Net Unearned Premiums 136 (178) Net Premiums Earned 9,489 8,941 Total Underwriting Revenue 9,489 8,941 Net Claims and Adjustment Expenses 169 308 Acquisition Expenses 353 333 General Expenses 8,384 370 Total Claims and Expenses 8,906 1,011 Underwriting Income (Loss) 583 7,930 Investment Operations Income Recognized Gains Loses) 5 (71) Net Investment Income 436 241 Income (Loss) before Income Taxes and Extraordinary 1,019 8,171 Income Taxes Current Future 342 3,156 Future (120) (17) Total Income Taxes 222 3,139	<u> </u>		
Decrease (increase) in Net Unearned Premiums 136 (178) Net Premiums Earned 9,489 8,941 Total Underwriting Revenue 9,489 8,941 Net Claims and Adjustment Expenses 169 308 Acquisition Expenses 353 333 General Expenses 8,384 370 Total Claims and Expenses 8,906 1,011 Underwriting Income (Loss) 583 7,930 Investment Operations Income Recognized Gains Loses) 431 312 Recognized Gains Loses) 5 (71) Net Investment Income 436 241 Income (Loss) before Income Taxes and Extraordinary 1,019 8,171 Income Taxes 342 3,156 Current 342 3,156 Future (120) (17) Total Income Taxes 222 3,139		9,353	9,119
Total Underwriting Revenue 9,489 8,941 Net Claims and Adjustment Expenses 169 308 Acquisition Expenses 353 333 General Expenses 8,384 370 Total Claims and Expenses 8,906 1,011 Underwriting Income (Loss) 583 7,930 Investment Operations		•	•
Net Claims and Adjustment Expenses 169 308 Acquisition Expenses 353 333 Taxes 353 333 General Expenses 8,384 370 Total Claims and Expenses 8,906 1,011 Underwriting Income (Loss) 583 7,930 Investment Operations 431 312 Recognized Gains Loses) 5 (71) Net Investment Income 436 241 Income (Loss) before Income Taxes and Extraordinary 1,019 8,171 Income Taxes 342 3,156 Future (120) (17) Total Income Taxes 222 3,139	Net Premiums Earned	9,489	8,941
Acquisition Expenses Taxes 353 333 General Expenses 8,384 370 Total Claims and Expenses 8,906 1,011 Underwriting Income (Loss) 583 7,930 Investment Operations 431 312 Recognized Gains Loses) 5 (71) Net Investment Income 436 241 Income (Loss) before Income Taxes and Extraordinary 1,019 8,171 Income Taxes 342 3,156 Future (120) (17) Total Income Taxes 222 3,139	Total Underwriting Revenue	9,489	8,941
Taxes 353 333 General Expenses 8,384 370 Total Claims and Expenses 8,906 1,011 Underwriting Income (Loss) 583 7,930 Investment Operations	Net Claims and Adjustment Expenses	169	308
Underwriting Income (Loss) 583 7,930 Investment Operations 312 312 Recognized Gains Loses) 5 (71) Net Investment Income 436 241 Income (Loss) before Income Taxes and Extraordinary 1,019 8,171 Income Taxes 2 3,156 Future (120) (17) Total Income Taxes 222 3,139	Taxes		
Investment Operations 431 312 Recognized Gains Loses) 5 (71) Net Investment Income 436 241 Income (Loss) before Income Taxes and Extraordinary 1,019 8,171 Income Taxes 2 3,156 Future (120) (17) Total Income Taxes 222 3,139	Total Claims and Expenses	8,906	1,011
Income 431 312 Recognized Gains Loses) 5 (71) Net Investment Income 436 241 Income (Loss) before Income Taxes and Extraordinary 1,019 8,171 Income Taxes 342 3,156 Future (120) (17) Total Income Taxes 222 3,139	Underwriting Income (Loss)	583	7,930
Income (Loss) before Income Taxes and Extraordinary 1,019 8,171 Income Taxes 342 3,156 Future (120) (17) Total Income Taxes 222 3,139	Income Recognized Gains Loses)	5	(71)
Income Taxes Current 342 3,156 Future (120) (17) Total Income Taxes 222 3,139	Net Investment Income	436	241
Current 342 3,156 Future (120) (17) Total Income Taxes 222 3,139	Income (Loss) before Income Taxes and Extraordinary	1,019	8,171
· · · · · · · · · · · · · · · · · · ·	Current		•
NET INCOME (LOSS) FOR THE YEAR 797 5,032	Total Income Taxes	222	3,139
	NET INCOME (LOSS) FOR THE YEAR	797	5,032

	Current Year 2003 (\$000)	Restated Prior Year 2002 (\$000)
Balance at beginning of year	3,431	2,280
Net income (loss) for the year	797	5,032
Dividend declared to shareholder	1,700	3,975
Decrease (Increase) in Reserves Required		94
Net increase (decrease) in earned surplus during the year	(903)	1,151
Balance at end of year	2,528	3,431

Trans Global Life Insurance Company

Head Office - Edmonton, AB

Incorporated 1997

Commenced business in Alberta - January 1, 1999

Licensed in all provinces and territories with the exception of Quebec

Officers

R. Barbaro	President & Chief Executive Officer
J. R. Roczkowsky	Senior Vice-President, Operations & Finance
R. J. Butler	Secretary

Directors

R. Barbaro	Toronto, Ontario
R. J. Butler	Edmonton, Alberta
G. Campbell	Edmonton, Alberta
W. H. Comrie	Edmonton, Alberta
R. B. Innes	Edmonton, Alberta
A. L. Swyripa	Edmonton, Alberta
B. Saville	Edmonton, Alberta
R. Tweddle	Edmonton, Alberta

Auditors

Deloitte & Touche, LLP

	Current Year 2003 (\$000)	Restated Prior Year 2002 (\$000)
Assets	60	F00
Cash Short Term Investments	69 1 1 1 5	508 100
Accrued Investment Income	1,145 3	100
Accounts Receivable	680	313
Bonds and Debentures	378	384
Preferred and Common Shares	7,870	6,259
Future Income Taxes	139	0
TOTAL ASSETS	10,284	7,565
Net Actuarial Liabilities Under Insurance Policies and Other Insurance Policy and Contract Liabilities Accounts Payable Other Liabilities Other Insurance Policy and Contract Liabilities Accounts Payable Net Deferred Gains (Losses) on Disposal of Portfolio Investments Future Income Taxes	144 1,101 2,038 217 1,101 2,038 (108) 45	85 626 25 85 626 25 (125) 20
Total Liabilities	3,437	716
Shareholders Equity Shares Issued Contributed Surplus Retained Earnings	5,000 1,000 847	5,000 1,000 849
Total Shareholders' Equity	6,847	6,849
TOTAL LIABILITIES AND EQUITY	10,284	7,565

Statement of Income

	Current Year 2003 (\$000)	Restated Prior Year 2002 (\$000)
Revenue		
Insurance Premiums	3,244	1,702
Net Investment Income	305	285
Total Revenue	3,549	1,987
Policy Benefits and Expenses Policyholder Benefits Claims Net Changes to Policy Liabilities - Insurance	793 59	350 34
General Expenses and Taxes (excl. income taxes)	2,284	200
Total Benefits and Expenses	3,136	584
Net Income Before Income Tax	413	1,403
Provision for Income Taxes		
Current	179	366
Future	(114)	92
NET INCOME	348	945

	Current Year 2003 (\$000)	Restated Prior Year 2002 (\$000)
Balance at beginning of year	849	564
Net income (loss) for the year Dividends to Shareholders	348 350	945 660
Balance at end of year	847	849

Abstract of The Returns of Companies Transacting LIFE INSURANCE - DIRECT PREMIUMS WRITTEN in the Province of Alberta - 2003

Name of Company	Insurance Premiums			Consideration for Annuities			
	Ordinary \$'000	Group \$'000	Total \$'000	Ordinary \$'000	Group \$'000	Total \$'000	Grand Total \$'000
Aetna Life Insurance Company	2	34	36	_	_	_	36
AIG Life Insurance Company of Canada	18,515	1,851	20,366	172	1,454	1,626	21,992
Allianz Life Insurance Company of North America	-	355	355			-	355
American Bankers Life Assurance Company of Florida	324	17,868	18,192	_	_	_	18,192
American Health and Life Insurance Company	41	3,232	3,273	_	_	_	3,273
American Income Life Insurance Company	4,754	_	4,754	_	_	_	4,754
Assumption Mutual Life Insurance Company	29	9	38	3	_	3	41
AXA Assurance Inc.	10	_	10	_	_	_	10
AXA Equitable Life Insurance Company	3	_	3	_	_	_	3
Bankers Life Insurance Company							
O/A National Fidelity Life Insurance Company	1	_	1	_	_	_	1
Blue Cross Life Insurance Company of Canada	51	5,078	5,129	_	_	_	5,129
BMO Life Insurance Company	52	614	666	_	-	_	666
Canada Life Assurance Company (The)	83,007	91,043	174,050	13,410	10,810	24,220	198,270
Canadian Premier Life Insurance Company	_	8,770	8,770	_	_	_	8,770
Canassurance General Insurance Company Inc.	96	_	96	_	_	_	96
CIBC Life Insurance Company Limited	749	_	749	_	_	_	749
CIGNA Life Insurance Company of Canada	_	557	557	_	_	_	557
Combined Insurance Company of America	29	1	30	_	_	_	30
Connecticut General Life Insurance Company	78	-	78	_	-	_	78
CT Financial Assurance Company	96	_	96	_	_	_	96
Cumis Life Insurance Company	476	12,556	13,032	_	1,383	1,383	14,415
CUNA Mutual Insurance Society	29	-	29	1	-	1	30
Desjardins Financial Security Life Assurance Company	-	-	0	2,195	1,095	3,290	3,290
Empire Life Insurance Company (The)	11,178	634	11,812	6,532	120	6,652	18,464
Equitable Life Insurance Company of Canada (The)	11,368	1,708	13,076	4,698	230	4,928	18,004
Forethought Life Insurance Company	19	_	19	_	441	441	460
Fortis Benefits Insurance Company	2,470	-	2,470	8	5,524	5,532	8,002
Gerber Life Insurance Company	161	-	161	-	-	_	161
Great-West Life Assurance Company (The)	45,444	53,506	98,950	6,695	3,040	9,735	108,685
Household Life Insurance Company	_	1,572	1,572	_	_	-	1,572
Independent Order of Foresters (The)	4,670	_	4,670	1,316	_	1,316	5,986
Industrial Alliance Insurance and Financial Services Inc.	371	403	774	261	2,602	2,863	3,637
Industrial-Alliance Pacific Life Insurance Company	20,410	11,278	31,688	7,031	-	7,031	38,719
John Hancock Life Insurance Company	2	_	2	_	_	-	2
Liberty Life Assurance Company of Boston	_	874	874	-	-	-	874

Abstract of The Returns of Companies Transacting LIFE INSURANCE - DIRECT PREMIUMS WRITTEN in the Province of Alberta - 2003

	In:	surance Pr	emiums	Considera	tion for Ar	nuities	
Name of Company	Ordinary \$'000	Group \$'000	Total \$'000	Ordinary \$'000	Group \$'000	Total \$'000	Grand Total \$'000
Life Insurance Company of North America		60	60	_	_		60
Life Investors Insurance Company of America		7,790	7,790	_	_	_	7,790
Lincoln Heritage Life Insurance Company		1,770	1,770	_			1,170
O/A Superior Life Insurance Company	41		41				41
London Life Insurance Company	116,752	_	116,752	10,254	23,710	33,964	150,716
Manufacturers Life Insurance Company (The)	97,677	35,213	132,890	77,563	13,052	90,615	223,505
Manulife Canada Ltd.	8,845	33,213	8,845	77,303	13,032	70,013	8,845
Maritime Life Assurance Company (The)	71,239	20,837	92,076	29,190	7,676	36,866	128,942
Massachusetts Mutual Life Insurance Company	2	20,037	2	27,170	7,070	30,000	2
MD Life Insurance Company	4,300		4,300	_	_		4,300
Metropolitan Life Insurance Company	51	327	378	_	_		378
MFC Insurance Company Limited	5,716	327	5,716	_		_	5,716
Minnesota Life Insurance Company	36	32	68	_	_	_	68
National Bank Life Insurance Company	23	288	311	_	_	_	311
National Life Assurance Company of Canada (The)	22,127	1,659	23,786	1,747	955	2,702	26,488
New York Life Insurance Company	52	517	569			2,702	569
Penncorp Life Insurance Company	1,618	5	1,623	19	_	19	1,642
Primerica Life Insurance Company of Canada	20,505	_	20,505	_	_	_	20,505
Provident Life and Accident Insurance Company	_	2,789	2,789	_	_	_	2,789
Prudential Insurance Company of America (The)	186	374	560	_	300	300	860
RBC Life Insurance Company	70,818	143	70,961	3,421	_	3,421	74,382
Reassure America Life Insurance Company	1	_	1	_	_	_	1
Reliable Life Insurance Company	1,024	_	1,024	_	_	_	1,024
SSQ Life Insurance Company Inc.	_	187	187	_	2	2	189
Standard Life Assurance Company (The)	20,986	4,823	25,809	54,690	37,530	92,220	118,029
State Farm Life Insurance Company (The)	4,641	49	4,690	941		941	5,631
Sun Life Assurance Company of Canada	177,636	97,335	274,971	60,899	33,584	94,483	369,454
TD Life Insurance Company	770	99	869	_		_	869
Trans Global Life Insurance Company	_	184	184	_	_	_	184
Transamerica Life Canada	53,479	_	53,479	3,492	_	3,492	56,971
Ukrainian Fraternal Society of Canada	11	_	11		_		11
United American Insurance Company	53	_	53	_	_	_	53
Unity Life of Canada	979	342	1,321	3	5,903	5,906	7,227
Wawanesa Life Insurance Company	5,638	560	6,198	4,938		4,938	11,136
Western Life Assurance Company	1,532	281	1,813	_	_	_	1,813
	891,173	385,837	1,277,010	289,479	149,411	438,890	1,715,900

Abstract of The Returns of Companies Transacting LIFE INSURANCE - DIRECT CLAIMS INCLUDING DIVIDENDS in the Province of Alberta - 2003

						T		
Name of Company		Death Claims \$'000	Disability Claims \$'000	Matured Endowment \$'000	Annuity Payments \$'000	Surrender Values \$'000	Dividends	Grand Total \$'000
Aetna Life Insurance Company	INSURANCE ANNUITY	137	_ _ _	- -	- -	_ _	2 -	139 -
	TOTAL	137	-	_	-	_	2	139
AIG Life Insurance Company of Canada	INSURANCE ANNUITY	5,153 3	- -	19 -	- 1,211	375 134	74 6	5,621 1,354
	TOTAL	1,156	-	19	1,211	509	80	6,975
Allianz Life Insurance Company of North America	INSURANCE ANNUITY	170 113	- -	_ _	- -	-	-	170 113
	TOTAL	283	-	-	-	_	-	283
American Bankers Life Assurance Company of Florida	INSURANCE ANNUITY	1,779 –	- -	- -	-	- -	-	1,779 -
	TOTAL	1,779	-	-	-	_	-	1,779
American Health and Life Insurance Company	INSURANCE ANNUITY	396 -	- -	- -	-	-	-	396 -
	TOTAL	396	-	-	-	_	-	396
American Income Life Insurance Company	INSURANCE ANNUITY	476 -	- -	- -	-	147 -	-	623 -
	TOTAL	476	-	_	-	147	_	623
Assumption Mutual Life Insurance Company	INSURANCE ANNUITY	- -	- -	- -	- -	2 3	-	2
	TOTAL	_	-	_	-	5	_	5
AXA Assurance Inc.	INSURANCE ANNUITY	10	2 -	8 –	- -		-	20 -
	TOTAL	10	2	8	-	-	_	20
AXA Equitable Life Insurance Company	INSURANCE ANNUITY	(16)	-	-	- 24	-	2	(14) 24
	TOTAL	(16)	- -	_	24	_	2	10
Blue Cross Life Insurance Company of Canada	INSURANCE	2,058	-	-	-	-	-	2,058
	ANNUITY TOTAL	2,058	- -	-	- -	_	-	2,058
BMO Life Insurance Company	INSURANCE ANNUITY	65 -	- -	- -	_ _			65 -
	TOTAL	65	_	_	_	_	-	65
Canada Life Assurance Company (The)	INSURANCE ANNUITY	44,067 1,117	- -	318 -	- 26,750	15,585 22,803	21,888	81,858 50,673
	TOTAL	45,184	-	318	26,750	38,388	21,891	132,531

Abstract of The Returns of Companies Transacting LIFE INSURANCE - DIRECT CLAIMS INCLUDING DIVIDENDS in the Province of Alberta - 2003

		Death	Disability	Matured	Annuity	Surrender		Grand
Name of Company		Claims \$'000	Claims \$'000	Endowment \$'000	Payments \$'000		Dividends \$'000	Total \$'000
		\$ 000	\$ 000	\$ 000	\$ 000	\$ 000	\$ 000	\$ 000
Canadian Premier Life Insurance Company	INSURANCE ANNUITY	633	- -	_ _		_ _		633
	TOTAL	633	-	_	_	_	-	633
Canassurance General Insurance Company Inc.	INSURANCE ANNUITY	(19)	- -	-	- -	- -	-	(19) -
	TOTAL	(19)	-	_	-	-	-	(19)
CIBC Life Insurance Company Limited	INSURANCE ANNUITY	220	- -	_ _	- -		-	220 -
	TOTAL	220	-	_	_	_	-	220
CIGNA Life Insurance Company of Canada	INSURANCE ANNUITY	29 -	- -	_ _	- -	- -	-	29 -
	TOTAL	29	-	_	-	-	-	29
Combined Insurance Company of America	INSURANCE ANNUITY	78 -	- -		- -	262 -	-	340 -
	TOTAL	78	-	_	-	262	-	340
Connecticut General Life Insurance Company	INSURANCE ANNUITY	7 -	- -	_ _	- 9	- -	-	7 9
	TOTAL	7	-	_	9	-	-	16
Cumis Life Insurance Company	INSURANCE ANNUITY	2,998 -	-	_ _	- 127	1 382	1,101 -	4,100 509
	TOTAL	2,998	-	_	127	383	1,101	4,609
CUNA Mutual Insurance Society	INSURANCE ANNUITY	_	_	-	_	_	18	18
	TOTAL	_	_	_	_	_	18	18
Desjardins Financial Security Life Assurance Company	INSURANCE ANNUITY	5,054 354	81 -	12	- 14,458	2,165 2,042	1,051	8,363 16,854
	TOTAL	5,408	81	12	14,458	4,207	1,051	25,217
Empire Life Insurance Company (The)	INSURANCE ANNUITY	5,844 68	5 -	117	3,468	2,785 3,972	823	9,574 7,508
	TOTAL	5,912	5	117	3,468	6,757	823	17,082
Equitable Life Insurance Company of Canada (The)	INSURANCE ANNUITY	4,192 121	16 -	98 -	2,721	1,436 3,195	1,250 2	6,992 6,039
	TOTAL	4,313	16	98	2,721	4,631	1,252	13,031
First Canadian Insurance Corporation	INSURANCE ANNUITY	1,333	- -	_ _			-	1,333 -
	TOTAL	1,333	_	_	_	_	-	1,333

Abstract of The Returns of Companies Transacting LIFE INSURANCE - DIRECT CLAIMS INCLUDING DIVIDENDS in the Province of Alberta - 2003

Name of Company	1	Death Claims \$'000	Disability Claims \$'000	Matured Endowment \$'000		Surrender Values \$'000	Dividends	Grand Total \$'000
Forethought Life Insurance Company	INSURANCE ANNUITY	80 -	_ _ _	-	- 398	- 7	- -	80 405
	TOTAL	80	-	_	398	7	-	485
Fortis Benefits Insurance Company	INSURANCE ANNUITY	1,603 -	- -	_ _	- 607	101 19	-	1,704 626
	TOTAL	1,603	_	_	607	120	_	2,330
Gerber Life Insurance Company	INSURANCE ANNUITY	21 -	- -		- -	-	-	21 -
	TOTAL	21	-	_	-	-	-	21
Great-West Life Assurance Company (The)	INSURANCE ANNUITY	49,855 2,289	23 -	408	20,589	6,366 5,738	11,525 8	68,177 28,624
	TOTAL	52,144	23	408	20,589	12,104	11,533	96,801
Household Life Insurance Company	INSURANCE ANNUITY	283 -	- -	-	_ _	_		283
	TOTAL	283	-	_	-	-	_	283
Independent Order of Foresters (The)	INSURANCE ANNUITY	1,892 22	70 -	62	- 435	2,349 1,082	1,121 -	5,494 1,539
	TOTAL	1,914	70	62	435	3,431	1,121	7,033
Industrial Alliance Insurance and Financial Services Inc.	INSURANCE ANNUITY	5 -	- -	2 -	- 8,724	32 56	8 -	47 8,780
	TOTAL	5	-	2	8,724	88	8	8,827
Industrial-Alliance Pacific Life Insurance Company	INSURANCE ANNUITY	6,229 648	32 -	24	5,195			8,383 10,171
	TOTAL	6,877	32	24	5,195	5,789	536	18,554
John Alden Life Insurance Company	INSURANCE ANNUITY TOTAL	- -	- -		- 14 14	-	-	14 14
John Hangaak Life Ingurance Company	INSURANCE	_	_	_	14	_	1	14
John Hancock Life Insurance Company	ANNUITY	_	_ _	_	16	_	-	16
	TOTAL	-	-	_	16	-	1	17
Liberty Life Assurance Company of Boston	INSURANCE ANNUITY	290 –	- -	-	- -			290 -
	TOTAL	290	-	_	-	-	-	290
Life Insurance Company of North America	INSURANCE ANNUITY	- -	- -	- -	- 26		- -	- 26
	TOTAL	_	_	_	26	_	-	26

Abstract of The Returns of Companies Transacting LIFE INSURANCE - DIRECT CLAIMS INCLUDING DIVIDENDS in the Province of Alberta - 2003

Name of Company		Death Claims \$'000	Disability Claims \$'000	Matured Endowment \$'000	Annuity Payments \$'000	Surrender Values \$'000	Dividends \$'000	Grand Total \$'000
Life Investors Insurance Company of America	INSURANCE ANNUITY	2,303	- -	- -	- -	- -	-	2,303
	TOTAL	2,303	-	_	-	-	-	2,303
Lincoln Heritage Life Insurance Company O/A Superior Life Insurance Company	INSURANCE ANNUITY	20 -	- -	_ _				20 –
	TOTAL	20	-	_	-	-	-	20
London Life Insurance Company	INSURANCE ANNUITY	21,931 1,581	425 -	1,049 -	- 16,006	21,426 35,452	141	90,600 53,180
	TOTAL	23,512	425	1,049	16,006	56,878	45,910	143,780
Manufacturers Life Insurance Company (The)	INSURANCE ANNUITY	44,104 7,082	54 -	284	71,449	10,536 58,482		74,270 137,040
	TOTAL	51,186	54	284	71,449	69,018	19,319	
Manulife Canada Ltd.	INSURANCE ANNUITY	3,733	- -	5 -	- 5	1,409	103	5,250 53
	TOTAL	3,733	_	5	5	1,457	103	5,303
Maritime Life Assurance Company (The)	INSURANCE ANNUITY	35,965 2,137	64	135	7,797	6,878 17,019	6,283	49,325 26,954
	TOTAL	38,102	64	135	7,797	23,897	6,284	76,279
Massachusetts Mutual Life Insurance Company	INSURANCE ANNUITY TOTAL	-	- -		27 27	-	-	27 27
MD 156 In comment Comment		_	_	_		10	_	
MD Life Insurance Company	INSURANCE ANNUITY	_	-		_	19 –	-	19 –
	TOTAL	-	-	_	-	19	-	19
Metropolitan Life Insurance Company	INSURANCE	81	-	18	_	9	824	932
	ANNUITY TOTAL	81	_	- 18	1,250 1,250	9	824	1,250 2,182
MFC Insurance Company Limited	INSURANCE	2,022		237	1,230	349	423	3,031
wit o modiance company cirilled	ANNUITY	2,022	_	237	_	349	423	3,031
	TOTAL	2,022	-	237	-	349	423	3,031
Minnesota Life Insurance Company	INSURANCE ANNUITY	10 -	- -	_ _	- 5	27 -	9 -	46 5
	TOTAL	10	_	_	5	27	9	51
National Bank Life Insurance Company	INSURANCE ANNUITY	23	- -	_ _	- -	- -	-	23
	TOTAL	23	_	_	_	_	_	23

Abstract of The Returns of Companies Transacting LIFE INSURANCE - DIRECT CLAIMS INCLUDING DIVIDENDS in the Province of Alberta - 2003

				ı				
Name of Company		Death Claims \$'000	Disability Claims \$'000	Matured Endowment \$'000		Surrender Values \$'000	Dividends \$'000	Grand Total \$'000
National Life Assurance Company of Canada (The)	INSURANCE ANNUITY	3,859 734	-	33	2,480	4,604 1,980		8,864 5,219
New York Life Insurance Company	TOTAL INSURANCE ANNUITY	4,593 288 -	- 1 -	33		6,584	393 173	14,083 498 200
	TOTAL	288	1	2		34	173	698
Penncorp Life Insurance Company	INSURANCE ANNUITY	671 -	- -	-	- -	21 35	-	692 35
	TOTAL	671	-	-	-	56	-	727
Primerica Life Insurance Company of Canada	INSURANCE ANNUITY	5,858 -	- -	-	-	-	-	5,858 -
	TOTAL	5,858	-	_	_	_	_	5,858
Principal Life Insurance Company	INSURANCE ANNUITY TOTAL	-	-	- - -	- 8 8	- - -	-	- 8 8
Provident Life and Accident Insurance Company	INSURANCE ANNUITY	1,347 -	- -	- -	- 42	-	-	1,347 42
	TOTAL	1,347	-	_	42	-	_	1,389
Prudential Insurance Company of America (The).	INSURANCE ANNUITY	385 -	- -	4 -	- 168	48 329	188 6	625 503
	TOTAL	385	-	4	168	377	194	1,128
RBC Life Insurance Company	INSURANCE ANNUITY	8,564 18	_ _	50 -	4,829	9,504	278	18,396 4,847
	TOTAL	8,582	-	50	4,829	9,504	278	23,243
Reassure America Life Insurance Company	INSURANCE ANNUITY	2 -	- -	- -		2 -	1 -	5 -
Deliable life leaveners Comment	TOTAL	2	_	-	_	2	1	5
Reliable Life Insurance Company	INSURANCE ANNUITY TOTAL	802 - 802	- - -	- - -	- -	- -	-	802 - 802
SSQ Life Insurance Company Inc.	INSURANCE ANNUITY	30	_ _	-		-		30
	TOTAL	30	_	_	_	_	-	30
Standard Life Assurance Company (The)	INSURANCE ANNUITY	7,228 2,807	3 -	148	49,587	1,833 32,200	18	10,940 84,612
	TOTAL	10,035	3	148	49,587	34,033	1,746	95,552

Abstract of The Returns of Companies Transacting LIFE INSURANCE - DIRECT CLAIMS INCLUDING DIVIDENDS in the Province of Alberta - 2003

		I		I				
Name of Company		Death Claims \$'000	Disability Claims \$'000	Matured Endowment \$'000	Annuity Payments \$'000	Surrender Values \$'000	Dividends \$'000	Grand Total \$'000
Standard Life Assurance Company of Canada (The)	INSURANCE ANNUITY TOTAL	-	-	-	- 162 162	-	-	- 162 162
State Farm Life Insurance Company (The)	INSURANCE ANNUITY	1,280 70	_ _	9 -	- -	470 1,307		2,559 1,390
	TOTAL	1,350	-	9	_	1,777	813	3,949
Sun Life Assurance Company of Canada	INSURANCE ANNUITY	101,262 7,252	926 -	1,313	62,743	22,189 111,474		178,749 181,475
	TOTAL	108,514	926	1,313	62,743	133,663	53,065	360,224
Trans Global Life Insurance Company	INSURANCE ANNUITY	24 -	- -	_ _	- -	-	-	24 -
	TOTAL	24	-	_	_	-	-	24
Transamerica Life Canada	INSURANCE ANNUITY	14,595 234	- -	_ _	4,027	2,074 2,717		16,734 6,978
	TOTAL	14,829	-	-	4,027	4,791	65	23,712
Travelers Insurance Company (The)	INSURANCE ANNUITY	-	- -	-	32	- -	-	32
	TOTAL	-	-	-	32	-	-	32
Ukrainian Fraternal Society of Canada	INSURANCE ANNUITY	- -	- -	_ _	-	- -	4 -	4 -
	TOTAL	-	-	_	_	-	4	4
United American Insurance Company	INSURANCE ANNUITY	31	-		-	8 –		39 -
	TOTAL	31	-	-	-	8	-	39
Unity Life of Canada	INSURANCE ANNUITY	1,122 266	- -	396 -	- 27	281 80	205	2,004 373
	TOTAL	1,388	-	396	27	361	205	2,377
Wawanesa Life Insurance Company	INSURANCE ANNUITY	2,426 230	- -	- -	738	380 2,473	660 103	3,466 3,544
	TOTAL	2,656	-	-	738	2,853	763	7,010
Western Life Assurance Company	INSURANCE ANNUITY	799 -	- -	- -	- 21	324 136		1,123 157
	TOTAL	799	_	_	21	460	_	1,280
TOTAL	INSURANCE ANNUITY	27,146	1,702 -	4,751 -	306,375	115,492 307,493	359	641,373
	TOTAL	422,833	1,702	4,751	306,375	422,985	170,092	1,328,738

			1		1				. –	
		At o	in Force end of 002	New Insu Other Ac	dditions	The	ed During e Year	At l	in Force End of 003	Net in Force At Year End
Name of Company		No.	Amount \$'000	No.	Amount \$'000	No.	Amount \$'000	No.	Amount \$'000	Amount \$'000
Aetna Life Insurance Company	ORDINARY GROUP	29 129	129 10,398	-	-	1 20	1 1,353	28 109	128 9,045	128 42,751
	TOTAL	158	10,527	-	-	21	1,354	137	9,173	42,879
AIG Life Insurance Company of Canada	ORDINARY GROUP	6,250 10,758	1,400,716 535,775	2,444 -	386,554 -	844 310	97,556 512,581	7,850 10,448	1,689,714 23,194	368,436 15,802
	TOTAL	17,008	1,936,491	2,444	386,554	1,154	610,137	18,298	1,712,908	384,238
Allianz Life Insurance Company of North America	ORDINARY GROUP	292 8,563	1,950 66,000	- 6,031	- 41,018	18 19	122 39	274 14,575	1,828 106,979	- 106,979
	TOTAL	8,855	67,950	6,031	41,018	37	161	14,849	108,807	106,979
American Bankers Life Assurance Company of Florida	ORDINARY GROUP	1 144,667	6 749,079	624 400,675	8,523 644,407	1 24,380	6 344,244	624 520,962	8,523 1,049,242	8,523 311,332
	TOTAL	144,668	749,085	401,299	652,930	24,381	344,250	521,586	1,057,765	319,855
American Health and Life Insurance Company	ORDINARY GROUP	419 30,170	23,296 96,025	23,786	- 152,593	419 34,200	23,296 129,154	19,756	119,464	119,757
	TOTAL	30,539	119,321	23,786	152,593	34,619	152,450		119,464	119,757
American Income Life Insurance Company	ORDINARY GROUP	11,908 -	294,530 -	3,763 -	128,242 -	2,211 -	94,491 –	13,460	328,281 -	327,998 -
	TOTAL	11,908	294,530	3,763	128,242	2,211	94,491	13,460	328,281	327,998
Assumption Mutual Life Insurance Company	ORDINARY GROUP	3 46	461 2,290	-	- -	- 6	- 249	3 40	462 2,041	109 2,023
	TOTAL	49	2,751	-	-	6	249	43	2,503	2,132
AXA Assurance Inc.	ORDINARY GROUP	18 -	1,144 -	6 –	1,038 -	1 -	200	23 -	1,982 -	1,193 -
	TOTAL	18	1,144	6	1,038	1	200	23	1,982	1,193
AXA Equitable Life Insurance Company	ORDINARY GROUP	20 -	249 -	-	1 -	1 -	15 -	19 -	235	97,324 -
	TOTAL	20	249	-	1	1	15	19	235	97,324
Bankers Life Insurance Company O/A National Fidelity Life	ORDINARY GROUP	5 -	360 -	-	-	- -	-	5 -	360 -	360 -
Insurance Company	TOTAL	5	360	_	-	-	-	5	360	360
Blue Cross Life Insurance Company of Canada	ORDINARY GROUP	134 32,283	5,786 2,227,619	22 4,428	925 156,952	11 3,538	400 48,401	145 33,173	6,311 2,336,170	4,823 1,805,599
	TOTAL	32,417	2,233,405	4,450	157,877	3,549	48,801	33,318	2,342,481	1,810,422
BMO Life Insurance Company	ORDINARY GROUP	38 14,085	5,162 27,616	184 6,576	32,943 13,582	22 3,817	3,037 8,315	200 16,844	35,068 32,883	35,068 32,883
	TOTAL	14,123	32,778	6,760	46,525	3,839	11,352	17,044	67,951	67,951

		At	s in Force end of 2002		sured and Additions		d During Year	At	in Force End of 2003	Net in Force At Year End
Name of Company		No.	Amount \$'000	No.	Amount \$'000	No.	Amount \$'000	No.	Amount \$'000	Amount \$'000
Canada Life Assurance Company (The)	ORDINARY GROUP	69,374 531,281	9,581,084 31,613,752		1,947,671 9,072,326	3,384 72,394	500,571 9,385,564		11,028,184 31,300,514	4,633,608 11,448,874
	TOTAL	600,655	41,194,836	139,638	11,019,997	75,778	9,886,135	664,515	42,328,698	16,082,482
Canada Life Insurance Company of Canada	ORDINARY GROUP	- -	- -	-	-	-	-	-	-	1,687,988 -
	TOTAL	_	-	-	-	-	-	-	-	1,687,988
Canadian Premier Life Insurance Company	ORDINARY GROUP	- 116,714	- 219,166	- 1,284	- 23,829	- 223	- 563	- 117,775	- 242,432	- 114,369
	TOTAL	116,714	219,166	1,284	23,829	223	563	117,775	242,432	114,369
Canassurance General Insurance Company Inc.	ORDINARY GROUP	124 -	25,541 -	-	-	19 -	3,751 -	105 -	21,790 -	2,179 -
	TOTAL	124	25,541	-	-	19	3,751	105	21,790	2,179
CIBC Life Insurance Company Limited	ORDINARY GROUP	1,457 -	150,047 -	4 -	568 -	91 -	11,400 -	1,370 -	139,215 -	134,840 -
	TOTAL	1,457	150,047	4	568	91	11,400	1,370	139,215	134,840
CIGNA Life Insurance Company of Canada	ORDINARY GROUP	289 27,091	1,508 62,782	- 1,399	- 14,718	289 12,540	1,508 14,735	- 15,950	- 62,765	_ _
	TOTAL	27,380	64,290	1,399	14,718	12,829	16,243	15,950	62,765	-
Combined Insurance Company of America	ORDINARY GROUP	235 300	4,691 8,108	90 (18)		32 68	1,183 2,518	293 214	6,316 5,192	5,890 5,192
	TOTAL	535	12,799	72	2,410	100	3,701	507	11,508	11,082
Connecticut General Life Insurance Company	ORDINARY GROUP	7 -	2,912 -	-	649 -	- -	_	7 -	3,065 -	1,985 -
	TOTAL	7	2,912	_	649	_	_	7	3,065	1,985
CT Financial Assurance Company	ORDINARY GROUP	124 -	25,541 -	-	-	19 -	3,751 -	105 -	21,790 -	2,179 -
	TOTAL	124	25,541	_	-	19	3,751	105	21,790	2,179
Cumis Life Insurance Company	ORDINARY GROUP	1,028 -	93,981 2,087,272	382 -	95,537 731,079	78 -	7,784 511,804	1,332 -	181,734 2,306,547	38,777 1,165,411
	TOTAL	1,028	2,181,253	382	826,616	78	519,588	1,332	2,488,281	1,204,188
CUNA Mutual Insurance Society	ORDINARY GROUP	338 -	1,260 -	1 -	52 -	21 -	62 -	318 -	1,250 -	626 -
	TOTAL	338	1,260	1	52	21	62	318	1,250	626
Desjardins Financial Security Life Assurance Company	ORDINARY GROUP	18,160 204	1,904,203 1,126,209	502 43	36,555 134,930	997 56	102,437 28,614	17,665 191	1,838,321 1,232,525	761,644 850,594
	TOTAL	18,364	3,030,412	545	171,485	1,053	131,051	17,856	3,070,846	1,612,238

		At	s in Force end of 2002	New Inst Other A	ured and dditions		ed During e Year	At E	in Force End of 003	Net in Force At Year End
Name of Company		No.	Amount \$'000	No.	Amount \$'000	No.	Amount \$'000	No.	Amount \$'000	
Empire Life Insurance Company (The)	ORDINARY GROUP	9,933 1,770	1,488,866 103,138	1,471 2,288	516,920 250,901	602 224	170,217 96,524	10,802 3,834	1,835,569 257,515	1,374,805 244,624
	TOTAL	11,703	1,592,004	3,759	767,821	826	266,741	14,636	2,093,084	1,619,429
Equitable Life Insurance Company of Canada (The)	ORDINARY GROUP	10,179 9,080	1,923,108 638,144	1,653 1,012	532,217 94,385	511 1,179	117,819 81,261	11,321 8,913	2,337,506 651,268	
	TOTAL	19,259	2,561,252	2,665	626,602	1,690	199,080	20,234	2,988,774	1,207,559
First Canadian Insurance Corporation	ORDINARY GROUP	- 56,241	- 1,380,217	- 20,109	- 563,646	- 14,965	- 324,644	- 61,385	- 1,619,219	
	TOTAL	56,241	1,380,217	20,109	563,646	14,965	324,644	61,385	1,619,219	723,869
Forethought Life Insurance Company	ORDINARY GROUP	392 -	1,534 -	-	39 -	21 -	80	371 -	1,493 -	1,493 -
	TOTAL	392	1,534	-	39	21	80	371	1,493	1,493
Fortis Benefits Insurance Company	ORDINARY GROUP	8,650 -	38,969 -	88 –	2,111 -	471 -	2,605 -	8,267 -	38,475 -	38,475 -
	TOTAL	8,650	38,969	88	2,111	471	2,605	8,267	38,475	38,475
General American Life Insurance Company	ORDINARY GROUP	- -	- -	-	-	- -	-	- -	-	3,365,076 -
	TOTAL	-	-	-	_	-	_	-	-	3,365,076
Gerber Life Insurance Company	ORDINARY GROUP	1,163 -	12,735 -	1,259 -	14,067 -	467 -	5,571 -	1,955 -	21,231 -	21,231 -
	TOTAL	1,163	12,735	1,259	14,067	467	5,571	1,955	21,231	21,231
Great-West Life Assurance Company (The)	ORDINARY GROUP	40,909 372,798	6,692,764 25,604,758	4,135 11,796	960,103 1,366,466	4,614 9,524	921,682 257,107		6,731,185 26,714,117	1,310,651 31,387
	TOTAL	413,707	32,297,522	15,931	2,326,569	14,138	1,178,789	415,500	33,445,302	1,342,038
Household Life Insurance Company	ORDINARY GROUP	10,716	96,858	6,674	- 70,219	5,586	55,109	- 11,804	- 111,968	
	TOTAL	10,716	96,858	6,674	70,219	5,586	55,109	11,804	111,968	111,968
Independent Order of Foresters (The)	ORDINARY GROUP	13,179 –	477,303 -	528 -	81,820 -	1,353 -	60,590 -	12,354 -	498,533 -	-
	TOTAL	13,179	477,303	528	81,820	1,353	60,590	12,354	498,533	498,533
Industrial Alliance Insurance and Financial Services Inc.	ORDINARY GROUP	855 -	54,646 71,302	68 -	64,418 50,570	39 -	3,530 27,160	884 -	60,888 94,712	48,958 45,140
	TOTAL	855	125,948	68	114,988	39	30,690	884	155,600	94,098
Industrial-Alliance Pacific Life Insurance Company	ORDINARY GROUP	20,250 100,895	2,671,751 1,908,533	2,366 69,946	579,153 803,069	1,779 61,817	281,177 929,205	20,837 109,024	2,969,727 1,782,397	1,603,637 1,664,008
	TOTAL	121,145	4,580,284	72,312	1,382,222	63,596	1,210,382	129,861	4,752,124	3,267,645

		At	in Force end of 2002	New Insu Other A			d During Year	At E	in Force End of 003	Net in Force At Year End
Name of Company		No.	Amount \$'000	No.	Amount \$'000	No.	Amount \$'000	No.	Amount \$'000	Amount \$'000
John Hancock Life Insurance Company	ORDINARY GROUP	14	90 -	-	2		2	14 -	116 -	116
	TOTAL	14	90	-	2	-	2	14	116	116
Liberty Life Assurance Company of Boston	ORDINARY GROUP	- 1,986	- 98,871	- 2,825	- 461,190	- 4,811	- 560,061	- -	-	- -
	TOTAL	1,986	98,871	2,825	461,190	4,811	560,061	-	_	_
Life Insurance Company of North America	ORDINARY GROUP	- 144	- 15,083	-	- 695	- -	- 104	- 144	- 15,674	- 15,674
	TOTAL	144	15,083	-	695	-	104	144	15,674	15,674
Life Investors Insurance Company of America	ORDINARY GROUP	- 39,966	- 1,363,508	- 15,351	- 359,020		- 220,736	- 41,177		939,881
	TOTAL	39,966	1,363,508	15,351	359,020	14,140	220,736	41,177	1,501,792	939,881
Lincoln Heritage Life Insurance Company O/A Superior Life	ORDINARY GROUP	60	583 -	15 -	75 -	3 -	29 -	72 -	-	629 -
Insurance Company	TOTAL	60	583	15	75	3	29	72	629	629
Lincoln National Life Insurance Company (The)	ORDINARY GROUP	- -	_	-	-	- -	-	- -	-	9 -
	TOTAL	-	_	-	_	-	-	-	-	9
London Life Insurance Company	ORDINARY GROUP	134,004 1,919	9,938,279 41,252	1,419	1,212,047	8,987 -	735,331 3,807	3,338	10,414,995 37,445	6,130,945 357
	TOTAL	135,923	9,979,531	9,031	1,212,047	8,987	739,138	135,967	10,452,440	6,131,302
Manufacturers Life Insurance Company (The)	ORDINARY GROUP	108,790	11,678,125 12,559,450	35,911	2,158,806 4,175,310		579,996 3,026,013	117,477	13,253,077 13,708,747	
	TOTAL	178,997	24,237,575	41,057	6,334,116	30,715	3,606,009	189,339	26,961,824	20,479,330
Manulife Canada Ltd.	ORDINARY GROUP	11,291 -	1,831,775 –	145 -	20,497 -	566 -	113,102 -	-	1,739,170 –	263,687 -
	TOTAL	11,291	1,831,775	145	20,497	566	113,102	10,870	1,739,170	263,687
Maritime Life Assurance Company (The)	ORDINARY GROUP	56,427 128,217	11,616,144 8,848,468		1,491,828 1,433,331	3,884 27,079	953,424 388,074		12,154,548 9,893,725	3,125,227 9,124,176
	TOTAL	184,644	20,464,612	16,330	2,925,159	30,963	1,341,498	170,011	22,048,273	12,249,403
Massachusetts Mutual Life Insurance Company	ORDINARY GROUP	1 -	170 -	1 -	141 -	(5) -	(3)	7 -	273 -	273 -
	TOTAL	1	170	1	141	(5)	(3)	7	273	273
MD Life Insurance Company	ORDINARY GROUP	238 -	205,713 -	54 -	61,905 -	9	7,726 -	283 -	259,892 -	35,127 -
	TOTAL	238	205,713	54	61,905	9	7,726	283	259,892	35,127

		At e	in Force end of 002		ured and additions		ed During e Year	Gross At E	Net in Force At Year End	
Name of Company		No.	Amount \$'000	No.	Amount \$'000	No.	Amount \$'000	No.	Amount \$'000	Amount \$'000
Metropolitan Life Insurance Company	ORDINARY GROUP	2,965 662	2,143 124,527	-	57 6,118	150 32	113 51	2,815 630	2,087 130,594	2,087 130,594
	TOTAL	3,627	126,670	_	6,175	182	164	3,445	132,681	132,681
MFC Insurance Company Limited	ORDINARY GROUP	6,743 -	1,291,209 -	2 -	608	302 -	52,760 -	6,443 -	1,239,057 -	134,984 -
	TOTAL	6,743	1,291,209	2	608	302	52,760	6,443	1,239,057	134,984
Minnesota Life Insurance Company	ORDINARY GROUP	- 54	- 27	-	-	- 8	- 4	- 46	_ 23	- 23
	TOTAL	54	27	-	-	8	4	46	23	23
National Bank Life Insurance Company	ORDINARY GROUP	77 -	7,505 85	92 -	9,105 6,147	-	850 9,749	- -	8,255 35,078	825 3,203
	TOTAL	77	7,590	92	15,252	-	10,599	-	43,333	4,028
National Life Assurance Company of Canada (The)	ORDINARY GROUP TOTAL	13,290 2,863 16,153	2,568,867 330,686 2,899,553	633 1,542 2,175	216,534 5,645 222,179	759 1,613 2,372	258,210 70,387 328,597	13,164 2,792 15,956	265,944	1,472,956 303,040 1,775,996
Now York Life Incurence Company	ORDINARY	89	8,776					87		
New York Life Insurance Company	GROUP	284	101,818	330	123 38,139	2 4	434 208	610	8,465 139,749	8,465 139,749
	TOTAL	373	110,594	330	38,262	6	642	697	148,214	148,214
Penncorp Life Insurance Company	ORDINARY GROUP	2,920 57	145,210 770	32 21	4,306 110	159 39	5,306 165	2,793 39	144,210 715	108,626 715
	TOTAL	2,977	145,980	53	4,416	198	5,471	2,832	144,925	109,341
Primerica Life Insurance Company of Canada	ORDINARY GROUP	23,588	7,454,153 -	2,754 -	2,092,029	2,130 -	1,586,305 -	24,212 -	7,959,877 -	5,109,656 -
	TOTAL	23,588	7,454,153	2,754	2,092,029	2,130	1,586,305	24,212	7,959,877	5,109,656
Provident Life and Accident Insurance Company	ORDINARY GROUP	28 11,485	83 662,450	- 2,332	- 77,272	2 4,848	6 270,900	26 8,969	77 468,822	- 468,822
	TOTAL	11,513	662,533	2,332	77,272	4,850	270,906	8,995	468,899	468,822
Prudential Insurance Company of America (The)	ORDINARY GROUP	2,028 11,233	6,005 219	-	188 3,119	125 5,568	221 3,131	1,903 5,665	5,972 207	127,220 23,188
	TOTAL	13,261	6,224	-	3,307	5,693	3,352	7,568	6,179	150,408
RBC Life Insurance Company	ORDINARY GROUP	26,535 1,135	6,764,766 66,856	7,368 83	3,380,386 10,032	263	1,909,095 13,047	27,050 955	8,236,057 63,841	1,844,616 50,617
	TOTAL	27,670	6,831,622	7,451	3,390,418	7,116	1,922,142	28,005	8,299,898	1,895,233
Reassure America Life Insurance Company	ORDINARY GROUP	112 -	85 -	-	7 -	19 -	13 -	93 -	79 -	79 -
	TOTAL	112	85	_	7	19	13	93	79	79

		At (in Force end of 002	New Insu Other A			d During Year	At E	in Force End of 003	Net in Force At Year End
Name of Company		No.	Amount \$'000	No.	Amount \$'000	No.	Amount \$'000	No.	Amount \$'000	Amount \$'000
Reliable Life Insurance Company	ORDINARY GROUP	1,420 -	385,675 -	72 -	18,184 -	93 -	22,396 -	1,399 -	381,463 -	27,273 -
	TOTAL	1,420	385,675	72	18,184	93	22,396	1,399	381,463	27,273
RGA Life Reinsurance Company of Canada	ORDINARY GROUP	- -	- -	-	-	- -	- -	-	- -	712,066 -
	TOTAL	-	-	-	_	-	-	-	-	712,066
SSQ Life Insurance Company Inc.	ORDINARY GROUP	- -	- 51,061	-	- 69,958	- -	- 30	- -	- 69,928	- 69,855
	TOTAL	-	51,061	-	69,958	-	30	-	69,928	69,855
Standard Life Assurance Company (The)	ORDINARY GROUP	17,287 21,502	2,467,627 1,049,367	1,958 3,770	851,832 380,351	964 1,391	185,150 117,887	18,281 23,881	3,134,309 1,311,831	1,577,149 1,311,831
	TOTAL	38,789	3,516,994	5,728	1,232,183	2,355	303,037	42,162	4,446,140	2,888,890
State Farm Life Insurance Company (The)	ORDINARY GROUP	10,051 153	1,045,640 13,612	1,923 2	267,840 839	785 -	87,120 -	11,189 155	1,226,360 14,451	1,220,320 14,451
	TOTAL	10,204	1,059,252	1,925	268,679	785	87,120	11,344	1,240,811	1,234,771
Sun Life Assurance Company of Canada	ORDINARY GROUP	450,083	23,659,279 34,385,322		6,941,209 1,458,843	7,427	6,774,068 1,258,030	469,853		31,707,854
	TOTAL	6/0,382	58,044,601	96,741	8,400,052	76,481	8,032,098	690,642	58,412,555	
Swiss Re Life & Health Canada	ORDINARY GROUP	- -	-	-	-	-	_	-	-	1,663,651 127,781
	TOTAL	-	-	-	_	-	-	-	_	1,791,432
TD Life Insurance Company	ORDINARY GROUP	2,316 1,249	435,293 26,160	408	81,804	238 45	47,392 3,506	2,486 1,204	469,705 22,654	259,711 6,226
	TOTAL	3,565	461,453	408	81,804	283	50,898	3,690	492,359	265,937
Trans Global Life Insurance Company	ORDINARY GROUP	23,110	23,519	-	-	- 1,265	- 1,676	- 21,845	21,843	21,843
	TOTAL	23,110	23,519	-	_	1,265	1,676	21,845	21,843	21,843
Transamerica Life Canada	ORDINARY GROUP	45,433 10	10,351,280 122	5,684 -	2,062,743 -	4,566 -	591,051 -	46,551 10	11,822,972 122	3,182,598 16,098
	TOTAL	45,443	10,351,402	5,684	2,062,743	4,566	591,051	46,561	11,823,094	3,198,696
Travelers Insurance Company (The)	ORDINARY GROUP	- 8	_ 26	-	- -	- -	- 1	- 8	- 25	_ _
	TOTAL	8	26	-	-	-	1	8	25	-
Ukrainian Fraternal Society of Canada	ORDINARY GROUP	125 -	631 -	3 -	3 -	15 -	148 -	113 -	486 -	486 -
	TOTAL	125	631	3	3	15	148	113	486	486

			Gross in Force At end of 2002		New Insured and Other Additions		Ceased During The Year		Gross in Force At End of 2003	
Name of Company		No.	Amount \$'000	No.	Amount \$'000	No.	Amount \$'000	No.	Amount \$'000	Amount \$'000
United American Insurance Company	ORDINARY GROUP	94 -	969 -	3 -	42 -	11 -	171 -	86 -	840	840
	TOTAL	94	969	3	42	11	171	86	840	840
Unity Life of Canada	ORDINARY GROUP	4,884 -	356,521 -	683 217	220,292 14,365	369 -	33,550 -	5,198 217	543,263 14,365	303,961 7,183
	TOTAL	4,884	356,521	900	234,657	369	33,550	5,415	557,628	311,143
Wawanesa Life Insurance Company	ORDINARY GROUP	8,421 2,918	1,106,697 296,884	1,002 133	230,430 9,292	567 802	98,335 68,445		1,238,792 237,731	568,729 198,917
	TOTAL	11,339	1,403,581	1,135	239,722	1,369	166,780	11,105	1,476,523	767,646
Western Life Assurance Company	ORDINARY GROUP	1,664 3,080	302,874 67,269	251 135	51,334 4,572	93 46	16,374 1,556		337,834 70,285	143,984 70,285
	TOTAL	4,744	370,143	386	55,906	139	17,930	4,991	408,119	214,269
TOTAL	ORDINARY GROUP	'	120,518,400 128,762,453		26,767,272 22,698,640				130,745,635 132,671,915	63,003,042 77,917,645
	TOTAL	3,157,073	249,280,853	928,240	49,465,912	463,978	35,250,229	3,621,166	263,417,550	140,920,686

Abstract of The Returns of Fraternal Societies DIRECT PREMIUMS (INCLUDING DUES) AND DIRECT CLAIMS INCURRED in the Province of Alberta - 2003

	Direct Pi	emiums	, Contribu	tions an	d Dues		Di	rect Claim	s	
Name of Society	Life Insurance Fund	Annuity Fund	Accident Sickness Insurance Fund	Other Funds	Total	Life Insurance Fund	Annuity Fund	Accident Sickness Insurance Fund	Other Funds	Total
	\$'000	\$'000	\$'000	\$'000	\$'000	\$'000	\$'000	\$'000	\$'000	\$'000
Actra Fraternal Benefit Society	31	_	253	182	466	15	_	180	_	195
Canadian Professional Sales Association	7	_	54	_	61	13	_	27	_	40
Canadian Slovak Benefit Society	1	_	_	_	1	_	-	_	_	_
Croatian Fraternal Union of America	11	_	_	_	11	9	-	_	_	9
Grand Orange Lodge of British America	5	-	_	-	5	2	-	-	-	2
Benefit Fund (The)										
Independent Order of Foresters (The)	4,670	1,316	22	-	6,008	4,273	1,717	21	-	6,011
Knights of Columbus	10,266	12,357	43	79	22,745	1,189	2,191	1	-	3,381
Lutheran Life Insurance Society of Canada	3,399	1,116	81	_	4,596	1,562	2,020	43	-	3,625
North West Commercial Travellers	5	-	_	84	89	79	-	_	_	79
Order of United Commercial Travelers of America (The)	22	-	58	-	80	55	-	17	-	72
Sons of Scotland Benevolent Association	1	-	_	_	1	2	_	-	_	2
Ukrainian Fraternal Society of Canada	11	_	_	_	11	46	_	-	_	46
Ukrainian Mutual Benefit Association of	19	-	-	_	19	18	-	-	-	18
Saint Nicholas of Canada										
Ukrainian National Association Inc.	1	_	_	-	1	5	_	-	_	5
Women's Life Insurance Society	_	-	_	-	_	5	-	-	_	5
Workers Benevolent Association of Canada	13	-	_	_	13	96	-	-	-	96
TOTAL	18,462	14,789	511	345	34,107	7,369	5,928	289	-	13,586

	At	in Force end of 002	New Insu Other Ad			d During Year	At E	in Force and of 003	Net in Force At Year End
Name of Society	No.	Amount \$'000	No.	Amount \$'000	No.	Amount \$'000	No.	Amount \$'000	Amount \$'000
Actra Fraternal Benefit Society	400	12,410	45	425	40	1,568	405	11,267	6,632
Canadian Professional Sales Association	568	2,371	(215)	(787)	21	135	332	1,449	1,449
Canadian Slovak Benefit Society	26	22	-	-	1	3	25	19	19
Croatian Fraternal Union of America	120	1,187	2	37	8	108	114	1,116	1,116
Grand Orange Lodge of British America Benefit	65	314	3	12	1	5	67	321	321
Fund (The)									
Independent Order of Foresters (The)	13,179	477,303	528	81,820	1,353	60,590	12,354	498,533	498,533
Knights of Columbus	15,252	842,465	1,505	197,021	616	51,452	16,141	988,034	987,354
Lutheran Life Insurance Society of Canada	6,109	342,206	195	40,099	204	27,873	6,100	354,432	282,413
North West Commerical Travellers	997	1,023	17	20	85	66	929	977	977
Order of United Commercial Travellers of America (The)	196	2,472	2	82	12	196	186	2,358	2,358
Sons of Scotland Benevolent Association	41	96	_	-	-	1	41	95	95
Ukrainian Fraternal Society of Canada	125	631	3	3	15	148	113	486	486
Ukrainian Mutual Benefit Association of	105	1,335	4	108	5	118	104	1,325	983
Saint Nicholas of Canada									
Ukrainian National Association Inc.	45	113	_	-	6	7	39	106	106
Women's Life Insurance Society	54	21	_	-	5	3	49	18	18
Workers Benevolent Association of Canada	248	847	1	8	19	68	230	787	787
TOTAL	37,530	1,684,816	2,090	318,848	2,391	142,341	37,229	1,861,323	1,783,647

	AUT	OMOBILE		PRC	PERTY	,
Name of Company	Total Direct Premiums Written \$'000	Total Direct Claims \$'000	Claims Ratio*	Total Direct Premiums Written \$'000	Total Direct Claims \$'000	Claims Ratio*
ACE INA Insurance	11,323	5,491	48.5%	8,700	20,014	230.0%
Affiliated F.M. Insurance Company	-	_		3,218	220	6.8%
Alberta Motor Association Insurance Company	131,078	90,648	69.2%	20,657	11,770	57.0%
Alberta Municipal Insurance Exchange	_	_		2,312	850	36.8%
Allianz Insurance Company of Canada	129,944	82,180	63.2%	45,425	190,692	419.8%
Allstate Insurance Company of Canada	58,363	24,801	42.5%	12,175	5,614	46.1%
American Bankers Insurance Company of Florida	_	_		20,199	2,178	10.8%
American Home Assurance Company	13,964	8,242	59.0%	65,148	4,725	7.3%
American Road Insurance Company	1,665	480	28.8%	68	(14)	
Asset Protection Insurance Exchange	_	_		392	521	132.9%
Aviva Insurance Company of Canada	115,648	66,416	57.4%	46,033	22,809	49.5%
AXA Corporate Solutions Assurance	_	-		535	35	6.5%
AXA Insurance (Canada)	_	(265)		49	109	222.4%
AXA Pacific Insurance Company	57,815	52,808	91.3%	21,881	8,126	37.1%
Boiler Inspection and Insurance Company of Canada	_	-		344	2	0.6%
Canadian Direct Insurance Incorporated	15,870	9,779	61.6%	1,799	542	30.1%
Canadian Northern Shield Insurance Company	_	-		1,447	755	52.2%
Canadian Universities Reciprocal Insurance Exchange	_	-		320	(17)	
Canassurance General Insurance Company Inc.	_	-		1	1	100.0%
Centennial Insurance Company	11	-		39	12	30.8%
Certas Direct Insurance Company	5,512	3,023	54.8%	399	77	19.3%
CGU International Insurance plc	_	-		_	(3)	
Chubb Insurance Company of Canada	1,741	1,375	79.0%	23,750	9,618	40.5%
Citadel General Assurance Company (The)	25,289	15,873	62.8%	13,757	4,120	29.9%
Co-operators General Insurance Company	186,918	143,850	77.0%	94,385	60,396	64.0%
Commerce and Industry Insurance Company of Canada	43	(5,041)		242	368	152.1%
Commonwealth Insurance Company	_	_		24,043	24,079	100.1%
Continental Casualty Company	3,887	2,304	59.3%	14,398	4,583	31.8%
Coseco Insurance Company	14,769	7,645	51.8%	3,013	1,805	59.9%
Cumis General Insurance Company	7,886	5,983	75.9%	3,776	1,938	51.3%
DaimlerChrysler Insurance Company	1,368	260	19.0%	_	_	
Dominion of Canada General Insurance Company (The)	96,316	59,992	62.3%	33,593	17,036	50.7%
Ecclesiastical Insurance Office Public Limited Company	_	_		6,442	715	11.1%
Echelon General Insurance Company	4,657	3,823	82.1%	56	126	225.0%
Economical Mutual Insurance Company	83,946	57,093	68.0%	30,215	13,300	44.0%
Elite Insurance Company	4,271	1,409	33.0%	22,810	8,945	39.2%

	AUT	OMOBILE		PRO	PERTY	
Name of Company	Total Direct Premiums Written \$'000	Total Direct Claims \$'000	Claims Ratio*	Total Direct Premiums Written \$'000	Total Direct Claims \$'000	Claims Ratio*
Employers Insurance Company of Wausau	-	49		_	45	
Employers Reinsurance Corporation	_	_		4,427	_	
Energy Insurance Exchange (EIR)	-	_		_	_	
Everest Insurance Company of Canada	_	_		_	(7)	
Factory Mutual Insurance Company	-	_		31,068	17,124	55.1%
Federal Insurance Company	_	_		57	2	3.5%
Federated Insurance Company of Canada	18,881	6,380	33.8%	10,497	3,253	31.0%
Federation Insurance Company of Canada	969	1,292	133.3%	337	1,042	309.2%
First American Title Insurance Company	_	_		13	2	12.5%
First North American Insurance Company	158	_		117	(39)	
GCAN Insurance Company	_	_		18,113	4,912	27.1%
Gore Mutual Insurance Company	_	1		18	-	
Grain Insurance and Guarantee Company	_	_		4,244	1,018	24.0%
Great American Insurance Company	_	_		1,930	841	43.6%
Guarantee Company of North America (The)	471	64	13.6%	555	225	40.5%
Hartford Fire Insurance Company	118	(293)		3,427	1,691	49.3%
ING Insurance Company of Canada	337,644	196,158	58.1%	134,187	69,519	51.8%
ING Novex Insurance Company of Canada	54,917	44,372	80.8%	13,747	4,921	35.8%
Innovative Insurance Corporation	2,347	2,214	94.3%	383	383	100.0%
Jevco Insurance Company	4,920	2,633	53.5%	32	_	
Jubilee Reciprocal Insurance Exchange	_	_		4,247	1,572	37.0%
Kingsway General Insurance Company	121,465	121,465	100.0%	4,170	6,401	153.5%
Langdon Insurance Company	(4)	201		_	303	
Legacy General Insurance Company	-	_		83	5	6.0%
Liberty Mutual Fire Insurance Company	-	159		_	120	
Liberty Mutual Insurance Company	39,565	28,304	71.5%	22,272	21,522	96.6%
Lloyd's Underwriters	3,970	(550)		52,172	72,738	139.4%
Lombard General Insurance Company of Canada	20,703	8,696	42.0%	14,014	4,101	29.3%
Lombard Insurance Company	111	202	182.0%	36	395	1097.2%
London and Midland General Insurance Company	-	_		3,740	240	6.4%
Lumbermen's Underwriting Alliance	-	_		4,532	610	13.5%
Lumbermens Mutual Casualty Company	270	613	227.0%	(5)	_	
Markel Insurance Company of Canada	29,782	11,522	38.7%	2,481	1,685	67.9%
Mennonite Mutual Insurance Co. (Alberta) Ltd.	9	_		1,964	1,248	63.5%
Millennium Insurance Corporation	6,306	2,580	40.9%	448	114	25.4%
Missisquoi Insurance Company (The)	(87)	1,313		1	_	

	AUT	OMOBILE		PRC	PERTY	
Name of Company	Total Direct Premiums Written \$'000	Total Direct Claims \$'000	Claims Ratio*	Total Direct Premiums Written \$'000	Total Direct Claims \$'000	Claims Ratio*
Motors Insurance Corporation	2,024	211	10.4%		_	
Nipponkoa Insurance Company, Limited	_	_		469	(270)	
Nordic Insurance Company of Canada (The)	_	3,766		_	186	
Old Republic Insurance Company of Canada	5,509	2,624	47.6%	661	350	53.0%
Optimum West Insurance Company	8,365	4,313	51.6%	2,198	680	30.9%
Peace Hills General Insurance Company	67,031	38,642	57.6%	26,140	12,639	48.4%
Pembridge Insurance Company	12,065	4,333	35.9%	1,334	764	57.3%
Perth Insurance Company	7,194	6,663	92.6%	2	25	1250.0%
Pool Insurance Company	_	_		1,681	1,830	108.9%
Portage La Prairie Mutual Insurance Company (The)	15,121	12,239	80.9%	6,148	2,919	47.5%
Primmum Insurance Company	42,742	32,241	75.4%	5,359	3,077	57.4%
Progressive Casualty Insurance Company	_	(861)		_	_	
Protective Insurance Company	176	147	83.5%	_	_	
Provincial Health Authorities of Alberta Liability and Property						
Insurance Plan	_	_		1,030	62	6.0%
RBC General Insurance Company	11,568	12,523	108.3%	1,325	434	32.8%
RBC Travel Insurance Company	_	_		1,438	584	40.6%
Royal & Sun Alliance Insurance Company of Canada	84,022	68,810	81.9%	32,618	15,586	47.8%
Saskatchewan Mutual Insurance Company	_	18		4,823	1,485	30.8%
Scottish & York Insurance Co. Limited	1,519	508	33.4%	482	1,209	250.8%
Security Insurance Company of Hartford	_	_		_	(25)	
Security National Insurance Company	138,788	75,550	54.4%	30,197	12,918	42.8%
Sentry Insurance A Mutual Company	44	(15)		_	_	
Sompo Japan Insurance Inc.	_	_		101	30	29.7%
Sovereign General Insurance Company (The)	12,853	9,404	73.2%	16,684	6,512	39.0%
St. Paul Fire and Marine Insurance Company	13,959	8,503	60.9%	11,000	4,252	38.7%
State Farm Fire and Casualty Company (The)	_	_		21,414	24,184	112.9%
State Farm Mutual Automobile Insurance Company	78,986	64,088	81.1%	_	_	
Sumitomo Marine and Fire Insurance Company Limited (The)	337	112	33.2%	920	104	11.3%
TD Home and Auto Insurance Company	1,835	1,624	88.5%	764	142	18.6%
Temple Insurance Company	_	_		1,371	198	14.4%
The Personal Insurance Company	26,610	17,772	66.8%	4,688	2,413	51.5%
TIG Insurance Company	103	(14)		53	(283)	
Tokio Marine & Nichido Fire Insurance Co.	82	939	1145.1%	664	_	
Traders General Insurance Company	40,797	24,426	59.9%	4,890	3,034	62.0%
Trafalgar Insurance Company of Canada	13,228	7,533	56.9%	2,201	522	23.7%

	AUT	OMOBILE		PROPERTY			
Name of Company	Total Direct Premiums Written \$'000	Total Direct Claims \$'000	Claims Ratio*	Total Direct Premiums Written \$'000	Total Direct Claims \$'000	Claims Ratio*	
Trans Global Insurance Company	_	_		724	9	1.2%	
Travelers Casualty and Surety Company of Canada	910	788	86.6%	341	96	28.2%	
Travelers Indemnity Company (The)	_	_		_	7		
Unifund Assurance Company	25,482	11,746	46.1	5,434	1,984	36.5%	
Utica Mutual Insurance Company	2	12	600.0%	_	_		
Waterloo Insurance Company	5,472	3,951	72.2%	918	670	73.0%	
Wawanesa Mutual Insurance Company (The)	258,694	177,381	68.6%	97,073	61,576	63.4%	
Western Assurance Company	-	-		-	(4)		
Western Reciprocal Group	_	_		_	1,011		
XL Insurance Company Limited	-	_		340	98	28.8%	
York Fire & Casualty Insurance Company	19,036	4,182	22.0%	1,462	48	3.3%	
Zenith Insurance Company	8,218	7,773	94.6%	1,758	901	51.3%	
Zurich Insurance Company	51,611	37,614	72.9%	43,383	77,448	178.5%	
TOTAL	2,569,182	1,705,090	66.4%	1,187,016	871,438	73.4%	

^{*} Ratio - A ratio of total direct claims and adjustment expense incurred to total direct premiums written in Alberta. This ratio does not take into consideration changes in unearned premiums and reinsurance as these amounts are not allocated by the Province.

Abstract of The Returns of Companies Transacting ACCIDENT and SICKNESS in the Province of Alberta - 2003

		TAND SICKNES	S
Name of Company	Total Direct Premiums Written \$'000	Total Direct Claims \$'000	Claims Ratio*
ACE INA Insurance	873	357	40.9%
Aetna Life Insurance Company	234	137	58.5%
AIG Life Insurance Company of Canada	5,425	69	1.3%
Allianz Insurance Company of Canada	1,440	542	37.6%
Allianz Life Insurance Company of North America	152	1,036	681.6%
American Bankers Insurance Company of Florida	3,569	309	8.7%
American Bankers Life Assurance Company of Florida	19,527	4,547	23.3%
American Home Assurance Company	1,579	1,227	77.7%
American Income Life Insurance Company	707	119	16.8%
AMEX Assurance Company	187	_	
Assumption Mutual Life Insurance Company	_	35	
Aviva Insurance Company of Canada	214	11	5.1%
AXA Equitable Life Insurance Company	14	_	
AXA Insurance (Canada)	2,547	1,103	43.3%
Bankers Life Insurance Company O/A National Fidelity Life Insurance Company	44	_	
Blue Cross Life Insurance Company of Canada	12,094	5,082	42.0%
BMO Life Insurance Company	2,967	65	2.2%
Canada Life Assurance Company (The)	75,606	40,323	53.3%
Canadian Premier Life Insurance Company	14,161	2,944	20.8%
Canassurance General Insurance Company Inc.	1,415	259	18.3%
Chubb Insurance Company of Canada	50	170	340.0%
CIBC Life Insurance Company Limited	1,784	902	50.6%
CIGNA Life Insurance Company of Canada	717	83	11.6%
Citadel General Assurance Company (The)	7,663	4,968	64.8%
Co-operators General Insurance Company	87	75	86.2%
Combined Insurance Company of America	17,376	5,373	30.9%
Connecticut General Life Insurance Company	1	375	37500.0%
Continental Casualty Company	_	360	
CT Financial Assurance Company	1,415	259	18.3%
Cumis General Insurance Company	20	1	5.0%
Cumis Life Insurance Company	8,931	2,395	26.8%
Desjardins Financial Security Life Assurance Company	18,854	8,982	47.6%
Empire Life Insurance Company (The)	6,824	4,380	64.2%
Equitable Life Insurance Company of Canada (The)	14,820	10,596	71.5%
First Canadian Insurance Corporation	19,196	2,047	10.7%
Great-West Life Assurance Company (The)	250,113	163,705	65.5%

Abstract of The Returns of Companies Transacting ACCIDENT and SICKNESS in the Province of Alberta - 2003

		T AND SICKNES	CKNESS		
Name of Company	Total Direct Premiums Written \$'000	Total Direct Claims \$'000	Claims Ratio*		
Green Shield Canada	1,942	1,486	76.5%		
Hartford Fire Insurance Company	_	130			
Heritage General Insurance Company	3,545	2,004	56.5%		
Household Life Insurance Company	2,070	246	11.9%		
Independent Order of Foresters (The)	22	21	95.5%		
Industrial Alliance Insurance and Financial Services Inc.	816	613	75.1%		
Industrial-Alliance Pacific Life Insurance Company	23,407	8,289	35.4%		
ING Insurance Company of Canada	195	193	99.0%		
ING Novex Insurance Company of Canada	129	12	9.3%		
Legacy General Insurance Company	_	(51)			
Liberty Life Assurance Company of Boston	1,729	(5,526)			
Liberty Mutual Insurance Company	5,626	2,439	43.4%		
Life Insurance Company of North America	34	238	700.0%		
Life Investors Insurance Company of America	6,239	1,286	20.6%		
Lloyd's Underwriters	7,849	4,440	56.6%		
London and Midland General Insurance Company	5,388	1,241	23.0%		
London Life Insurance Company	_	3,880			
Manufacturers Life Insurance Company (The)	113,773	85,265	74.9%		
Manulife Canada Ltd.	26	31	119.2%		
Maritime Life Assurance Company (The)	91,708	100,474	109.6%		
Metropolitan Life Insurance Company	147	31	21.1%		
MFC Insurance Company Limited	70	_			
National Bank Life Insurance Company	46	101	219.6%		
National Life Assurance Company of Canada (The)	8,380	5,119	61.1%		
New York Life Insurance Company	47	35	74.5%		
PBC Health Benefits Society	1,873	_			
Penncorp Life Insurance Company	10,392	2,409	23.2%		
Primerica Life Insurance Company of Canada	5	1	20.0%		
Provident Life and Accident Insurance Company	49,265	41,292	83.8%		
Prudential Insurance Company of America (The)	227	(26)			
RBC Life Insurance Company	7,267	4,699	64.7%		
RBC Travel Insurance Company	20,861	8,107	38.9%		
Reliable Life Insurance Company	4,752	1,734	36.5%		
Royal & Sun Alliance Insurance Company of Canada	5,780	_			
Scotia Life Insurance Company	1,977	166	8.4%		
Sovereign General Insurance Company (The)	6	(879)			

Abstract of The Returns of Companies Transacting ACCIDENT and SICKNESS in the Province of Alberta - 2003

	ACCIDEN [*]	T AND SICKNES	S
Name of Company	Total Direct	Total Direct	Claims
	Premiums Written \$'000	Claims \$'000	Ratio*
SSQ Life Insurance Company Inc.	1,769	1,193	67.4%
Standard Life Assurance Company (The)	25,803	16,330	63.3%
Sun Life Assurance Company of Canada	209,364	140,994	67.3%
TD Life Insurance Company	1,168	65	5.6%
TIG Insurance Company	-	(22)	
Trans Global Life Insurance Company	715	157	22.0%
Transamerica Life Canada	671	_	
Travelers Insurance Company (The)	-	(23)	
Unity Life of Canada	448	99	22.1%
Wawanesa Life Insurance Company	2,166	2,503	115.6%
Western Life Assurance Company	3,798	2,287	60.2%
TOTAL	1,112,101	695,919	62.6%

^{*} Ratio - A ratio of total direct claims and adjustment expense incurred to total direct premiums written in Alberta. This ratio does not take into consideration changes in unearned premiums and reinsurance as these amounts are not allocated by the Province.

Abstract of The Returns of Companies Transacting LIABILITY - FIDELITY in the Province of Alberta - 2003

	LIAB	ILITY	ı	FIDE	LITY	1
Name of Company	Total Direct Premiums Written \$'000	Total Direct Claims \$'000	Claims Ratio*	Total Direct Premiums Written \$'000	Total Direct Claims \$'000	Claims Ratio*
ACE INA Insurance	11,445	3,181	27.8%	185	120	64.9%
Alberta Municipal Insurance Exchange	3,935	3,108	79.0%	_	_	
Alberta Real Estate Insurance Exchange	2,318	1,153	49.7%	-	_	
Alberta Roofing Contractors Reciprocal Insurance Exchange	346	_		_	_	
Alberta School Boards Insurance Exchange	2,048	436	21.3%	-	_	
Allianz Insurance Company of Canada	7,557	6,552	86.7%	_	-	
Allstate Insurance Company of Canada	_	677		_	-	
American Bankers Insurance Company of Florida	2,017	437	21.7%	-	_	
American Home Assurance Company	37,966	27,536	72.5%	1,678	207	12.3%
Aviva Insurance Company of Canada	20,192	4,096	20.3%	282	29	10.3%
AXA Corporate Solutions Assurance	286	105	36.7%	_	-	
AXA Insurance (Canada)	110	172	156.4%	106	29	27.4%
AXA Pacific Insurance Company	25,056	9,677	38.6%	406	603	148.5%
British Aviation Insurance Company Limited (The)	_	2		_	-	
Canadian Direct Insurance Incorporated	89	(14)		_	-	
Canadian Lawyers Insurance Association	3,690	4,185	113.4%	_	-	
Canadian Northern Shield Insurance Company	2,002	1,590	79.4%	40	_	
Canadian Universities Reciprocal Insurance Exchange	740	1,343	181.5%	_	-	
Canassurance General Insurance Company Inc.	1	_		_	-	
Centennial Insurance Company	18	56	311.1%	_	-	
CGU International Insurance plc	233	132	56.7%	_	-	
Chubb Insurance Company of Canada	42,306	12,494	29.5%	2,111	1,857	88.0%
Citadel General Assurance Company (The)	3,465	748	21.6%	75	2	2.7%
Co-operators General Insurance Company	21,180	11,673	55.1%	73	1	1.4%
Commerce and Industry Insurance Company of Canada	11,300	686	6.1%	_	_	
Commonwealth Insurance Company	12,828	888	6.9%	_	_	
Community Newspapers Reciprocal Insurance Exchange	15	18	120.0%	_	-	
Continental Casualty Company	13,664	3,419	25.0%	30	-	
Cumis General Insurance Company	1,267	427	33.7%	701	(182)	
Dominion of Canada General Insurance Company (The)	10,730	14,977	139.6%	154	14	9.1%
Ecclesiastical Insurance Office Public Limited Company	1,597	237	14.8%	19	_	
Economical Mutual Insurance Company	7,852	3,112	39.6%	160	8	5.0%
Elite Insurance Company	_	408		_	_	
Employers Insurance Company of Wausau	_	(6)		_	-	
Employers Reinsurance Corporation	2,571	1,341	52.2%	_	-	
Energy Insurance Exchange (EIR)	1,908	286	15.0%	_	_	

Abstract of The Returns of Companies Transacting LIABILITY - FIDELITY in the Province of Alberta - 2003

	LIABILITY			FIDELITY		
Name of Company	Total Direct Premiums Written \$'000	Total Direct Claims \$'000	Claims Ratio*	Total Direct Premiums Written \$'000	Total Direct Claims \$'000	Claims Ratio*
Federal Insurance Company	4	_		_	_	
Federated Insurance Company of Canada	8,740	13,944	159.5%	43	(27)	
Federation Insurance Company of Canada	139	(265)		_	_	
GCAN Insurance Company	18,044	7,237	40.1%	_	_	
Genesis Reciprocal Insurance Exchange	6,464	1,180	18.3%	_	_	
Gore Mutual Insurance Company	9	_		_	_	
Grain Insurance and Guarantee Company	911	1,228	134.8%	9	_	
Great American Insurance Company	1,281	(154)		1	_	
Guarantee Company of North America (The)	338	7	2.1%	1,754	145	8.3%
Hartford Fire Insurance Company	403	(361)		_	(4)	
Healthcare Insurance Reciprocal of Canada	290	290	100.0%	_	_	
ING Insurance Company of Canada	35,607	11,961	33.6%	_	(2)	
ING Novex Insurance Company of Canada	974	1,291	132.5%	_	_	
Jevco Insurance Company	28	(437)		_	_	
Kingsway General Insurance Company	2,860	2,860	100.0%	_	_	
Langdon Insurance Company	_	103		_	_	
Liberty Mutual Fire Insurance Company	_	9		_	_	
Liberty Mutual Insurance Company	21,505	9,426	43.8%	468	399	85.3%
Lloyd's Underwriters	44,051	532	1.2%	66	(99)	
Lombard General Insurance Company of Canada	12,547	5,994	47.8%	121	16	13.2%
Lombard Insurance Company	_	704		_	_	
Lumbermens Mutual Casualty Company	193	(50)		_	_	
Markel Insurance Company of Canada	205	122	59.5%	_	-	
Mennonite Mutual Insurance Co. (Alberta) Ltd.	201	79	39.3%	_	_	
Motors Insurance Corporation	_	17		_	_	
Nordic Insurance Company of Canada (The)	_	(7,295)		_	_	
Old Republic Insurance Company of Canada	437	7	1.6%	_	_	
Optimum West Insurance Company	509	162	31.8%	_	_	
Pembridge Insurance Company	(5)	95		_	_	
Portage La Prairie Mutual Insurance Company (The)	373	404	108.3%	_	_	
Protective Insurance Company	1	(2)		_	_	
Provincial Health Authorities of Alberta Liability and Property						
Insurance Plan	8,741	9,163	104.8%	_	_	
RBC General Insurance Company	136	_		_	_	
Royal & Sun Alliance Insurance Company of Canada	10,851	14,414	132.8%	144	1	0.7%
Saskatchewan Mutual Insurance Company	1,272	379	29.8%	14	2	14.3%

Abstract of The Returns of Companies Transacting LIABILITY - FIDELITY in the Province of Alberta - 2003

	LIAB	ILITY		FIDELITY			
Name of Company	Total Direct Premiums Written \$'000	Total Direct Claims \$'000	Claims Ratio*	Total Direct Premiums Written \$'000	Total Direct Claims \$'000	Claims Ratio*	
Scottish & York Insurance Co. Limited	3,306	(1,935)		_	_		
Security Insurance Company of Hartford	6,496	9,550	147.0%	_	-		
Sentry Insurance A Mutual Company	33	9	27.3%	_	-		
Sompo Japan Insurance Inc.	26	536	2061.5%	_	-		
Sovereign General Insurance Company (The)	11,268	2,023	18.0%	59	19	32.2%	
St. Paul Fire and Marine Insurance Company	14,784	5,335	36.1%	230	(197)		
St. Paul Guarantee Insurance Company	3,887	5,577	143.5%	359	43	11.9%	
State Farm Fire and Casualty Company (The)	3,553	2,538	71.4%	_	-		
Sumitomo Marine and Fire Insurance Company Limited (The)	348	287	82.5%	9	2	22.2%	
T.H.E. Insurance Company	69	22	31.9%	-	-		
Temple Insurance Company	20,994	11,259	53.6%	_	-		
TIG Insurance Company	877	11	1.3%	_	-		
Tokio Marine & Nichido Fire Insurance Co.	23	_		-	-		
Traders General Insurance Company	_	48		_	-		
Trafalgar Insurance Company of Canada	117	261	223.1%	-	-		
Travelers Casualty and Surety Company of Canada	478	297	62.1%	-	-		
Travelers Indemnity Company (The)	8	-		_	-		
Utica Mutual Insurance Company	86	(210)		_	-		
Waterloo Insurance Company	35	(24)		_	-		
Wawanesa Mutual Insurance Company (The)	5,060	2,649	52.4%	18	-		
Western Surety Company	_	_		1	-		
XL Insurance Company Limited	51	155	303.9%	_	_		
York Fire & Casualty Insurance Company	22	_		_	-		
Zurich Insurance Company	33,277	12,233	36.8%	406	118	29.1%	
TOTAL	532,639	238,797	44.8%	9,722	3,105	31.9%	

^{*} Ratio - A ratio of total direct claims and adjustment expense incurred to total direct premiums written in Alberta. This ratio does not take into consideration changes in unearned premiums and reinsurance as these amounts are not allocated by the Province.

Abstract of The Returns of Companies Transacting SURETY - BOILER and MACHINERY in the Province of Alberta - 2003

	SUF	SURETY			BOILER & MACHINERY		
Name of Company	Total Direct Premiums Written \$'000	Total Direct Claims \$'000	Claims Ratio*	Total Direct Premiums Written \$'000	Total Direct Claims \$'000	Claims Ratio*	
ACE INA Insurance	129	23	17.8%	2,256	1,208	53.5%	
Affiliated F.M. Insurance Company	_	-		61	-		
Allianz Insurance Company of Canada	113	23	20.4%	158	(33)		
American Home Assurance Company	(60)	74		1,700	252	14.8%	
Aviva Insurance Company of Canada	1,187	91	7.7%	1,007	223	22.1%	
AXA Insurance (Canada)	_	-		1	-		
AXA Pacific Insurance Company	6,643	295	4.4%	826	174	21.1%	
Boiler Inspection and Insurance Company of Canada	_	-		3,936	772	19.6%	
Canadian Northern Shield Insurance Company	17	5	29.4%	23	_		
Chubb Insurance Company of Canada	382	11	2.9%	612	(9)		
Citadel General Assurance Company (The)	_	_		218	21	9.6%	
Co-operators General Insurance Company	135	22	16.3%	921	93	10.1%	
Commerce and Industry Insurance Company of Canada	40	199	497.5%	_	186		
Continental Casualty Company	133	-		85	(209)		
Cumis General Insurance Company	_	_		80	-		
Dominion of Canada General Insurance Company (The)	102	(104)		350	_		
Ecclesiastical Insurance Office Public Limited Company	_	_		98	_		
Economical Mutual Insurance Company	40	(42)		517	22	4.3%	
Employers Reinsurance Corporation	_	_		31	_		
Factory Mutual Insurance Company	_	-		10,209	2,340	22.9%	
Federated Insurance Company of Canada	165	(2)		45	_		
Federation Insurance Company of Canada	69	-		11	(1)		
GCAN Insurance Company	_	-		3,406	2,691	79.0%	
Gore Mutual Insurance Company	_	-		1	_		
Grain Insurance and Guarantee Company	1	-		85	400	470.6%	
Guarantee Company of North America (The)	5,410	56	1.0%	_	_		
Hartford Fire Insurance Company	1	_		3	_		
ING Insurance Company of Canada	1,326	171	12.9%	1,361	122	9.0%	
ING Novex Insurance Company of Canada	_	_		61	(2)		
Jevco Insurance Company	56	_		_	_		
Kingsway General Insurance Company	163	163	100.0%	25	25	100.0%	
Langdon Insurance Company	(2)	_		_	_		
Lloyd's Underwriters	_	_		3,030	29,920	987.5%	
Lombard General Insurance Company of Canada	_	_		360	(95)		
Loyalist Insurance Company (The)	_	_		525	222	42.3%	
Lumbermen's Underwriting Alliance	_	_		29	_		

Abstract of The Returns of Companies Transacting SURETY - BOILER and MACHINERY in the Province of Alberta - 2003

	SUR	ETY		BOILER &	MACHINE	RY
Name of Company	Total Direct Premiums Written \$'000	Total Direct Claims \$'000	Claims Ratio*	Total Direct Premiums Written \$'000	Total Direct Claims \$'000	Claims Ratio*
Millennium Insurance Corporation	_	-		_	998	
Motors Insurance Corporation	_	-		1,395	520	37.3%
Nipponkoa Insurance Company, Limited	_	-		383	_	
Nordic Insurance Company of Canada (The)	_	16		_	_	
Northern Indemnity, Inc.	902	1,004	111.3%	_	_	
Pembridge Insurance Company	_	-		_	(9)	
Royal & Sun Alliance Insurance Company of Canada	6	-		2,989	881	29.5%
Saskatchewan Mutual Insurance Company	-	-		25	_	
Scottish & York Insurance Co. Limited	_	-		2	(11)	
Sovereign General Insurance Company (The)	1,687	(1,736)		98	(35)	
St. Paul Fire and Marine Insurance Company	-	_		163	(6)	
St. Paul Guarantee Insurance Company	2,022	208	10.3%	10,399	7,085	68.1%
State Farm Fire and Casualty Company (The)	3	(5)		-	-	
Sumitomo Marine and Fire Insurance Company Limited (The)	-	-		16	4	25.0%
Tokio Marine & Nichido Fire Insurance Co.	-	-		2	-	
Travelers Casualty and Surety Company of Canada	367	(16)		4	(11)	
Virginia Surety Company, Inc.	-	-		58	89	153.4%
Wawanesa Mutual Insurance Company (The)	36	-		228	1	0.4%
Western Surety Company	2,919	95	3.3%	_	_	
Zurich Insurance Company	2,035	5,908	290.3%	1,425	1,501	105.3%
TOTAL	26,027	6,459	24.8%	49,218	49,329	100.2%

^{*} Ratio - A ratio of total direct claims and adjustment expense incurred to total direct premiums written in Alberta. This ratio does not take into consideration changes in unearned premiums and reinsurance as these amounts are not allocated by the Province.

Abstract of The Returns of Companies Transacting AIRCRAFT - MARINE in the Province of Alberta - 2003

	AIR	CRAFT		MARINE			
Name of Company	Total Direct Premiums Written \$'000	Total Direct Claims \$'000	Claims Ratio*	Total Direct Premiums Written \$'000	Total Direct Claims \$'000	Claims Ratio*	
ACE INA Insurance	556	439	79.0%	233	(174)		
Allianz Insurance Company of Canada	4,316	697	16.1%	155	340	219.4%	
American Home Assurance Company	2,115	3,390	160.3%	(998)	32		
Avemco Insurance Company	(13)	581		_	_		
Aviva Insurance Company of Canada	_	_		_	16		
AXA Corporate Solutions Assurance	_	-		52	205	394.2%	
AXA Insurance (Canada)	_	-		260	4,761	1831.2%	
AXA Pacific Insurance Company	(3)	(681)		272	(1)		
British Aviation Insurance Company Limited (The)	1	(229)		_	_		
Canadian Applicators Insurance Reciprocal	375	-		_	_		
Canadian Union Insurance Company	2,109	21	1.0%	_	_		
Centennial Insurance Company	_	4		_	_		
CGU International Insurance plc	(77)	15		_	_		
Chubb Insurance Company of Canada	_	_		384	62	16.1%	
Co-operators General Insurance Company	5,556	3,561	64.1%	2	_		
Commonwealth Insurance Company	_	-		(2)	1		
Continental Casualty Company	_	(231)		397	123	31.0%	
Eagle Star Insurance Company Limited	3,104	567	18.3%	_	_		
Ecclesiastical Insurance Office Public Limited Company	_	_		2	_		
GCAN Insurance Company	983	34	3.5%	22	576	2618.2%	
Hartford Fire Insurance Company	_	-		2	_		
ING Insurance Company of Canada	_	_		89	59	66.3%	
Liberty Mutual Insurance Company	222	-		203	(63)		
Lloyd's Underwriters	6,565	(4,584)		6,302	1,667	26.5%	
Lumbermens Mutual Casualty Company	_	42		_	_		
Nordic Insurance Company of Canada (The)	_	-		_	56		
Royal & Sun Alliance Insurance Company of Canada	5,701	2,342	41.1%	332	5	1.5%	
Sovereign General Insurance Company (The)	114	349	306.1%	_	_		
St. Paul Fire and Marine Insurance Company	_	439		124	53	42.7%	
Sumitomo Marine and Fire Insurance Company Limited (The)	699	636	91.0%	159	(41)		
Travelers Indemnity Company (The)	_	12		_	_		
XL Reinsurance America Inc.	_	(380)		_	_		
TOTAL	32,323	7,024	21.7%	7,990	7,677	96.1%	
	1	l .	1	I.			

^{*} Ratio - A ratio of total direct claims and adjustment expense incurred to total direct premiums written in Alberta. This ratio does not take into consideration changes in unearned premiums and reinsurance as these amounts are not allocated by the Province.

Abstract of The Returns of Companies Transacting HAIL - TITLE in the Province of Alberta - 2003

	F	HAIL			TITLE		
Name of Company	Total Direct Premiums Written \$'000	Total Direct Claims \$'000	Claims Ratio*	Total Direct Premiums Written \$'000	Total Direct Claims \$'000	Claims Ratio*	
ACE INA Insurance	330	39	11.8%	_	-		
Chicago Title Insurance Company	_	_		166	_		
First American Title Insurance Company	_	_		9,732	2,068	21.3%	
Lawyers Title Insurance Corporation	_	_		647	389	60.1%	
Lawyers' Professional Indemnity Company	_	_		1	-		
Lloyd's Underwriters	_	16		_	-		
Lombard General Insurance Company of Canada	2,486	1,362	54.8%	-	-		
Palliser Insurance Company Limited	3,598	2,599	72.2%	-	-		
Rain and Hail Insurance Corporation	533	626	117.4%	-	-		
Stewart Title Guaranty Company	_	_		514	52	10.1%	
Western Agricultural Insurance Corporation	2,795	1,597	57.1%	_	-		
TOTAL	9,742	6,239	64.0%	11,060	2,509	22.7%	

^{*} Ratio - A ratio of total direct claims and adjustment expense incurred to total direct premiums written in Alberta. This ratio does not take into consideration changes in unearned premiums and reinsurance as these amounts are not allocated by the Province.

Abstract of The Returns of Companies Transacting MORTGAGE - CREDIT in the Province of Alberta - 2003

	MOF	RTGAGE		CREDIT		
Name of Company	Total Direct Premiums Written \$'000	Total Direct Claims \$'000	Claims Ratio*	Total Direct Premiums Written \$'000	Total Direct Claims \$'000	Claims Ratio*
American Home Assurance Company		_		(4)	(68)	
Continental Casualty Company	_	-		4	_	
EULER American Credit Indemnity Company	_	_		956	(346)	
GCAN Insurance Company	_	-		23	_	
Genworth Financial Mortgage Insurance Company Canada	48,432	1,555	3.2%	_	-	
Guarantee Company of North America (The)	_	-		(19)	_	
Lloyd's Underwriters	_	-		_	(4)	
St. Paul Guarantee Insurance Company	_	-		1,317	433	32.9%
Zurich Insurance Company	_	-		312	-	
TOTAL	48,432	1,555	3.2%	2,589	15	0.6%

^{*} Ratio - A ratio of total direct claims and adjustment expense incurred to total direct premiums written in Alberta. This ratio does not take into consideration changes in unearned premiums and reinsurance as these amounts are not allocated by the Province.

Abstract of The Returns of Companies Transacting LEGAL in the Province of Alberta - 2003

	LEGAL		
Name of Company	Total Direct	Total Direct	Claims
	Premiums Written	Claims	Ratio*
	\$'000	\$'000	
Allianz Insurance Company of Canada	129	118	91.5%
ING Novex Insurance Company of Canada	130	(2)	
Legacy General Insurance Company	-	8	
TOTAL	259	124	47.9%

^{*} Ratio - A ratio of total direct claims and adjustment expense incurred to total direct premiums written in Alberta. This ratio does not take into consideration changes in unearned premiums and reinsurance as these amounts are not allocated by the Province.

