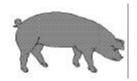


## Hog Statistics at a Glance CANADA



#### For the Week Ending March 15, 2003

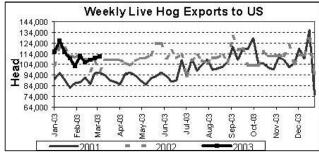
Federal Slaughter		CUMULATIVE TOTALS TO DATE			
	weekly kill	2003	2002	% chg	
	# head		'000 head		
West	169,753	1,883.0	1,657.0	13.6	
Ontario	84,005	902.0	833.0	8.3	
Quebec	160,254	1,751.0	1,754.0	-0.2	
Atlantic	10,083	109.0	111.0	-1.8	
CANADA	424,095	4,645.0	4,355.0	6.7	
Pork Production (t)	37,108	406,438	378,450	7.4	
Estimated Sow Slaughter	3,172	35,386	36,607	-3.3	

Weekly Prices	\$/kg (index 100)		
	2003	2002	% chg
Ontario 102.5%	1.35	1.54	-12.3
Quebec	1.35	1.35	0.0
Alberta	1.26	1.40	-10.0
Manitoba*	1.38	1.55	-11.0
British Columbia	1.38	1.68	-17.9
Saskatchewan	1.23	1.38	-10.9
Nova Scotia	1.40	1.67	-16.2
Prince Ed. Is.	1.34	1.59	-15.7
New Brunswick	1.35	1.62	-16.7

PORK EXPORTS	YTD for week ending January 18, 2003			
(Metric Tonnes)	2003	2002	% chg	
FRESH & FROZEN PORK				
United States	n/a	21,365		
Japan	8,628	10,946	-21.2	
Mexico	2,082	3,160	-34.1	
Korea	1,410	1,605	-12.1	
Other	8,007	7,318	9.4	
PROCESSED PORK				
United States	n/a	4,680		
Japan	16	31	-48.4	
Mexico	83	120	-30.8	
Korea	-	-		
Other	122	208	-41.3	

n/a

LIVE HO	OG EXPOR	TS TO U.S.	
	YTD 03	YTD 02	% chg
HOGS (head)			
Barrows/Gilts/Sows	319,944	404,185	-20.8
Feeder Pigs	798,481	682,851	16.9
Total	1,118,425	1,087,036	2.9
Week Ending 03-03-08			
Barrows/Gilts/Sows	30,298	35,215	-14.0
Feeder Pigs	81,310	67,870	19.8
Total	111,608	103,085	8.3



Source: CFIA & USDA Source: USDA-APHIS

2,870

IMPORTS	YTD for the we	ek ending Marc	h 8, 2003	PROCESSED & OTHER P	ORK		
(Metric Tonnes) preliminary	2003	2002	% chg		2003	2002	% chg
FRESH & FROZEN PORK				United States	1,727	2,155	-19.9
United States	9,810	11,445	-14.3	Denmark	-	-	
Denmark	269	48	460.4	Other	20	35	-42.9
Other	333	-		TOTAL IMPORTS	12,159	13,683	-11.1

### Frozen Pork from the European Union:

**TOTAL FAT EXPORTS** 

The TRQ level has established for frozen meat of pork originating from EU countries, for the twelve month period August 1 to July 31. Imports in excess of 2,970,000 kg in the twelve month period are subject to a surtax in an amount equal to the value for the duty (100%) determined in accordance with the Customs Act. In 2001/02 the Tariff Rate Quota was reached on October 2, 2002. Effective as of February 19, 2003 the Tariff Rate Quota has filled, therefore, all imports to July 31, 2003 will be subject to the EU Surtax Order.

	Permits issued as of March 15, 2003				
	2002/2003 2001/2002 % chg				
Utilization (kg)	2,962,582	2,969,839	-0.2		
Balance (kg)	7,418	541			
% Utilization	99.8%	100.0%	(0.2)		

Prepared by: Red Meat Section, Agriculture and Agri-Food Canada

Contact: Patti Negrave (613) 759-6216 or see us at: http://www.agr.ca/redmeat



# Hog Statistics at a Glance CANADA

### Canadian Hog Slaughter by Province of Origin

Total Slaughter Year to Date March 15, 2003

Week ending March 15, 2003

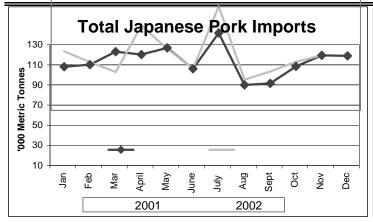
	2003	2002	% chg	2003	2002	% chg
British Columbia	58,474	52,656	11.0	4,693	4,806	-2.4
Alberta	756,687	695,648	8.8	70,650	58,640	20.5
Saskatchewan	303,101	294,229	3.0	24,996	28,069	-10.9
Manitoba	859,873	714,842	20.3	77,930	66,256	17.6
Ontario	1,175,352	1,113,319	5.6	108,860	97,469	11.7
Quebec	1,603,588	1,586,119	1.1	145,536	135,786	7.2
New Brunswick	38,801	44,089	-12.0	3,270	4,405	-25.8
Nova Scotia	42,908	48,699	-11.9	3,875	4,310	-10.1
Prince Edward Island	46,103	45,764	0.7	4,311	4,222	2.1
CANADA	4,884,887	4,595,365	6.3	444,121	403,963	9.9

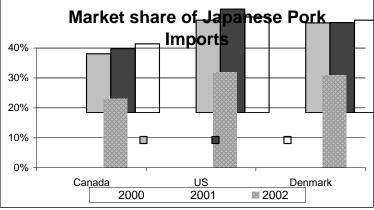
## **UNITED STATES**

Year To Date for the Week Ending March 15, 2003

Supply Summary			
	2003	2002	% chg
Slaughter ('000 head)	20,154	20,058	0.5
Slaughter for the week	1,904	1,897	0.4
Avg Dressed Wt (lbs)	199	199	0.0
Pork Produced (mil lbs)	4,021	3,976	1.1
Source: USDA-APHIS			

Weekly US Prices (\$/cwt)				
	2003	2002	% chg	
South St. Joseph	34.00	n/a		
Sioux Falls	36.30	36.20	0.3	
Lancaster County	36.34	36.34	0.0	
National Cost	48.32	51.25	-5.7	
(51-54% Lean Yield Ba	isis)			





Source: Agriculture & Livestock Industries Corporation

Contact: Patti Negrave (613) 759-6216 or see us at: http://www.agr.ca/redmeat

Prepared by: Red Meat Section, Agriculture and Agri-Food Canada