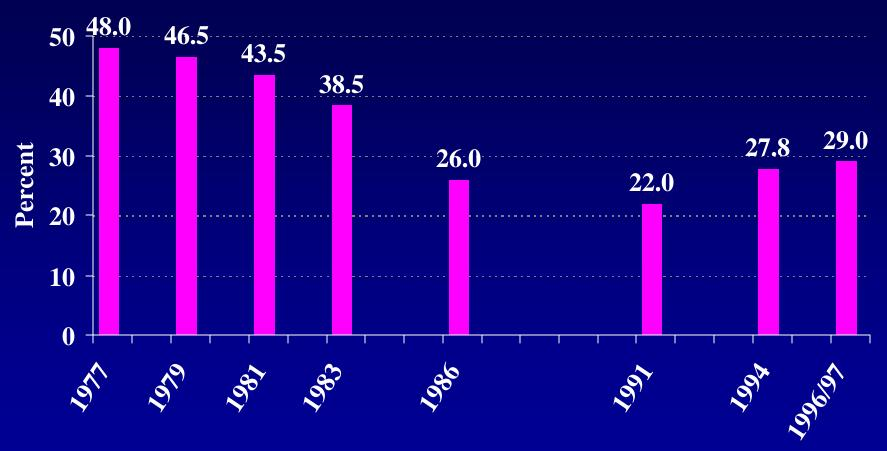
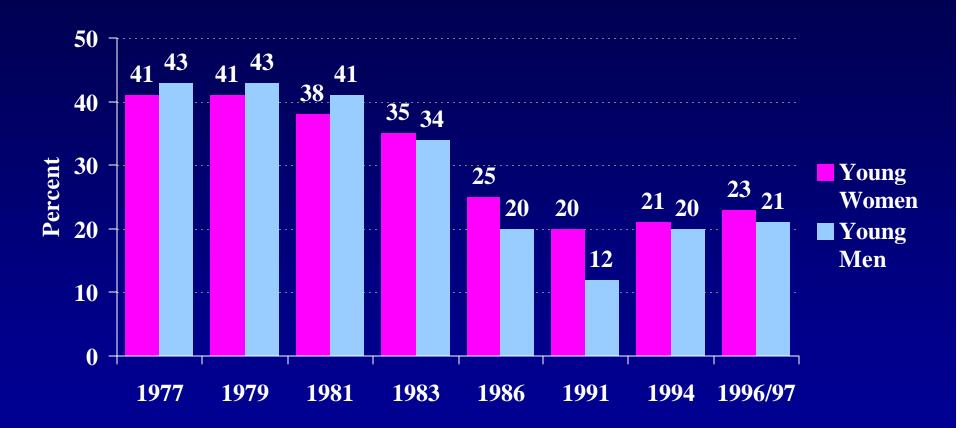
Figure 4-1 Proportion of youth aged 15-19 years who smoke cigarettes currently, Canada, 1977-1996/97.



Source: Statistics Canada, catalogues 91-002, vol 7, no. 3; 91-512;91-213. Canadians and smoking: An update. Health and Welfare Canada, 1991. General Social Survey, Statistics Canada, 1991. Survey on Smoking in Canada, Cycle 3, 1994. National Population Health Survey, Statistics Canada, 1996/97.

Figure 4-2 Proportion of youth aged 15-19 years who smoke cigarettes daily by sex, Canada, 1977-1996/97.



Source: Statistics Canada, catalogues 91-002, vol 7, no. 3; 91-512;91-213. Canadians and smoking: An update. Health and Welfare Canada, 1991. General Social Survey, Statistics Canada, 1991. Survey on Smoking in Canada, Cycle 3, 1994. National Population Health Survey, Statistics Canada, 1996/97.

Figure 4-3 Proportion of youth aged 15-19 years who report smoking cigarettes by age group, Canada, 1996/97.

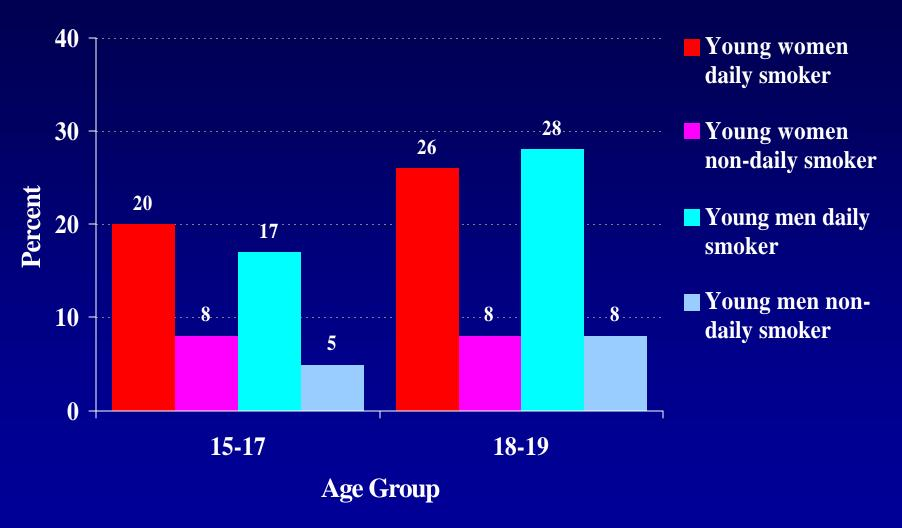
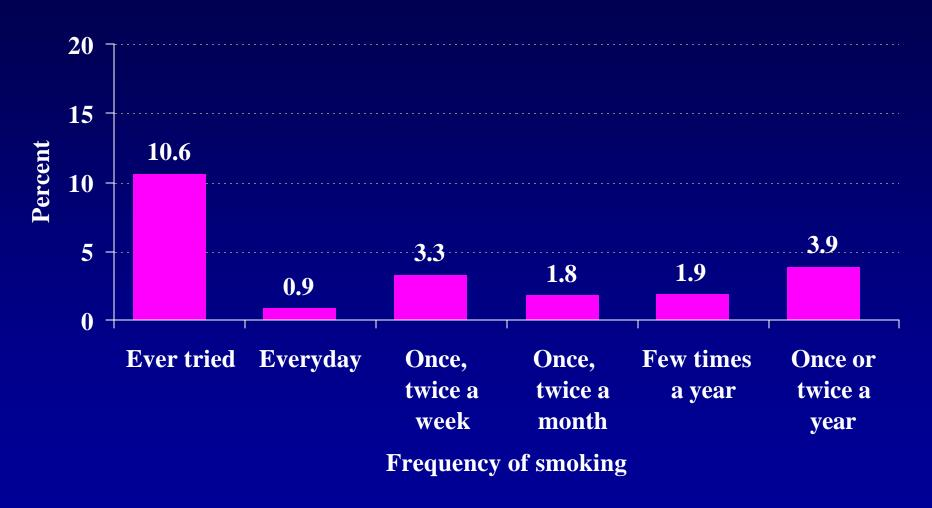


Figure 4-4 Proportion of children aged 10 and 11 years who smoke cigarettes, Canada, 1994/95.



Source: Statistics Canada, National Longitudinal Survey of Children 1994/95

Figure 4-5 Proportion of youth aged 12-19 years who report smoking cigarettes daily by region, Canada, 1996/97.

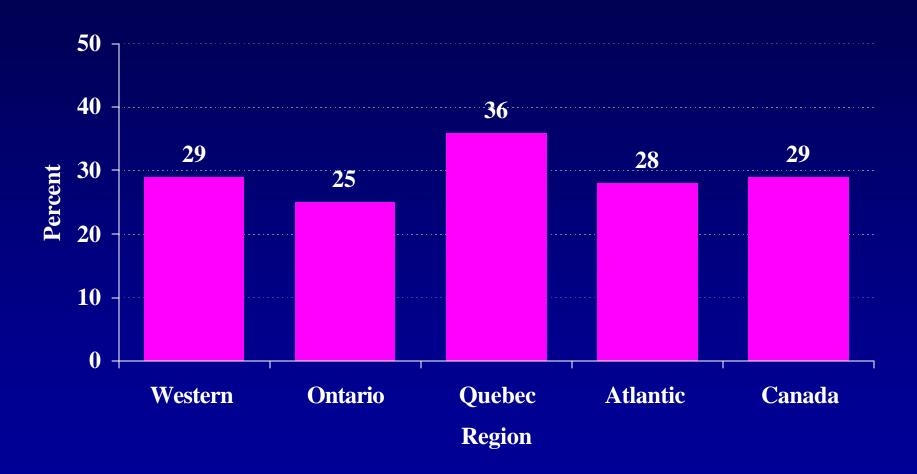


Figure 4-6 Proportion of youth aged 15-19 years who were former smokers by sex and amount previously smoked, Canada, 1996/97.

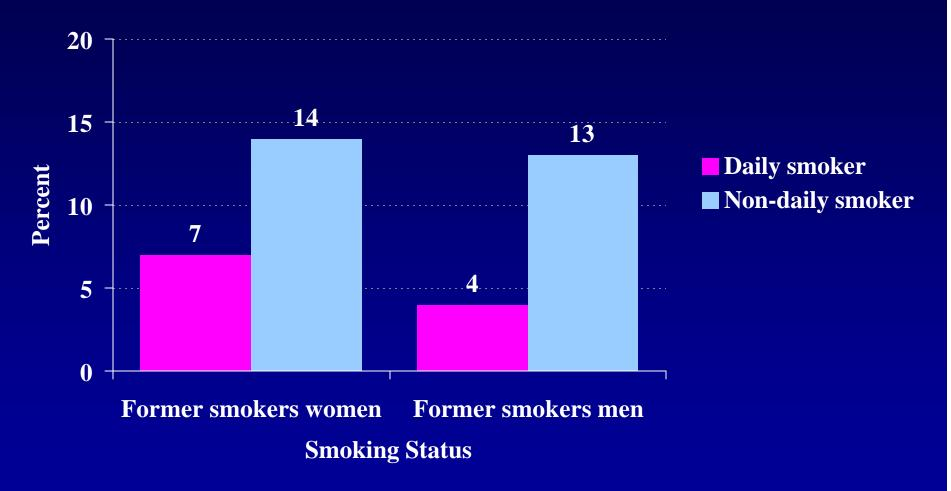


Figure 4-7 Proportion of children under age 12 years regularly exposed to environmental tobacco smoke in the home by province, Canada, 1996/97.

