

## ORECAST

Windsor

## SUMMARY

Canada Mortgage and Housing Corporation

ISSUE: SPRING 2004

### Resale Home Market

#### Strong first quarter pace will contribute to sales record

The spring resale housing market in Windsor-Essex has taken off in 2004, supported by rock bottom mortgage rates and strong consumer confidence. March recorded 624 sales, the most ever! Sales for March, seasonally adjusted at an annual rate, point to a year with sales in excess of 7,000 homes! While this pace cannot continue, it none the less has homeowners out there eager to list their homes and move-up while the market is hot.

1400

1200

1000

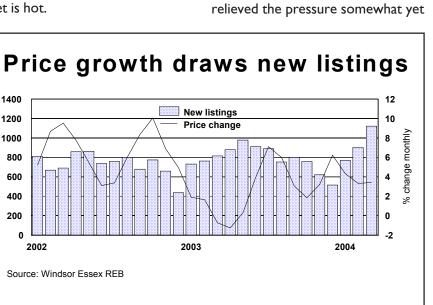
800

600

400

200

Spring is traditionally the busiest time for resale buying and selling and this year is no exception. Following the brisk spring market, the pace of sales will moderate slightly and finish the year at the 5,500 sales mark, a new record and an increase of 3.8 per cent from 2003 figures. The pick up in sales since 2001 has tightened the market as noted by an increasing sales to new listings ratio. A brief increase in listings in the spring of last year



**Margot Stevenson CMHC London, Market Analysis** Direct Line: (519) 873-2407 \* Fax: (519) 438-5266 mstevens@cmhc-schl.gc.ca \* www.cmhc.ca

#### **IN THIS ISSUE**

- I Resale Market
- 2 New Housing Market
- 3 Economic Overview
- **4 Forecast Summary**

the average price was driven up a further three per cent.

These equity gains have drawn homeowners to list. At the end of March, new listings hit 1,125 homes, an all time high. New listings will increase by 2.5 per cent to 9,700 in 2004 following an 8 per cent increase in 2003. As sales will also increase the sales to new listings ratio will average 57 per cent maintaining the market just into seller's territory.

The bouyant level of demand has resulted in further upward pressure on prices. The average sale price for 2004 will increase by 2.6% to \$156,000. Sales will peak in 2004 and decline modestly in 2005 due to higher mortgage rates.



HOME TO CANADIANS Canada

# New Housing Market

# Single starts edge down in 2004

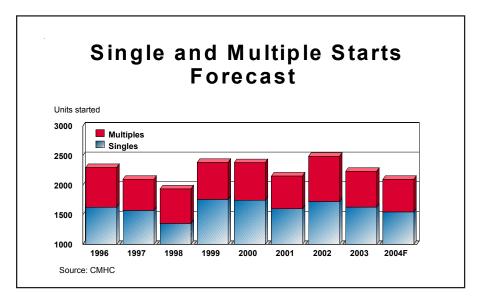
Modest employment growth and low borrowing rates will support demand for 1,550 new single-detached homes in the Windsor CMA in 2004. A 5 per cent decline in 2003 will be followed by a further 5 per cent drop in 2004, but brings single-detached starts right on the 10 year annual average.

Single family construction fared poorly during the start of 2004. Part of the decline is due to record starts levels in 2003 OI, however the trend to a more moderate pace of building is evident. The surge during the past 3 years from a combination of first times buyers taking advantage of low rates and move-up buyers making use of equity gains has flowed through the system. While a slowdown in the cyclical nature of home construction is inevitable, the pull back is well in hand and will not result in major construction layoffs or price declines. There is little inventory of new homes with only 9 completed and available for sale in March.

#### Multiple starts

Demand for semi-detached units has fallen off. From a peak of 350 units in 2002 to only 160 units forecast to start in 2004. Reduced demand is linked to the majority of first-time buyers during this building cycle already having entered the market.

Empty-nestors looking for a more carefree lifestyle continue to turn to freehold townhouse developments and condominium apartments. Townhouse and apartment ownership starts will total 310 units in 2004, down marginally from the 331 units started in 2003. The majority of

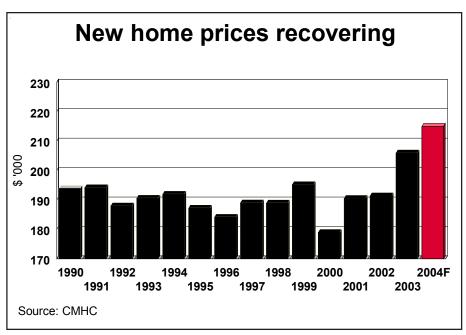


townhouse units will be located outside the City. Rental starts will be limited to less than 100 units, which will include the first social housing project in several years, due to the elevated vacancy rate. Only 14 private rental units were under construction as of March 2003.

Steady employment growth in the Windsor CMA and low borrowing rates allowed consumers of new homes the latitude to purchase 'more' home and include upgrades, resulting in a jump of 8 per cent in the average house price in 2003. Gains were strongest in Lakeshore and Windsor City. An 83 per cent jump in the proportion of homes sold in the \$175,000-249,999 price range indicates that move-up buyers have been driving

the new construction market in Windsor. The number of homes under the \$175,000 level has dropped dramatically. In one year the share fell from 62 per cent of the market to 40 per cent in the first quarter of 2004. Upward pressure on prices will be maintained in 2004 due to a shortage of serviced lots, increasing development charges and buyers demands for upgrades.

In 2005 housing starts will be negatively impacted by increasing borrowing rates which will be offset by stronger job growth and a pick up in the economy. As a result no significant downturn is anticipated.



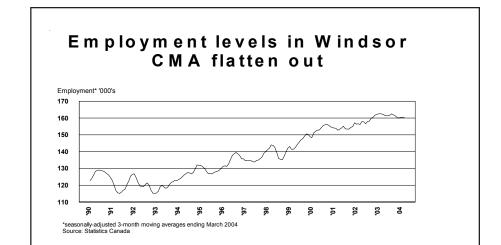
# **Economic Overview**

# Positive outlook on the horizon

Economic growth in the Windsor area suffered in 2003 as employment and output fell short in several sectors A higher Canadian dollar negatively affected both manufacturing and the tourism-services sector. Both areas are expected to rebound in 2004 as the U.S. economy strengthens. Upgrades to the border crossing will have a positive effect on commercial construction and tourism.

Current black spots on the local economy include the strike at Casino Windsor, the potential lock-out of Windsor-Essex Elementary School teachers and the closure of the Ford engine plant this summer.

Although motor vehicle sales will not grow at the same pace as the previous period, the government's recent announcement of \$500 million to strengthen the auto sector poise Windsor to take advantage of any new investments and maintain current jobs. The area will leverage this investment to become the intellectual capital for the automotive industry and will build on the already



established centre for manufacturing excellence at St. Clair College and research centres at the University of Windsor.

Carrying costs for the average MLS priced home in Windsor were down in March 2004 to \$660 month from \$717 a month one year earlier despite a 5 per cent increase in the average price. Personal income per capita in Windsor continues to be above the Canadian and Ontario average at \$33,000 and both the Business Development Bank of Canada and the Conference Board have sighted Windsor for healthy growth in 2005. This in turn will contribute to positive consumer confidence in the local area.

## Consumer Confidence Steady

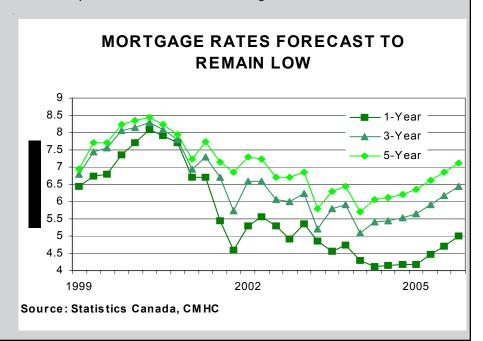
Ontario consumer confidence, as measured by the Conference Board of Canada's Index of Consumer Attitudes, improved throughout 2003. It peaked at 126.8 in January 2004 for Ontario. This level is expected to be sustained throughout 2004 as economic conditions continue to improve. Total net migration to the Windsor CMA is expected to increase to 5,000 in 2004. The majority of these will be in the 25-44 year age group, prime home buying years, which will support the Windsor housing industry over the next two years.

#### Mortgage Rate Outlook

Declining inflation concerns, accommodative monetary policy and tentative economic growth will keep Canadian interest and mortgage rates low in the next two or three quarters. As economic growth strengthens into 2005, monetary policy will become less accommodative and short-term Canadian interest rates will rise 50-100 basis points late in 2004. Long-term yields are also forecast to increase 25-50 basis points in the second half of 2004 after inflation bottoms out early this year and economic growth gains momentum.

Average interest rates for 1,3 and 5-year mortgages are forecast to be lower in 2004 relative to 2003. Next year these rates will increase and are expected to be in the 4.25-5.25, 5.75-6.75, and 6.25-7.25

percent range respectively. Spreads between mortgage rates and comparable bond yields have remained at 150-250 basis points, providing lenders with some room for discounting.



#### **FORECAST SUMMARY**

#### Windsor Census Metropolitan Area

2001	2002	2003	2004(f)	% Change
5127	5265	5300	5500	3.8%
\$138,485	\$149,206	\$152,000	\$156,000	2.6%
8,737	8,757	9,456	9,700	2.6%
58.7%	60.1%	57.9%	56.7%	
1604	1726	1632	1550	-5.0%
218	350	213	160	-25%
289	384	331	310	-6.3%
46	30	61	80	31.0%
2157	2490	2237	2100	-6.1%
\$190,600	\$191,437	\$206,000	\$215,000	4.4%
2.9	3.9	4.3	4.5	
\$738	\$765	\$776	\$784	1.0%
6.14	5.17	4.84	4.18	
7.4	7.02	6.39	6.13	
154.6	158.8	161	164	1.8%
5940	5000	4800	5000	4.2%
	5127 \$138,485 8,737 58.7% 1604 218 289 46 2157 \$190,600 2.9 \$738	5127       5265         \$138,485       \$149,206         8,737       8,757         58.7%       60.1%         1604       1726         218       350         289       384         46       30         2157       2490         \$190,600       \$191,437         2.9       3.9         \$738       \$765         6.14       5.17         7.4       7.02         154.6       158.8	5127         5265         5300           \$138,485         \$149,206         \$152,000           8,737         8,757         9,456           58.7%         60.1%         57.9%           1604         1726         1632           218         350         213           289         384         331           46         30         61           2157         2490         2237           \$190,600         \$191,437         \$206,000           2.9         3.9         4.3           \$738         \$765         \$776           6.14         5.17         4.84           7.4         7.02         6.39           154.6         158.8         161	5127         5265         5300         5500           \$138,485         \$149,206         \$152,000         \$156,000           8,737         8,757         9,456         9,700           58.7%         60.1%         57.9%         56.7%           1604         1726         1632         1550           218         350         213         160           289         384         331         310           46         30         61         80           2157         2490         2237         2100           \$190,600         \$191,437         \$206,000         \$215,000           \$738         \$765         \$776         \$784           6.14         5.17         4.84         4.18           7.4         7.02         6.39         6.13           154.6         158.8         161         164

<sup>\*</sup>Multiple Listing Service, (MLS) is a registered certification mark owned by the Canadian Real Estate Association. Source: Windsor-Essex County Real Estate Board, HRDC, Bank of Canada, CMHC

**Forecast Summary** is CMHC's forecast for new home and resale markets. Issues are released in the Spring and Fall of each year.

Margot Stevenson Direct Line: (519) 873-2407 e-mail: mstevens@chmc-schl.gc.ca

**Forecast Summary** is published by Canada Mortgage and Housing Corporation, and included with subscriptions to **Housing Now**. All rights reserved.

To become a subscriber or for more information about CMHC's wide range of housing related publications, please call 1-800-493-0059.

Housing Now is published four times yearly for the Windsor Metropolitan market. Forecast Summary Supplement is included with the 1st and 3rd quarter reports. An annual subscription to the Windsor Housing Now is \$55.00 To order, please contact Ontario customer service at 1-800-493-0059.

© 2004 Canada Mortgage and Housing Corporation.
All rights reserved. No portion of this publication may
be reproduced, stored in a retrieval system or
transmitted in any form or by any means, mechanical,
electronic, photocopying, recording or otherwise
without the prior written permission of Canada

Mortgage and Housing Corporation. Without limiting the generality of the foregoing, no portion of this publication may be translated from English into any other language without the prior written permission of Canada Mortgage and Housing Corporation. The information, analyses and opinions contained in this

publication are based on various sources believed reliable, but their accuracy cannot be guaranteed. The information, analyses and opinions shall not be taken as representations for which Canada Mortgage and Housing Corporation or any of its employees shall incur responsibilities.