



An Overview of the

British Columbia Grape Industry







Industry Profile: Grapes in British Columbia Table of Contents

| Industry Description | 3 |
|-------------------------------------|--------|
| Significance | 4 5 |
| Structure | 7 |
| Number of Producers | |
| Size of Operations | |
| Industry Concentration | |
| The BC and World Wine Market | |
| muusu y Organizations | 12 |
| Performance/Direction | 13 |
| Some Industry Trends | 13 |
| | 4 - |
| Grape Value Chain | |
| Marketing | 10 |
| Regulatory Framework | 18 |
| | |
| Research, Technology and Innovation | 18 |
| Challenges | 19 |
| Marketing Issues | |
| Trade Issues. | |
| Regulatory Issues | |
| | 20 |
| Opportunities | 20 |
| Government Actions and Initiatives | 21 |
| Industry Actions and Initiatives | 21 |
| Useful Publications for Growers | 21 |
| Oserui i uoncations foi Gioweis | |
| Conclusions | 21 |
| Industry Specialist Responsible | 22 |
| | |
| Appendices | 23 |
| Sources of Information | 33 |
| | _ |

| Tables and Figures | |
|--|----|
| Table 1: BC Grape Production and Farm Gate Value, 2002 | 4 |
| Table 2: Okanagan/Similkameen Acres in Grapes, 2004 | 5 |
| Figure 1: Value of Wine Grape Production | 5 |
| Table 3: BC Average Price \$/lb | 6 |
| Figure 2: Volume of BC Wine Grape Production (short tons) | 6 |
| Table 4: BC Winery Owned Acreage vs. Independent Grape Growers | 7 |
| Table 5: Crop Processed by Type of Winery (Short Tons) | 8 |
| Table 6: BC Winery-owned Vineyards by Size | 8 |
| Table 7: BC Independent Grower Vineyards by Size | |
| Table 8: BC Grape Acreage/Vineyards by Region | 10 |
| Table 9: BC Fresh Market Grape Acreage by Region | 10 |
| Table 10: BC Organically Grown Wine Grapes | 10 |
| Table 11: BC Wine Market – VQA Category vs. the world | 11 |
| Table 12: Wine Imported into BC, 2003 | 12 |
| Table 13: BC Wine Exports, 2003 | 12 |
| Table 14: Potential BC Wine Production | 14 |
| Table 15: Independent Vineyard Growth | |
| Figure 3: Wine Grape Industry Value Chain | |
| Figure 4: Fresh Market Grapes Industry Value Chain | |
| Table A1: 2003 Grape Crush Data | |
| Table B1: List of Wineries (as of 2004) | 26 |
| Table C1: 2003 Grape Crops in Order of Importance (Short Tons) | 29 |
| Table C2: BC Grape Variety Acreages and Percentages | |
| Table C3: BC VQA Varietal Breakdown – BC Market | 31 |
| Table D1: Value of Wine Grape Production | 32 |

Industry Description

Grape production in BC occurs in the Okanagan Valley, the Similkameen Valley, the Fraser Valley, and on the coastal islands.⁴ The majority of grape acreage is planted in the Okanagan/Similkameen region. The Okanagan/Similkameen Valleys are located in the rain shadow of the Coast and Cascade Mountain Ranges; the region is an ideal site for grape production. Long, hot summers are followed by cool nights and warm days in the fall which provide perfect conditions for ripening wine grapes. Winter temperatures are usually mild with little snow cover. However, some winters can be cold and winter injury of the vines is probable from time to time.

Most of the BC grape acreage is planted to wine grapes (approximately 5,462 acres), but approximately 144 acres are planted for the fresh market. Future expansion of the BC fresh market grape industry is not anticipated. Globally, there is intense competition in the wine market because of the economies of scale achieved by large supplies in major wine producing countries.²⁵ These global wine companies with their corporate focus on increased profits and market share, are placing mounting pressure on small, often specialized production wineries like those in British Columbia.²⁵

Major growth in the Okanagan wine industry has occurred since the US/Canada Free Trade agreement facilitated a significant vine pull-out program in 1988, after which growers replanted vineyards with premium varieties. More recent expansion of the industry has occurred, in part, because of the excellent prices paid for many vinifera varieties. The premium varieties combined with the excellent growing conditions are resulting in the quality of Okanagan wines dramatically improving as the industry becomes more established.

Most grapes are harvested by hand, but machine harvesting accounts for almost 25% of the acreage, especially on large blocks. Hand harvesting is still an important component on most of the acreage. Harvest season begins in September and continues through to the end of October.

Ice wine is the product that distinguishes BC from most other wine growing areas of the world. BC is famous for its ice wine and while not a major portion of the crop is harvested as ice wine, it brings excellent publicity to the industry. Approximately 1.5% of the crop is harvested as ice wine. Temperatures must be at least -8°C for a period of several hours before harvest can begin. The berries must be frozen solidly and often the crop is picked during the night under lights and with frozen fingers. Some years, the crop is not harvested as ice wine as the winter is too mild.

Significance

Production Volume

- Canadian wine grape production is concentrated in Ontario, BC and Quebec with minimal industry activity elseware.
- Specifically, the two leading wine grape regions in Canada are the Niagara Peninsula in Ontario and the Okanagan Valley in BC.²⁶
- BC produces approximately 33% of Canada's grapes and is ranked 2nd behind Ontario in production volume.⁶
- BC grape production is dominated by wine grapes; they account for 97% of the volume and value of the industry. (See Table 1.)
- There are approximately 5,462 acres of wine grapes growing in BC²⁷, with approximately 49 cultivars currently produced. (See Appendix A, Table A1 for a listing of the different cultivars, tonnage, and total value.)
- The acreage is almost evenly split between red and white grapes. (See Table 2.)
- There are about 144 acres of fresh market grapes are planted in BC.²⁷

Table 1: BC Grape Production and Farm Gate Value, 2002

| Market | Volume ('000 lbs) | % of Total Volume | Value (\$'000) | % of Total Value |
|---------------------------------------|----------------------|----------------------|-------------------|---------------------|
| Fresh Market Grapes - Wholesale | 753 | 3% | 646 | 3% |
| Fresh Sales – Farm and Roadside | 75 | 0% | 93 | 0% |
| Processed Sales (Wine) | 30,506 | 97% | 22,474 | 97% |
| Total | 31,334 | 100% | 23,213 | 100% |

Source: BC Ministry of Agriculture, Food and Fisheries. Agriculture Statistics

Table 2: Okanagan/Similkameen Acres in Grapes, 2004

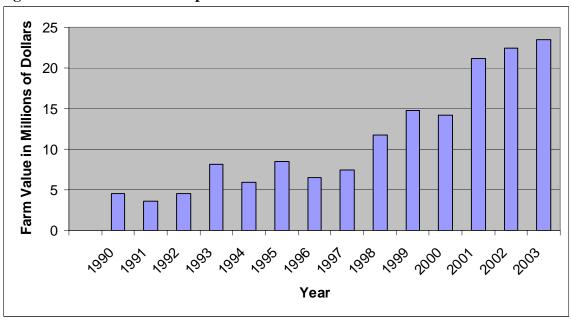
| | Acres | Percentage of Total |
|--------------|-------|---------------------|
| White Grapes | 2,762 | 50.56% |
| Red Grapes | 2,700 | 49.44% |
| Total | 5,462 | 100% |

Source: BC Grape Acreage Report.²⁷

Gross Revenue

- In 2003, there were 16,897 tons of wine grapes harvested with a farm gate value of \$23.5 million. (See Figure 1.) (Also see Appendix D, table D1 for annual production and farm gate values for the last 13 years.)
- Production and crop value is increasing rapidly as the recently planted acreages mature. (See Appendix C, Table C1 for how much the acreage of the main varieties has grown since 1995.)
- Production is expected to peak within a few years.

Figure 1: Value of Wine Grape Production



Source: BC Wine Institute

• In 2001, white grape growers received an average price of \$0.66 per pound, while red grape growers received \$0.77 per pound. (See Table 3.) On average, growers saw a decrease in their price between 2000 and 2001.

- "Merlot", a vinifera cultivar is the main red grape with tonnage in 2003 of 2,794.36 and a value of \$4,749,498. "Chardonnay", a hybrid French cultivar is the main white grape with a tonnage of 2,344.13 and a value of \$3,084,273. (See Appendix A, Table A1 for more information on the 2003 grape variety crush data. See Appendix C, Table C2 for a breakdown on the acreages of each variety and its percentage of the total.)
- Figure 2 shows how the market share of red and white wine grapes has changed over the years. In 1992, the market was dominated by white grapes; now the volume of red and white wine grapes is nearly balanced.

Table 3: BC Average Price \$/lb

| | 1999 | 2000 | 2001 |
|--------------|------|------|------|
| White Grapes | 0.62 | 0.64 | 0.66 |
| Red Grapes | 0.71 | 0.79 | 0.77 |
| Total | 0.66 | 0.79 | 0.75 |

Source BC Ministry of Agriculture, Food and Fisheries - Horticultural Statistics

18000 **Crop Purchases (Short Tons)** 16000 14000 12000 ■ Red Grapes 10000 ■ White Grapes 8000 ■ Total 6000 4000 2000 'og 'og 'og 'og 'og

Year

Figure 2: Volume of BC Wine Grape Production (short tons)

Source: BC Wine Institute

Employment

- There are approximately 1,534 full time direct jobs as a result of the BC grape industry. ¹⁸
- In addition, approximately 1,441 jobs are indirectly created by BC grape production, marketing and sales. ¹⁸
- More than \$23 million is paid out annually in salaries and wages.¹

Structure

Number of Producers

• There are 229 vineyards operated by independent grape growers and 139 owned by vineyards as of March 2004. (See Table 4.)

Table 4: BC Winery Owned Acreage vs. Independent Grape Growers

| | Number | Acres | % of Total |
|-------------------------|--------|----------|------------|
| BC Winery Owned | 139 | 3,671.60 | 67.2% |
| Vineyards | | | |
| BC Independent | 229 | 1,790.87 | 32.8% |
| Grower Vineyards | | | |

Source: BC Grape Acreage Report.²⁷

- There are 31 growers of fresh market grapes, 14 exclusive to the fresh market, 17 also producing wine grapes according to the 1999 BC Wine Institute Statistics.
- There are around 90 wineries of various sizes located throughout BC. Table 5 provides an overview of the grapes processed by large, medium, and small wineries. (See Appendix B for a full list including locations.)
- Large wineries are defined as those processors who process more than 5% of the total aggregated crush used by all processors, medium-sized wineries are those who are not registered as either small or large processors, small wineries (processors) are those processors who process less than 1.5% of the total aggregate reported crush of all processors.

Table 5: Crop Processed by Type of Winery (Short Tons)

| Year | Large | Medium-sized | Small Winery | Total |
|------|--------|--------------|--------------|--------|
| | Winery | Winery | • | |
| 2003 | 9,514 | 5,670 | 1,713 | 16,897 |
| 2002 | 8,904 | 4,325 | 2,024 | 15,253 |
| 2001 | 9,386 | 3,305 | 1,446 | 14,137 |
| 2000 | 6,080 | 2,813 | 1,129 | 10,022 |
| 1999 | 6,221 | 3,553 | 1,183 | 10,957 |
| 1998 | 5,040 | 4,816 | 332 | 10,188 |
| 1997 | 2,510 | 3,456 | 637 | 6,603 |
| 1996 | 2,480 | 3,181 | 441 | 6,102 |
| 1995 | 3,227 | 4,294 | 497 | 8,018 |
| 1994 | 2,865 | 2,825 | 345 | 6,035 |
| 1993 | 4,849 | 3,590 | 213 | 8,652 |
| 1992 | 2,611 | 2,079 | 160 | 4,850 |

Source: BC Wine Institute

Size of Operations

- Close to 50% of the vineyards owned by wineries are less than 10 acres in size. (See Table 6.)
- Over 80 percent of the independent vineyards are less than 10 acres in size. (See Table 7.)
- The average winery owned vineyard size is 26.4 acres while the average independent grower vineyard size is 7.7 acres.²⁷

Table 6: BC Winery-owned Vineyards by Size

| Acres | Number | Percentage |
|-------------|--------|------------|
| 0.00-3.00 | 13 | 9.4% |
| 3.01-5.00 | 18 | 13.0% |
| 5.01-10.00 | 33 | 23.7% |
| 10.01-20.00 | 25 | 18.0% |
| 20.01-40.00 | 22 | 15.8% |
| 40.01+ | 28 | 20.1% |
| Total | 139 | 100% |

Source: BC Grape Acreage Report.²⁷

Table 7: BC Independent Grower Vineyards by Size

| be macpendent Grower vineyards by bize | | |
|--|--------|------------|
| Acres | Number | Percentage |
| 0.50-3.00 | 62 | 26.7% |
| 3.01-5.00 | 60 | 25.9% |
| 5.01-10.00 | 67 | 28.9% |
| 10.01-20.00 | 34 | 14.7% |
| 20.01-40.00 | 8 | 3.4% |
| 40.01+ | 1 | 0.4% |
| Total | 232 | 100% |

Source: BC Grape Acreage Report.²⁷

Industry Concentration

- In BC, grapes are grown in the Okanagan Valley, the Similkameen Valley, the Fraser Valley, on Vancouver Island and on other coastal islands. 8
- The Okanagan Valley, in southern British Columbia, is the largest and oldest grape growing region in BC dating back to the mid 1800s. 14
- 4 distinct viticulture areas (VA) are located in 2 distinct wine-growing regions. 14
 - The Interior Region: Okanagan and Similkameen valleys
 - The Coastal Region: the Fraser Valley, Vancouver Island and Gulf Islands.
- The Interior valley wineries are estimated to produce 95 percent of the province's wine. 14
- The largest wine grape producing areas are in the South Okanagan near Oliver and Osoyoos (approximately 56% by area) but there are also a large number of vineyards from Okanagan Falls to Summerland (approximately 20%) and the balance are in Kelowna, Vernon and coastal regions. Table 8 shows the wine grape acreage of each region.
- The largest fresh market grape producing area is Kelowna/Westbank with 65% of the acreage in BC. ²⁷ Table 9 shows the fresh grape acreage by region.
- There are about 80 acres in organic production with another 86 acres in transition. (See Table 10.) It represents 3% of the total acreage.

Table 8: BC Grape Acreage/Vineyards by Region

| Region | No. of Vineyards | Acres | % of total |
|----------------------------|------------------|-------|--------------|
| Oliver/Osoyoos | 102 | 3,061 | 56% |
| Kelowna/Westbank | 52 | 607 | 11% |
| Penticton/Naramata/Kaleden | 81 | 525 | 10% |
| Okanagan Falls | 27 | 380 | 7% |
| Similkameen Valley | 13 | 207 | 4% |
| Vancouver Island | 25 | 190 | 4% |
| Peachland/Summerland | 26 | 168 | 3% |
| Lake Country/Vernon | 13 | 101 | 2% |
| Gulf Islands | 8 | 95 | 2% |
| Lower Mainland/Fraser | 9 | 69 | 1% |
| Valley | | | |
| Spallumcheen/Shuswap | 9 | 34 | Less than 1% |
| Other BC Regions | 6 | 25 | Less than 1% |
| Total | 371 | 5,462 | |

Source: BC Grape Acreage Report.²⁷

Table 9: BC Fresh Market Grape Acreage by Region

| Area | Acres | Percentage of total |
|------------------------------|-------|---------------------|
| Kelowna/Westbank | 93 | 65% |
| Oliver/Osoyoos | 31 | 22% |
| Lower Mainland/Fraser Valley | 10 | 7% |
| Similkameen Valley | 6 | 4% |
| Vancouver Island | 2 | 1% |
| Lake Country/Vernon | 1 | Less than 1% |
| Okanagan | 1 | Less than 1% |
| Falls/Penticton/Summerland | | |
| Total | 144 | 100% |

Source: BC Grape Acreage Report.²⁷

Table 10: BC Organically Grown Wine Grapes

| Organically grown grapes at present | 80 acres |
|--|----------|
| In transition for Organically grown within | 86 acres |
| 2 years | |
| Percentage of Total Wine Grapes to be | 3% |
| Organically Grown | |

Source: BC Grape Acreage Report.²⁷

The BC and World Wine Market

- Among wine producing countries, Canada has one of the smallest domestic market shares. Among wine producing countries such as the US, France and Australia among others have domestic market shares well over 85%.
- The country of origin for wine sales in BC in order of importance are:
 - 1. Canada,
 - 2. Australia.
 - 3. Italy,
 - 4. The US,
 - 5. France,
 - 6. Chile.²¹
- Table 11 shows that in 2003, 51% of the wine consumed in BC originated from Canada.
- Table 11 shows that the greatest growth in the BC wine market was wine from Australia and Italy. Sales of Australian produced wine increased by 27% and 19% for Italian wine sales.
- The main market for BC produced wine is BC.
- Between 1999 and 2002 there was an average annual growth rate of 6% in sales of wine (wine from any origin). ²¹
- Between 1999 and 2002, red wine consumption overtook that of white wine. 21

Table 11: BC Wine Market – VQA Category vs. the World (red and white wine only)

| Ranking | Category | Market | 2003 Cases | 2002 Cases | % Change | |
|---------|----------------|--------|------------|------------|----------|--|
| | | Share | | | | |
| 1 | Canada Non VQA | 38% | 1,517,863 | 1,431,884 | 6% | |
| 2 | Canada VQA | 13% | 522,101 | 447,457 | 17% | |
| 3 | Australia | 12% | 466,253 | 368,360 | 27% | |
| 4 | Italy | 9% | 382,671 | 320,303 | 19% | |
| 5 | USA | 9% | 381,595 | 342,028 | 12% | |
| 6 | Chile | 7% | 290,685 | 302,649 | -4% | |
| 7 | France | 6% | 246,134 | 266,377 | -8% | |
| 8 | South Africa | 2% | 62,307 | 57,954 | 16% | |
| 9 | Germany | 1% | 49,392 | 47,001 | 5% | |
| 10 | Argentina | 1% | 39,524 | 38,597 | 2% | |
| 11 | New Zealand | .4% | 17,296 | 16,150 | 7% | |

Source: BC Wine Institute.²⁵

- Table 12 looks at the wine imports by wine type from the US and the EU. The two areas account for a significant portion of the wine imports into BC. Red wine is the main import; it accounts for more than half of the imported wine.
- Improvements in quality for BC wines will help displace these imported products.

Table 12: Wine Imported into BC, 2003

| Sparkling Wine | Value (CDN\$) | Quantity (LTR) |
|----------------|---------------|----------------|
| From US | \$532,949 | 114,551 |
| From EU | \$4,610,423 | 537,669 |
| Total into BC | \$5,526,190 | 726,770 |
| White Wine | | |
| From US | \$7,317,335 | 5,584,413 |
| From EU | \$8,463,552 | 2,527,366 |
| Total into BC | \$28,617,720 | 13,872,383 |
| Red Wine | | |
| From US | \$10,839,812 | 4,942,990 |
| From EU | \$21,895,743 | 5,491,932 |
| Total into BC | \$60,227,245 | 18,782,608 |

Source: BC Stats – Ministry of Management Services

• Table 13 looks at the export of BC produced wine. The biggest export market is to the US. A portion of BC wine is exported to the European Union (EU).

Table 13: BC Wine Exports, 2003

| | Value (CAN\$) | Quantity (LTR) |
|---------------------------------------|---------------|----------------|
| BC wine exported to the US | \$1,021,715 | 74,614 |
| BC wine exported to Japan | \$653,561 | 148,696 |
| BC exported to the EU | \$108,929 | 10,687 |
| BC wine exported to anywhere in world | \$3,158,137 | 1,089,344 |

Source: BC Stats – Ministry of Management Services

Some World Wine Trends

- Australian vineyard planting peaked in 1999 with a 50% expansion from 1999-2002. 20
- The number of wineries in New Zealand has doubled since 1995. 22
- There continues to be an increasing trend for red wine consumption. ²⁵

Industry Organizations

British Columbia Wine Institute (BCWI)

It was created by an act of the provincial legislature in 1990. It serves as an industry/government initiative to ensure the industry can be competitive in world markets.²

Website: http://www.winebc.com/

Vancouver Island Vintners Association (VIVA)

Contact: Janet Docherty (Secretary-Treasurer)

c/o Merridale Ciderworks Telephone: (250) 920-9453

Fax: (250) 744-1697

Website: www.islandwineries.ca

Vancouver Island Grape Growers Association (VIGGA)

Contact: Fraser Smith (President) Telephone: (250) 652-0852

Fax: (250) 652-0835

Independent Grape Growers Association of BC

Ph: 250-498-2786, Fax 250-498-2786

E-mail: hbuchler@vip.net

R.R.#2, Site 53, Comp. 6, Oliver, BC,

V0H 1T0

BC Independent Grapegrowers Association

PO Box 2462, Stn R Kelowna, BC, V1X 6A5

Courier: 5671 Anderson Rd, V1X 7V4 Ph: 250-762-4652 Fax 250-765-7820

E-mail: info@grapegrowers.bc.ca Website: www.grapegrowers.bc.ca

Canadian Vinters Association

Suite 200 - 440 Laurier Avenue West Ottawa, Ontario K1R 7X6 Canada

Telephone: 613-782-2283

Fax: 613-782-2239

E-mail: info@canadianvintners.com

Performance/Direction

- 2003 yielded another large crop of 32 million lbs.⁷
- Overall the cash receipts declined in 2003 by 5.7% because of a combination of Canada's low exchange rate, the huge crop that came out of the US, and lower market prices.⁷

Some Industry Trends

- Grape acreage has increased from approximately 1,100 acres in 1989 to approximately 5,462 acres in 2004.
- Grape volumes are projected to continue to increase over the next several years. 17
- This period of rapid growth is expected to level off over the next period of time until markets and production become sustainable. Table 14 looks at the projected grape and wine production between 2004 and 2008. Growth is expected for the next five years.

Table 14: Potential BC Grape and Wine Production

| Year | Acreage in Full | Potential Tonnage | Potential Liters of |
|------|---------------------------|--------------------------|----------------------------|
| | Production + Two | (@ 4.0 tons/acre full | Wine |
| | Year Old Plantings | and 2.0 tons/acre | (@ 600 liters/short |
| | | two year old | ton) |
| | | plantings) | |
| 2004 | 4831 + 177 | 19,679 | 11,807,400 |
| 2005 | 5008 + 205 | 20,443 | 12,265,800 |
| 2006 | 5214 + 249 | 21,352 | 12,811,200 |
| 2007 | 5462 + 423 | 22,697 | 13,618,200 |
| 2008 | 5886 + 178 | 23,900 | 14,340,000 |

Source: BC Grape Acreage Report. 27

- Between the years of 1999 and 2004 there was an increase in the percentage of grape acreage planted in: Oliver, Osoyoos, Peachland, Summerland, Lake Country, Vernon, Spallumcheen, Shuswap, Vancouver Island and the Gulf Islands.²⁷
- On the other hand, the percentage of grape acreage plantings decreased in the following areas: Kelowna, Westbank, Penticton, Naramata, Kaleden, Okanagan Falls, the Similkameen Valley, the Lower Mainland and the Fraser Valley.²⁷
- From 1990 to 2004 the number of BC Wine Institute member wineries grew from 20 to 83. 18
- Between 1999 and 2004 Independent vineyards increased from 105 to 229.¹⁸
 Table 15 shows the growth over the five year period.

Table 15: Independent Vineyard Growth

| Year | 1999 | 2001 | 2002 | 2003 | 2004 |
|-----------|------|------|------|------|------|
| # of | 105 | 212 | 217 | 226 | 229 |
| Vineyards | | | | | |

Source: BC Wine Institute

- There are currently 59 wineries in the Okanagan/Similkameen in operation, 27 coastal wineries and 4 in other areas of BC to make up a total of 90.²⁷
- Currently there are 20 potential wineries with licenses pending.²⁷
- The average size for a winery is decreasing due to land value and availability for large grape acreages as well as an increase is smaller operating wineries.²⁷

Grape Value Chain

- Figure 3 provides a schematic overview of BC's wine grape industry structure. It shows how grapes move through the different wineries, through the different outlets, and to the final consumer.
- Large wineries are those that process more than 5% of the total aggregated crush used by all processors. Medium sized wineries are those that are not registered as either small or large processors. Small wineries are those that process less than 1.5% of the total reported aggregate crush.
- In 2003, the large wineries processed 56% of the crop, medium wineries 34% and small wineries 10%.
- Figure 4 provides a schematic overview of the fresh grape industry. Grapes are sold to either BCTF or ProFresh, who in turn sell them to produce wholesalers. From there they enter the various grocery store chains. There are 31 fresh grape growers. About 3% of grapes go into the fresh market.

Figure 3: The Wine Grape Industry Value Chain

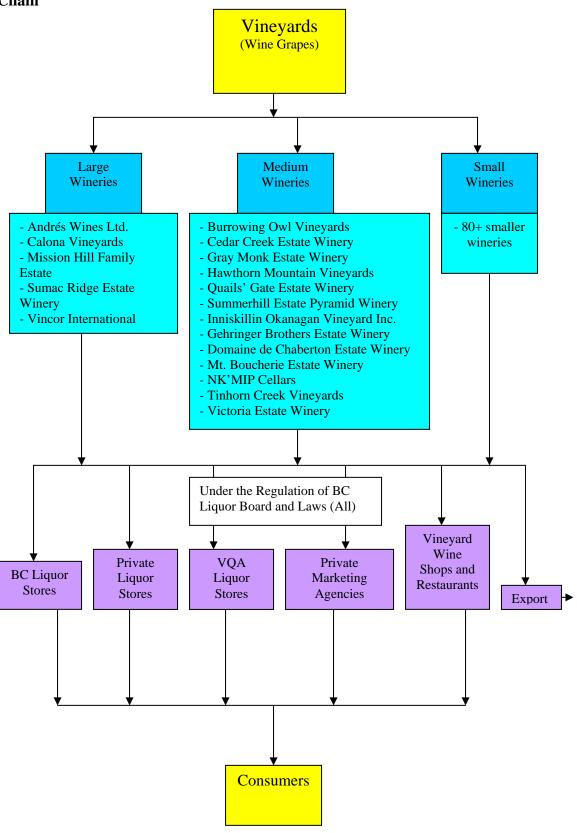
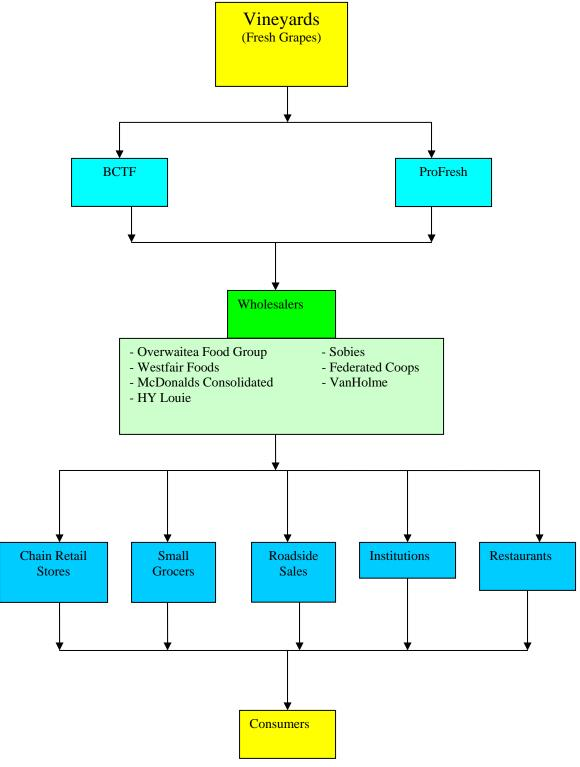


Figure 4: Fresh Market Grapes Industry Value Chain



Marketing

- 90% of the retail liquor market is controlled by the BC Liquor Distribution Branch.²¹
- The BC Wine Institute is a major force for promotion and marketing programs for the industry.
- A major thrust of the BC Wine Institute and the wineries are the various wine festivals throughout the province, particularly during the fall harvest period in the Okanagan.
- Both large and small wineries also often have major promotion and selling programs of their own.
- Many small wineries work with restaurants in the province to feature BC wines on their wine lists.

Regulatory Framework

- The BC Grape Industry operates under a number of different legislative acts. (An overview can be seen in the Challenges: Regulatory Issues Section.)
- There is no central marketing board or quota system for the BC grape industry.

Research, Technology and Innovation

UBC's Wine Research Centre

- It was created in 1999.
- On February 13th, 2004 it was announced that a \$3.1 million grape gene sequencing project funded by Genome Canada and Genome Spain would soon be underway at UBC.¹¹

Pacific Agri-Food Research Centre (PARC) Summerland

The Agriculture and Agri-Food Canada research centre has current research
projects on crop diversification, viticulture, post harvest pathology, soil fertility
and plant chemistry, integrated control, insect behavior ecology, IPM, and
pesticide resistance as well as numerous projects on biotechnology that may be of
benefit to grape growers in BC.

Canadian Agri-Food Research Council

• IPM research on grapes

Challenges

Marketing Issues

- Highly competitive market here in BC (like elsewhere around the world). 25
- Lack of national, enforceable wine standards. 17
- Growers need to make informed decisions regarding planting for future market demand.
- Growers need to find ways to bridge the financial gap between planting and productive harvest. 17
- There are a diverse number of marketing channels.
- Organizing and co-ordinating wine tourism.²⁵
- Lower levels of government support as compared to other countries.
- Distribution challenges in getting wine from winery to retail market.²⁵
- Increased discounts to liquor retail stores.²⁵
- Its difficult for BC wineries to compete with imported wines being sold in large quantities and often lower prices.²⁵

Trade Issues

Many other countries can ship wine of equal quality, quantity and price. It
makes it especially important for BC to focus on producing premium quality
wines for defined markets.²⁵

Regulatory Issues

The Grape Industry is under a variety of government regulations as follows:

Provincial Government

Ministry of Agriculture, Food and Fisheries -

- O *Plant Protection Act* "The Act provides for the prevention of the spread of pests destructive to plants in British Columbia including the powers of inspectors and the authority to establish quarantine areas"
- o Farm Practices Protection Act (Right to Farm) "The Act ensures that farmers can farm in the agricultural land reserve by protecting them from nuisance lawsuits, nuisance bylaws and prohibitive injunctions when they are using normal farm practices."
- o Soil Conservation Act "The Act is intended to protect soil on land in an agricultural land reserve by regulating its removal & the placement of fill."
- Weed Control Act "The Act places responsibility for control of noxious weeds upon occupiers of land."
- o Food Products Standards Act "This Act allows the Province to establish compositional and quality standards for processed foods"
- The Invasive Plant Strategy "This strategy builds co-operation and coordination to protect BC's environment and minimize negative social and economic impacts caused by the introduction, establishment and spread o invasive alien plants."

o BC Wine Act – created the BC Wine Institute

Ministry of Skills, Development and Labour

- Employment Standards Act "The Act is sets out the minimum standards for workers in British Columbia."
- Workers Compensation Act "The Act sets out safety related criteria and conditions for all workers in BC."

Ministry of Sustainable Resource Management

- O Environmental Management Act "This Act provides the ministry with the authority to manage protect and enhance the environment. The Act also requires the preparation of plans for flood control, drainage, soil conservation, water resource management, fisheries and aquatic life management, wildlife management, waste management, and air management. The Act provides for the regulation of some environmental assessments, the issuance of environmental protection orders; the declaration of environmental emergencies and the allocation of required resources to control emergencies and the recovery of moneys spent during an emergency from the responsible party."
- o Land Commission Act "The Act regulates land in the Agricultural Land Reserve (ALR)."

Ministry of Water, Land and Air Protection

o Fish Protection Act – "The protection of all fish inhabited waterways."

Federal Government

Agriculture and Agri-Food Canada –

 Canada Agriculture Products Standards Act – Fresh Fruit and Vegetable Regulations: Regulations respecting the grading, packing and marking of fresh fruit and vegetables

Health Canada -

o *Pest Control Products Act* – "Requires that all products imported, manufactured, sold or used in Canada to control pests must be registered."

Opportunities

- Expansion of the U-vine/home winery market.
- National and provincial wine standards are being developed. These will help increase the competitiveness of BC wines by establishing clear and consistent standards for quality and labeling. It should increase the access to export markets.
- Great opportunity to increase market share in BC, Alberta and Manitoba. 25
- Increasing direct sales has possibilities for the future of the wine industry. ²⁵
- BC is beautiful wine country, appealing to tourists wine tourism.²⁵
- Potential to increase sales in VQA stores unique to VQA category.²⁵
- Opportunities for increasing direct sales to consumers.²⁵
- Marketing opportunities through the BC Liquor Distribution Board, who is willing to provide space and support for such endevours. ²⁵
- Expansion of successful on premise programs with chefs.²⁵

Government Actions or Initiatives

BC Wine Act – "The purpose of this Act is to establish the British Columbia Wine Institute, which may establish standards for wines, manufactured from grapes grown in British Columbia." ²⁸

Agri-Food Futures Fund – a joint federal/provincial initiative within the Canada-British Columbia Framework Agreement on Agriculture Risk Management.

Agricultural Land Reserve (ALR) – 1973-1976, the ALR was created to protect the declining agricultural land in BC. The primary objective is to "preserve agriculture land and encourage the establishment and maintenance of farms" and the secondary objective to: "create parks, acquire greenbelts and assemble land for urban and industrial uses". Currently the ALR is approximately 4.8 million hectares and have not fluctuated significantly from this number since its establishment.²³

Industry Actions or Initiatives

BC Wine Institute – Government/industry organization in charge of the establishment of standards for 100% of BC wine, the certification for compliance with these standards and support programs for the industry.

Vinters Quality Alliance (VQA) – in order to be certified VQA member wineries must follow specific standards and certification criteria.

Useful Publications for Growers

<u>Resource Manual for Grapegrowers and Winemakers</u> – Produced by the BC Wine Institute, December 2001

<u>Management Guide for Grapes for Commercial Growers</u> – Produced by the BC Ministry of Agriculture, Food and Fisheries and the BC Wine Institute, 2000/2001 (newer updates) <u>Financial Planning Information for Establishing a Vinifera Wine Grape Planting:</u>
<u>Okanagan Region</u> – Produced by the BC Ministry of Agriculture, Food and Fisheries, revised November 2000

Conclusions

- BC is the second largest grape producing province in Canada, behind Ontario.⁶
- As the wine industry continues to grow and develop there remain new opportunities for marketing and trade.
- Due to global market pressures, expanding the BC market share for BC wines and increasing market share of BC wines in other provinces may be the some of the best options for industry growth.
- There is a huge global supply of wine right now and many new global wine companies pushing for increased profits and market share, this makes it important

- for the comparably small BC market to focus on defined markets and the making of premium wines.
- Consolidation of the retail market and more promotional activities for BC wines could aid in increasing market share.
- There may be opportunities for expansion of the small (144 acre) fresh grape market, with more promotion and new varieties.
- Agri-tourism and direct sales offer more opportunities for growers to capture more of the consumer dollar and keep in touch with consumer demands.

Industry Specialist Responsible

Jim Campbell
Industry Specialist – Tree Fruits and Grapes
Oliver Ministry of Agriculture Office
201-9971 – 350th Avenue
Oliver, BC
V0H 1T0

Phone: (250) 498-5254 Fax: (250) 498-4952

E-mail: Jim.Campbell@gems1.gov.bc.ca

Appendices

Appendix A: Grape Crush

Table A1: 2003 Grape Crush Data

| Variety | Color | Type | Tonnage | Total value |
|----------------|-------|-----------------|----------|--------------------|
| Agria | Red | Vinifera | 7.00 | - |
| Auxerrois | White | Vinifera | 146.16 | \$172,077 |
| Bacchus | White | Vinifera | 126.41 | \$158,244 |
| Baco Noir | Red | Hybrid | 40.18 | \$27,730 |
| 2000 1 (011 | 2100 | (French) | .0110 | Ψ21,100 |
| Barbera | Red | Vinifera | 8.78 | \$17,382 |
| Bath | Red | Hybrid | 0.00 | - |
| | | (American) | | |
| Cabernet Franc | Red | Vinifera | 671.4 | \$1,087,027 |
| Cabernet | Red | Vinifera | 1,077.14 | \$1,875,409 |
| Sauvignon | | | , | , , |
| Chancellor | Red | Hybrid | 141.00 | \$126,902 |
| | | (French) | | |
| Chardonnay | White | Vinifera | 2,344.13 | \$3,084,273 |
| Chasselas | White | Vinifera | 25.85 | \$29,004 |
| Chelois | Red | Hybrid | 0.00 | - |
| | | (French) | | |
| Chenin Blanc | White | Vinifera | 31.79 | \$39,874 |
| Dornfelder | Red | Vinifera | 0.00 | - |
| Dunklefelder | Red | Vinifera | 4.71 | \$7,509.00 |
| Ehrenfelser | White | Vinifera | 211.79 | \$247,332 |
| Gamey Noir | Red | Vinifera | 469.73 | \$624,948 |
| Gewurztraminer | White | Vinifera | 911.58 | \$1,246,253 |
| Kerner | white | Vinifera | 67.94 | \$90,391 |
| Lemberger | Red | Vinifera | 16.66 | \$21,453 |
| Madeleine | White | Vinifera | 62.35 | \$57,750 |
| Angenvine | | | | |
| Madeleine | White | Vinifera | 45.38 | \$49,204 |
| Sylvaner | | | | |
| Marechal Foch | Red | Hybrid | 48.07 | \$32,576 |
| | | (French) | | |
| Merlot | Red | Vinifera | 2,794.36 | \$4,749,498 |
| Michurinetz | Red | Hybrid (Polish) | 3.50 | \$4,200 |
| Misc. Red | Red | Hybrid | 1.94 | \$4,272 |
| Hybrids | | | | |
| Misc. Red | Red | Vinifera | 85.72 | \$172,649 |
| Vinifera | | | | |
| Misc. White | White | Hybrid | 0.00 | - |
| Hybrid | | | | |

Table A1: 2003 Grape Crush Data Continued

| Variety | Color | Type | Tonnage | Total value |
|-----------------|-------|------------|----------|-------------|
| Misc. White | White | Vinifera | 4.38 | \$6,243 |
| Vinifera | | | | |
| Muller Thurgau | White | Vinifera | 97.57 | \$114,929 |
| Muscat | White | Vinifera | 13.47 | \$15,869 |
| Nebbiola | Red | Vinifera | 0.00 | - |
| Optima | White | Vinifera | 36.67 | \$48,889 |
| Ortega | White | Vinifera | 42.15 | \$36,158 |
| Pearl of C'saba | White | Vinifera | 7.10 | \$7,349 |
| Pearl of Zala | White | Vinifera | 0.00 | - |
| Pinot Blanc | White | Vinifera | 1,139.67 | \$1,322,895 |
| Pinot Gris | White | Vinifera | 1,057.62 | \$1,397,584 |
| Pinot Meunier | Red | Vinifera | 48.96 | \$57,185 |
| Pinot Noir | Red | Vinifera | 1,185.84 | \$1,677,039 |
| Pinotage | Red | Vinifera | 1.70 | - |
| Reichenstein | White | Vinifera | 13.20 | \$13,200 |
| Riesling | White | Vinifera | 575.67 | \$678,341 |
| Rotberger | Red | Vinifera | 11.81 | \$17,708 |
| Rougeon | Red | Vinifera | 31.49 | \$34,642 |
| Samtrot | Red | Vinifera | 0.00 | - |
| Sangiovese | Red | Vinifera | 13.99 | \$26,730 |
| Sauvignon | White | Vinifera | 616.60 | \$762,473 |
| Blanc | | | | |
| Scheurebe | White | Vinifera | 44.87 | \$44,872 |
| Schonberger | White | Vinifera | 47.38 | \$56,653 |
| Semillion | White | Vinifera | 132.77 | \$145,885 |
| Seyval Blanc | White | Hybrid | 60 | \$6,000 |
| | | (French) | | |
| Siegerrebe | White | Vinifera | 26.57 | \$31,941 |
| Siegfriedrebe | White | Hybrid | 0.00 | - |
| | | (German) | | |
| Sovereign | Red | Hybrid | 0.00 | - |
| Coronation | | (Canadian) | | |
| Sovereign Opal | White | Hybrid | 49.54 | \$48,305 |
| | | (Canadian) | | |
| Sylvaner | White | Vinifera | 0.00 | - |
| (Silvaner) | | | | |
| Syrah/Shiraz | Red | Vinifera | 294.47 | \$532,824 |
| Trebbiano | White | Vinifera | 0.00 | - |
| Verdelet | White | Hybrid | 3.36 | \$3,990 |
| | | (French) | 1.7.00 | |
| Vidal | White | Hybrid | 15.90 | \$16,013 |
| | | (French) | | |

Table A1: 2003 Grape Crush Data Continued

| Variety | Color | Type | Tonnage | Total value |
|----------------|-------|----------|-----------|--------------|
| Viognier | White | Vinifera | 35.85 | \$46,760 |
| Zinfandel | Red | Vinifera | 14.64 | \$21,954 |
| Icewine | White | Vinifera | 5.50 | \$8,297 |
| Chardonnay | | | | |
| Icewine | Red | Vinifera | 13.10 | \$13,100 |
| Cabernet Franc | | | | |
| Icewine | White | Vinifera | 24.74 | \$27,503 |
| Ehrenfelser | | | | |
| Icewine Gamay | Red | Vinifera | 0.00 | - |
| Icewine | White | Vinifera | 7.25 | \$10,598 |
| Gewurztraminer | | | | |
| Icewine Kerner | White | Vinifera | 5.81 | \$9,849 |
| Icewine Merlot | Red | Vinifera | 6.00 | \$5,700 |
| Icewine Pinot | White | Vinifera | 8.13 | \$10,859 |
| Blanc | | | | |
| Icewine Pinot | Red | Vinifera | 2.50 | \$3,750 |
| Noir | | | | |
| Icewine | White | Vinifera | 116.24 | \$149,702 |
| Riesling | | | | |
| Icewine Seyval | White | Hybrid | 0.00 | - |
| Blanc | | (French) | | |
| Icewine | White | Hybrid | 0.00 | - |
| Verdelet | | (French) | | |
| Icewine Vidal | White | Hybrid | 52.00 | \$62,390 |
| | | (French) | | |
| Late Harvest | Red | Vinifera | 1.00 | - |
| Pinot Noir | | | | |
| Late Harvest | White | Vinifera | 0.00 | - |
| Riesling | | | | |
| Late Harvest | White | Vinifera | 0.00 | - |
| Kerner | | | | |
| Late Harvest | White | Vinifera | 0.00 | - |
| Other | | | | |
| Late Harvest | Red | Vinifera | 29.10 | \$51,488 |
| Merlot | | | | |
| Total | | | 15,175.17 | \$21,451,624 |

Source: BC Wine Institute, 2003

Appendix B: BC Wineries

Table B1: List of Wineries (as of 2004)

| Winery Name | Location |
|--|------------------------|
| Adora Estate | Summerland, BC |
| Alderlea Vineyards | Duncan, BC |
| Andrés Wines Ltd | Port Moody, BC |
| Arrowleaf Cellars | Lake Country, BC |
| A'very Fine Wine Boutique Buried Treasure Vineyard | Abbotsford, BC |
| Bella Vista Vineyards | Vernon, BC |
| Benchland Vineyards | Penticton, BC |
| Black Hills Estate Winery | Oliver, BC |
| Blasted Church | Okanagan Falls, BC |
| Blossom Winery | Richmond, BC |
| Blue Grouse Vineyards and Winery | Duncan, BC |
| Blue Mountain Vineyards and Cellars | Okanagan Falls, BC |
| Bonaparte Bend Winery Ltd. | Cache Creek, BC |
| Burrowing Owl Winery | Oliver, BC |
| Calona Vineyards | Kelowna, BC |
| Calliope Vinters | Summerland, BC |
| Carriage House Wines | Oliver, BC |
| Cascadia Brands Inc. | Vancouver, BC |
| Cedar Creek Estate Winery | Kelowna, BC |
| Chalet Estate Vineyards | North Saanich, BC |
| Chateau Wolff | Nanaimo, BC |
| Chateau Ste. Claire Estate Winery | Peachland, BC |
| Cherry Point Vineyards | Cobble Hill, BC |
| Columbia Gardens Vineyards and Winery | Trail, BC |
| Columbia Valley Classics Winery | Lindell Beach, BC |
| Crooked Vines Winery | Okanagan, BC |
| Crowsnest Vineyards | Cawston, BC |
| Divino Estate Winery | Cobble Hill, BC |
| Domaine Combret Estate Winery | Oliver, BC |
| Domaine de Chaberton Estate Winery | Langley, BC |
| Domaine Renegade | Nanaimo, BC |
| East Kelowna Cider Company | Kelowna, BC |
| Echoing Green Vineyard & Winery | Sicamous, BC |
| Echo Valley Vineyards | Duncan, BC |
| Elephant Island Orchard Wines | Naramata, BC |
| Fairview Cellars | Oliver, BC |
| First Estate Cellars | Peachland, BC |
| Garry Oakes Vineyard | Salt Spring Island, BC |
| Gehringer Brothers Estate Winery | Oliver, BC |
| Gersighel Wineberg | Oliver, BC |
| Glenterra Vineyards | Cobble Hill, BC |
| Glenungie Vineyard | Langley, BC |
| Godfrey Brownell Vineyards | Duncan, BC |
| Golden Mile Cellars | Oliver, BC |

Table B1: List of Wineries (as of 2004) Continued

| Winery Name | Location |
|---------------------------------------|------------------------|
| Granite Creek Estate Wines | Tappen, BC |
| Gray Monk Estate Winery | Okanagan Centre, BC |
| Greata Ranch Vineyards | Kelowna, BC |
| Hainle Vineyards Estate Winery | Peachland, BC |
| Hawthorne Mountain Vineyards | Okanagan Falls, BC |
| Hester Creek Estate Winery | Oliver, BC |
| Hillside Estate Winery | Penticton, BC |
| House of Rose | Kelowna, BC |
| Hunting Hawk Winery | Armstrong, BC |
| Inniskillin Okanagan Vineyard Inc. | Oliver, BC |
| Jackson Triggs (Vincor International) | Oliver, BC |
| Kettle Valley Winery | Naramata, BC |
| La Frenz Estate Winery | Penticton, BC |
| Lake Breeze Vineyards | Naramata, BC |
| Lang Vineyards | Naramata, BC |
| Larch Hills Winery | Salmon Arm, BC |
| Laughing Stock Vineyard | Naramata, BC |
| Mark Anthony Cellars Ltd | Vancouver, BC |
| Marshwood Estate Winery | Quadra Island, BC |
| Merridale Cider Works | Victoria, BC |
| Merridale Estate Cidery | Cobble Hill, BC |
| Mission Hill Family Estate | Westbank, BC |
| Mt. Boucherie Estate Winery | Kelowna, BC |
| Newton Ridge Vineyards | Saanichton, BC |
| Nichol Vineyard | Naramata, BC |
| NK'MIP Cellars | Osoyoos, BC |
| Orofina Vineyard | Okanagan, BC |
| Osoyoos Cellars | South Okanagan, BC |
| Paradise Ranch Wines Corp. | Vancouver, BC |
| Peller Estates/Andre Wines | Port Moody, BC |
| Peberton Valley Vineyard Inc. | Pemberton, BC |
| Pêntage Winery | Penticton, BC |
| Pinot Reach Cellars | Kelowna, BC |
| Poplar Grove | Penticton, BC |
| Port Winery Company Inc. | Langley, BC |
| Quails' Gate Estate Winery | Westbank, BC |
| Recline Ridge Vineyards & Winery | Tappen, BC |
| Red Rooster Winery | Naramata, BC |
| Saint Hubertus Estate Winery | Kelowna, BC |
| Saint Laszlo Vineyards | Keremos, BC |
| Salt Spring Island Vineyards | Salt Spring Island, BC |
| Sandhill | Kelowna, BC |
| Saturna Island Vineyards | Saturna Island, BC |
| Scherzinger Vineyards | Summerland, BC |
| Silver Sage Winery | Oliver, BC |
| Slamka Cellars | Kelowna, BC |
| Statika Celiais | Kelowila, DC |

Table B1: List of Wineries (as of 2004)

| Winery Name | Location |
|--|-----------------------|
| Stag's Hollow Winery and Vineyard | Okanagan Falls, BC |
| Sumac Ridge Estate Winery | Summerland, BC |
| Summerhill Estate Puramid Winery | Kelowna, BC |
| Thornhaven Estate Winery and Callipe Vinters | Summerland, BC |
| Tinhorn Creek Vineyards | Oliver, BC |
| Township 7 Vineyards and Winery | Langley, BC |
| Venturi-Schulze Vineyards | Cobble Hill, BC |
| Vicori Winery | Saanichton, BC |
| Victoria Estate Winery | Brentwood Bay, BC |
| Vigneti Zanatta Winery | Duncan, BC |
| The Vineyard at Bowen Island B&B | Bowen Island, BC |
| Wild Goose Vineyards & Winery | Okanagan Falls, BC |
| Winchester Cellers | Saanich Pennisula, BC |
| Yellowpoint Vineyard | Ladysmith, BC |

Source: Wines Northwest. British Columbia Wineries – A Complete and Up-to-date List. 2004

Appendix C: Variety Significance

Table C1: 2003 Grape Crops in Order of Size (Short Tons)

| Table C1. 2005 Grape Crops in Order of Size | | | | | <u> </u> | | | | |
|---|--------|--------|--------|--------|----------|--------|-------|-------|-------|
| Variety | 2003 | 2002 | 2001 | 2000 | 1999 | 1998 | 1997 | 1996 | 1995 |
| Merlot | 3,003 | 2,853 | 2,432 | 1,346 | 1,423 | 794 | 454 | 341 | 351 |
| Chardonnay | 2,562 | 2,062 | 2,085 | 1,547 | 1,720 | 1,483 | 946 | 794 | 948 |
| Other | 1,487 | 1,234 | 964 | 865 | 700 | 1,939 | 575 | 641 | 932 |
| Pinot Noir | 1,325 | 1,454 | 1,296 | 892 | 982 | 630 | 536 | 454 | 609 |
| Pinot Blanc | 1,237 | 1,131 | 1,309 | 826 | 963 | 804 | 630 | 594 | 780 |
| Cabernet | 1,153 | 1,024 | 938 | 568 | 511 | 257 | 152 | 76 | 93 |
| Sauvignon | | | | | | | | | |
| Pinot Gris | 1,139 | 1,167 | 929 | 604 | 554 | 289 | 203 | 161 | 135 |
| Gewurztraminer | 1,018 | 899 | 765 | 521 | 561 | 472 | 417 | 297 | 467 |
| Cabernet Franc | 720 | 686 | 620 | 511 | 622 | 500 | 326 | 147 | 129 |
| Reisling | 681 | 559 | 478 | 433 | 523 | 731 | 606 | 692 | 825 |
| Sauvignon | 627 | 384 | 349 | 190 | 197 | 89 | - | - | - |
| Blanc | | | | | | | | | |
| Gamay Noir | 528 | 454 | 472 | 254 | 235 | 204 | 87 | - | - |
| Ehrenfelser | 271 | 182 | 221 | 218 | 339 | 280 | 178 | 276 | 392 |
| Auxerrois | 158 | 193 | 190 | 196 | 316 | 320 | 267 | 293 | 403 |
| Semillon | 145 | 115 | 77 | 62 | 53 | 71 | 39 | 61 | 78 |
| Chancellor | 141 | 121 | 138 | 87 | 114 | 134 | 159 | 143 | 319 |
| Bacchus | 126 | 162 | 152 | 186 | 216 | 190 | 176 | 168 | 274 |
| Marechal Foch | 114 | 113 | 175 | 98 | 121 | 129 | 167 | 154 | 134 |
| Chenin Blanc | 99 | 92 | 71 | 65 | 73 | 93 | 60 | 71 | 77 |
| Muller Thurgau | 98 | 107 | 76 | 83 | 102 | 95 | 66 | 97 | 163 |
| Kerner | 73 | 72 | 74 | 90 | 95 | 96 | 70 | 74 | 116 |
| Baco Noir | 59 | 78 | 56 | 115 | 141 | 156 | 107 | 135 | 248 |
| Optima | 50 | 35 | 53 | 52 | 46 | 53 | ı | ı | ı |
| Pinot Meunier | 48 | 53 | 49 | 37 | 46 | 12 | ı | - | - |
| Verdelet | 18 | 6 | 17 | 48 | 48 | 112 | 109 | 215 | 198 |
| Vidal Blanc | 16 | 17 | 151 | 128 | 256 | 255 | 273 | 218 | 347 |
| Total | 16,897 | 15,253 | 14,137 | 10,022 | 10,957 | 10,188 | 6,603 | 6,102 | 8,018 |

Source: BC Wine Institute

Table C2: BC Grape Variety Acreages and Percentages

| Variety - Reds | Acreage | % of Reds | % of Total | |
|--------------------------------|---------|-------------|------------|--|
| Merlot | 918 | 34% | 16.81% | |
| Pinot noir | 569 | 21% | 10.41% | |
| Cabernet Sauvignon | 435 | 16% | 7.97% | |
| Cabernet Franc | 202 | 8% | 3.70% | |
| Shiraz (Syrah) | 198 | 7% | 3.62% | |
| Gamay noir | 142 | 5% | 2.61% | |
| Other Red Varieties (20+) | 239 | 9% | 4.38% | |
| Total Red | 2,700 | 100% | 49.5% | |
| | | | | |
| Variety - White | Acreage | % of Whites | % of Total | |
| Chardonnay | 676 | 24% | 12.37% | |
| Pinot Gris | 454 | 16% | 8.30% | |
| Gewurztraminer | 389 | 14% | 7.12% | |
| Pinot Blanc | 310 | 11% | 5.67% | |
| Riesling | 236 | 9% | 4.32% | |
| Sauvignon blanc | 218 | 8% | 4.00% | |
| Ehrenfelser | 63 | 2% | 1.15% | |
| Other White Varieties (22+) | 416 | 15% | 7.61% | |
| Total White | 2762 | 100% | 50.5% | |
| Total Grapes | 5,462 | 100% | 100% | |

Source: BC Grape Acreage Report.²⁷

Table C3: BC VQA Varietal Breakdown – BC Market

| Wine Blend | \$ per Litre | 2003 Litre | 2002 Litre | % | % Share |
|-----------------|--------------|------------|------------|---------------|---------|
| | | Sales | Sales | Change | |
| Chardonnay | \$18.54 | 604,272 | 546,460 | 11% | 13.26% |
| Merlot | \$21.43 | 494,704 | 361,875 | 29% | 10.85% |
| Blended White | \$13.51 | 471,652 | 491,046 | -4% | 10.35% |
| Blended Red | \$16.00 | 466,371 | 386,097 | 21% | 10.23% |
| Pinot Gris | \$19.40 | 408,974 | 256,919 | 59% | 8.97% |
| Gewürztraminer | \$18.14 | 310,794 | 250,271 | 24% | 6.82% |
| Pinot Noir | \$20.80 | 309,296 | 256,738 | 20% | 6.79% |
| Pinot Blanc | \$16.30 | 301,838 | 274,922 | 10% | 6.62% |
| Riesling | \$16.74 | 152,728 | 151,484 | 1% | 3.35% |
| Sauvignon Blanc | \$17.82 | 119,451 | 98,773 | 21% | 2.62% |
| Cabernet Franc | \$20.28 | 115,321 | 92,248 | 25% | 2.53% |
| Cabernet | \$22.01 | 106,155 | 82,963 | 28% | 2.33% |
| Sauvignon | | | | | |
| Germanic White | \$16.10 | 91,885 | 95,663 | -4% | 2.02% |
| Red Premium | \$24.94 | 86,437 | 77,006 | 12% | 1.90% |
| Blend | | | | | |
| Hybrid Red | \$22.78 | 74,294 | 70,160 | 6% | 1.63% |
| Auxerrois | \$15.09 | 64,058 | 73,494 | -13% | 1.41% |
| Ehrenfelser | \$17.73 | 58,346 | 71,840 | -19% | 1.28% |
| Gamay Noir | \$16.83 | 50,496 | 43,467 | 16% | 1.11% |
| Red Vinifera | \$28.80 | 48,005 | 20,280 | 137% | 1.05% |
| Blush | \$14.64 | 42,798 | 45,227 | -5% | 0.94% |
| Sparkling | \$30.87 | 42,321 | 41,327 | 2% | 0.93% |
| Late Harvest | \$40.31 | 33,095 | 27,659 | 20% | 0.73% |
| Ice Wine | \$156.14 | 31,529 | 37,702 | -16% | 0.69% |
| White Premium | \$15.50 | 29,486 | 21,106 | 40% | 0.65% |
| Blend | | | | | |
| Chenin Blanc | \$19.15 | 25,242 | 24,182 | 4% | 0.55% |
| White Vinifera | \$21.69 | 4,566 | 5,982 | -24% | 0.10% |
| Port | \$39.79 | 3,353 | 3,081 | 9% | 0.07% |
| Pinot Meunier | \$20.24 | 3,317 | 4,612 | -28% | 0.07% |
| Semillon | \$20.17 | 3,021 | 2,559 | 18% | 0.07% |
| Chancellor | \$16.05 | 1,946 | 4,709 | -59% | 0.04% |
| Hybrid White | \$16.58 | 1,706 | 395 | 332% | 0.04% |
| | Ave: \$19.54 | 4,557,457 | 3,920,247 | Up 16% | 100.00% |

Source: BC Wine Institute. 25

Appendix D: Production Value

Table D1: Value of Wine Grape Production

| Year | Tons | Farm Gate Value |
|------|--------|------------------|
| | | (Millions of \$) |
| 1990 | 4,827 | 4.5 |
| 1991 | 3,843 | 3.6 |
| 1992 | 4,850 | 4.5 |
| 1993 | 8,652 | 8.1 |
| 1994 | 6,035 | 5.9 |
| 1995 | 8,018 | 8.5 |
| 1996 | 6,102 | 6.5 |
| 1997 | 6,603 | 7.4 |
| 1998 | 10,188 | 11.8 |
| 1999 | 10,957 | 14.8 |
| 2000 | 10,022 | 14.2 |
| 2001 | 14,137 | 21.2 |
| 2002 | 15,253 | 22.5 |
| 2003 | 16,897 | 23.5 |

Source: British Columbia Wine Institute, 2004

Credits /Sources of Information

- ⁴ BC Ministry of Agriculture, Food and Fisheries. BC Grape Industry Overview. Online. Available at: http://www.agf.gov.bc.ca/grape/overview.htm
- ⁵ BC Ministry of Agriculture, Food and Fisheries. BC Grapes for Processing by Variety 2002. Online. Available at: http://www.agf.gov.bc.ca/stats/berries/51-02.htm
- ⁶ BC Ministry of Agriculture, Food and Fisheries. BC's Top 25 Agricultural Commodities and National Ranking. (2002). Online. Available at: http://www.agf.gov.bc.ca/stats/1d.htm

¹ Economic Development Commission. Economic Profile: Agriculture. (2003). Online. Available at: http://www.edccord.com/pdf/economic_profile/agriculture_wine.pdf

² BC Wine Institute. Website. Online. Available at: www.winebc.com

³ Vancouver Island Vintners Association (VIVA). Online. Available at: http://www.islandwineries.ca/

⁷ British Columbia 2003 (Year End) Farm Income Estimate Highlights. (January 2004). Online. Available at: http://www.agf.gov.bc.ca/stats/finance/2003yearend.pdf.

⁸ BC Ministry of Agriculture, Food and Fisheries. Grapes and Wine. Online. Available at: http://www.agf.gov.bc.ca/aboutind/products/plant/grp_wine.htm.

⁹ Wines of Canada. British Columbia. Online. Available at: http://www.winesofcanada.com/bc.html.

¹⁰ BC Wine Institute. An Introduction to BC Wines. Online. Available at: http://www.bcwine.com/aboutbcwines.html.

¹¹ The University of British Columbia. Wine Research Centre launches. (February 2004). Online. Available at: http://www.publicaffairs.ubc.ca/media/releases/2004/mr-04-012.html.

¹² The British Columbia Amateur Winemakers Association. Online. Available at: http://www.bcawa.ca/bcawa/what.htm.

¹³ Association of British Columbia Winegrowers. Online. Available at: http://www.winegrowers.bc.ca/.

¹⁴ Canadian Vinters Association. Wine Growing Regions: British Columbia. Online. Available at: http://www.canadianvintners.com/canadianwines/bc.htm.

¹⁵ Canadian Vinters Association. Total Wine Sales by Province 1995-2002 Domestic vs. Imported. Online. Available at:

http://www.canadianvintners.com/statistics/TWS_dom_vs_imp.pdf.

- ¹⁷ BC Wine Institute. BC Wine Institute Annual Report 2002-2003. (2003). Published by the BC Wine Institute.
- ¹⁸ BC Wine Industry. BC Wine Institute statistics. Personal Communication May 7th, 2004 via email. Louise Corbiel.
- ¹⁹ Wines Northwest. British Columbia Wineries a Complete and Up-to date List. (2004). Online. Available at: http://www.winesnw.com/bcmerch.html.
- ²⁰ Wine Business Online. Aussie Record Wine Export Year not Enough to Empty Tanks. (December 2002). Online. Available at: http://www.winebusiness.com/SalesMarketing/webarticle.cfm?AID=63558&ISSUEID=6 3553
- ²¹ Crush Marketing. BC Wine Market Overview. Online. Available at: http://www.crushmarketing.ca/bc%20wine%20market.html
- ²² New Zealand Herald. Wine Boom Raises Spectre of Glut. (September 2003). Online. Available at: http://www.nzherald.co.nz/storydisplay.cfm?storyID=3050533&thesection=business&the

subsection=agriculture

- ²³ Provincial Agricultural Land Commission. Agricultural Land Reserve. Online. Available at: http://www.alc.gov.bc.ca/
- ²⁴ Agriculture and Agri-Food Canada. Pat Bowen personal communication.
- ²⁵ British Columbia Wine Institute. Marketing Plan 2004-2005.
- ²⁶ The Canadian Wine Industry Sub-Sector Profile. March 2003. Food Bureau. Agriculture and Agri-Food Canada. Online. Available at: http://www.agr.gc.ca/misb/fb-ba/index_e.php?s1=proc-trans&s2=prof&page=wine-vin
- ²⁷ BC Grape Acreage Report. August 2004. Mount Kobau Wine Services. .
- ²⁸ The BC Wine Act. Legislation. BC Ministry of Agriculture, Food and Fisheries. Online. Available at: http://www.agf.gov.bc.ca/ministry/legsum/BCWI.stm

34

¹⁶ Genome British Columbia. Genome BC Research Projects. Online. Available at: http://www.genomebc.ca/GBCScienceResearch/researchProjectsDetails.asp?id=g1p02.