United Kingdom

Official Title United Kingdom of Great Britain and Northern Ireland

General Information:

| Capital | London | | | | |
|---------------|-------------------|------------|---------------------|-----------------|--------|
| Total Area | 244,820 | km2 | Popula | ation (million) | 60.533 |
| Currency | 1 CA | N\$= | 0.48 Pound (GI | BP)(2006) | |
| National Holi | i day June | 16, Annive | sary of Her Majesty | y the Queen | |
| Language(s) | English, V | Velsh, Sco | Gaelic | | |

Political Information:

Type of State Constitutional monarchy

Type of Government

Parliamentary democracy. Bicameral parliament with a 659-seat House of Commons and a House of Lords (higher house). Prime Minister (leader of the largest party or coalition in parliament). Cabinet of Ministers appointed by the Prime Minister. Administrative divisions: 47 boroughs, 36 counties, 29 London boroughs, 12 cities and boroughs, 10 districts, 12 cities, 3 royal boroughs. Governing party: Labour Party (Lab) (majority government).

Head of State Her Majesty Queen

Elizabeth II (Accession 1952)

Head of Government

Prime Minister Gordon Brown (Lab)

Ministers Foreign Affairs: David Miliband (Lab) Chancellor of the Exchequer: Alistair Darling (Lab) Trade and Industry: John Hutton (Lab)

Main Political Parties

Labour Party (Lab), Conservative Party (Cons), Liberal Democrats (LibDem), Ulster Unionist Party (Northern Ireland) (UUP), Party of Wales (Plaid Cymru) (PC), Scottish National Party (SNP), Democratic Unionist Party (Northern Ireland) (DUP), Sinn Fein (Northern Ireland), Social Democratic and Labor Party (Northern Ireland) (SDLP).

House of Commons: Lab (352), Cons (196), LibDem (63), DUP (9), SNP (6), SF (5), PC (3), SDLP(3), UUP (1), IKHH (1), other (4).

Elections Monarchy is hereditary. House of Commons: 5 year term; last election was held in May 2005.

Economic Information: (2006)

| United Kingdom | Canada | |
|---|--|--|
| \$2,720.63 | \$1,446.29 | |
| \$44,944.56 | \$44,389.93 | |
| 2.8 | 2.8 | |
| 2.3 | 2 | |
| 5.4 | 6.3 | |
| ent: (2006) | | |
| Canadian Exports to United Kingdom | | |
| Canadian Imports from United Kingdom | | |
| Foreign Direct Investment in Canada Canadian Direct Investment to United Kingdom | | |
| | \$2,720.63 \$44,944.56 2.8 2.3 5.4 ent: (2006) ited Kingdom Inited Kingdom t in Canada | |

Representation:

Foreign Representation in Canada

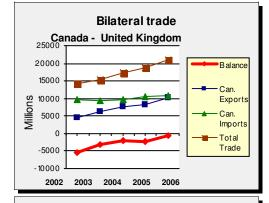
High Commissioner Anthony Cary

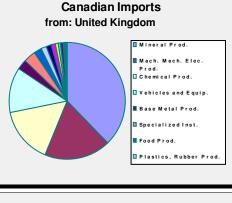
Canadian Representation Abroad

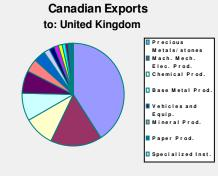
High Commissioner James Wright











Sources: Statistics/Industry Canada http://strategis.ic.gc.ca IMF http://www.imf.org/external/data.htm InfoExport http://www.infoexport.gc.ca

international.gc.ca

November 2007