# T1-2006 Federal Worksheet

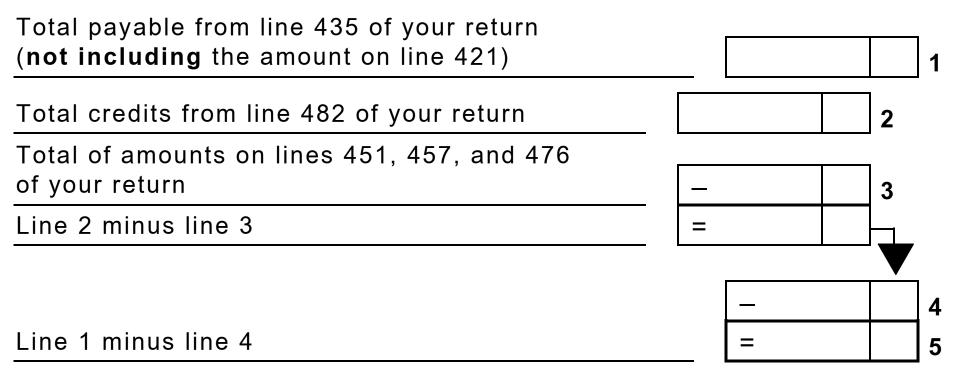
Use the following charts to make your calculations according to the line instructions contained in your "General Income Tax and Benefit Guide".

Keep this worksheet for your records. **Do not attach it to the return you send us.** 

continue on next page 🔶

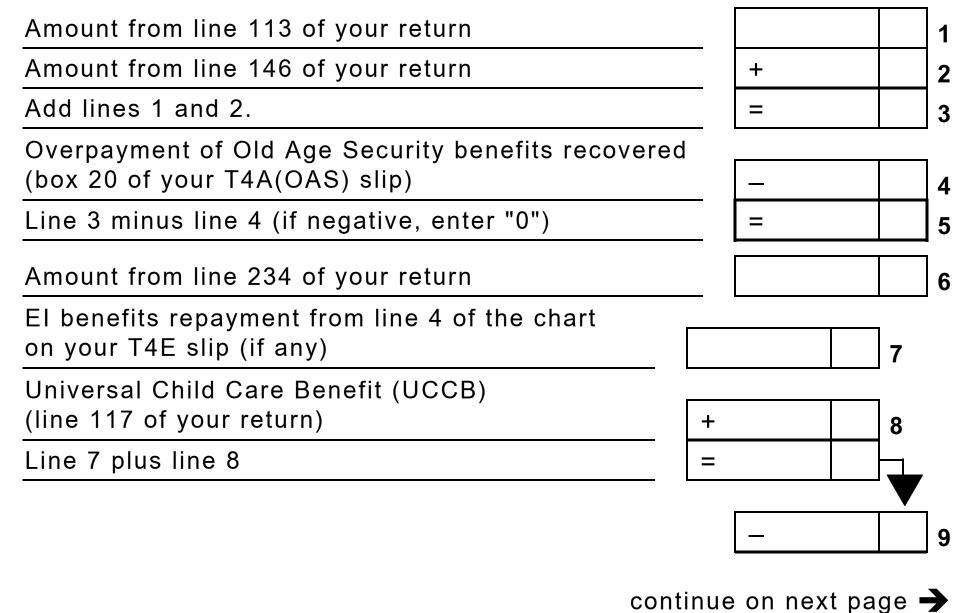
### Instalments

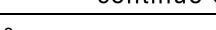
For details, see "Should you be paying your taxes by instalments?" in the guide.



You may have to pay your 2007 taxes by instalments if for 2007, and for either 2006 or 2005, the amount on line 5 is more than \$1,200.

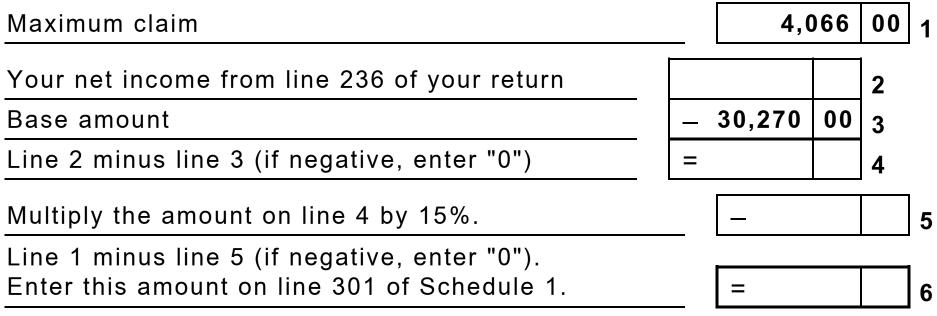
## Line 235 – Social benefits repayment



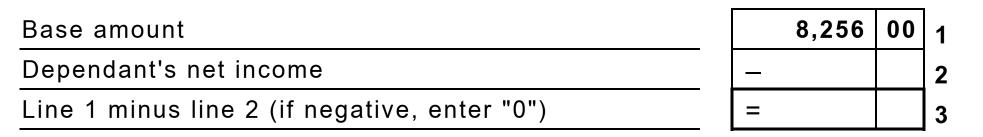


Line 6 minus line 9	=		10
Base amount	- 62,144	00	11
Line 10 minus line 11 (if negative, enter "0")	=		12
Multiply the amount on line 12 by 15%.	=		13
Enter the amount from line 5 or line 13, whichever is <b>less.</b>			14
Enter the amount from line 7 on page 3 [above] (if any).	+		15
Add lines 14 and 15. Enter this amount on lines 235 and 422 of your return.	=		16

## Line 301 – Age amount



### Line 305 – Amount for an eligible dependant



Enter, on line 305 of Schedule 1, **\$7,505** or the amount on line 3, whichever is **less.** 

Attach Schedule 5 to your return to provide details for this dependant.

#### Line 306 – Amount for infirm dependants age 18 or older

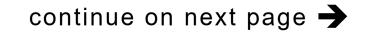
If your dependant's net income for 2006 was \$9,513 or more, you cannot make a claim.

Base amount	9,513	00	] 1
Dependant's net income	_		2
Line 1 minus line 2; if the result is more than \$3,933, enter \$3,933.	=		3
If you claimed this dependant on line 305 of Schedule 1, enter the amount claimed.	_		4
Allowable amount for this dependant: line 3 minus line 4 (if negative, enter "0")	=		] 5

#### Complete this calculation for each dependant.

Enter, on line 306 of Schedule 1, the total amount claimed for all dependents.

Attach Schedule 5 to your return to provide details for each dependant.



## Line 314 – Pension income amount

Amount from line 115 of your return

Annuity payments from line 129 of your return (box 16 of your T4RSP slip) only if you were age 65 or older on December 31, 2006, or you received the payments because of the death of your spouse or common-law partner.


Add lines 1 and 2.

Foreign pension income included on line 115 and deducted on line 256


Income from a U.S. individual retirement account (IRA) included on line 115

Excess amounts from a RRIF included on line 115 and transferred to an RRSP, another RRIF, or an annuity.


Add lines 4, 5, and 6.

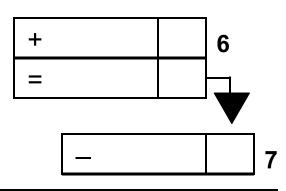


1









= 8

Enter, on line 314 of Schedule 1, **\$2,000** or the amount on line 8, whichever is **less**.

continue on next page 🗲

#### Line 315 – Caregiver amount

If your dependant's net income for 2006 was \$17,363 or more, you cannot make a claim.

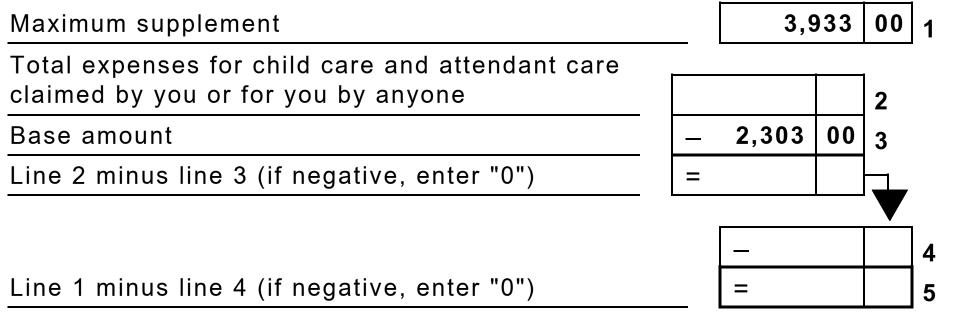
Base amount	17,363	00	1
Dependant's net income	_		2
Line 1 minus line 2; if the result is more than \$3,933, enter \$3,933.	=		3
If you claimed this dependant on line 305 of Schedule 1, enter the amount claimed.	_		]4
Allowable amount for this dependant: line 3 minus line 4 (if negative, enter "0")	=		5

#### Complete this calculation for each dependant.

Enter, on line 315 of Schedule 1, the total amount claimed for all dependents.

Attach Schedule 5 to your return to provide details for each dependant.

#### Line 316 – Disability amount (for self) (calculation if you were under age 18 on December 31, 2006)



Enter, on line 316 of Schedule 1, \$6,741 **plus** the amount on line 5 (maximum claim \$10,674) unless this chart is being completed for the chart for line 318.

continue on next page 🗲

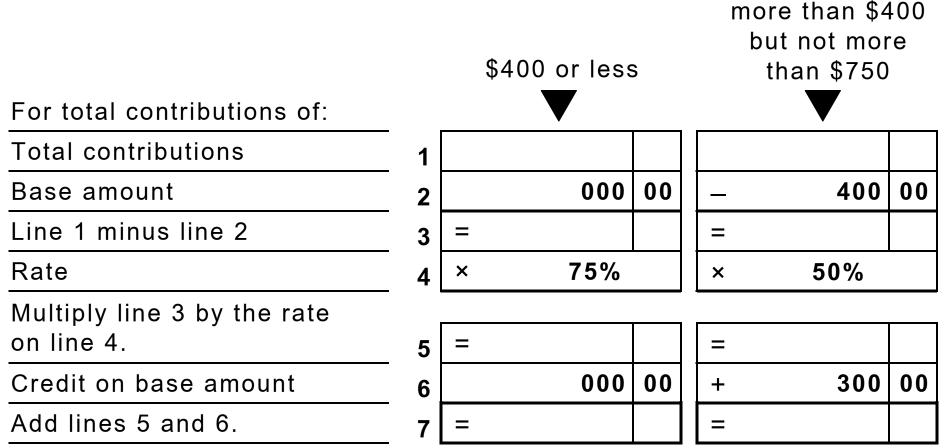
## Line 318 – Disability amount transferred from a dependant

Base amount	6	6,741	00	1
If the dependant was under age 18 on December 31, 2006, enter the amount from line 5 of his or her chart for line 316. Otherwise, enter "0".	+			] _
Add lines 1 and 2.	=			23
Total of amounts your dependant can claim on lines 9 to 24 of his or her Schedule 1	+		<u> </u>	] 4
Add lines 3 and 4.	=			5
Dependant's taxable income from line 260 of his or her return	_			6
Line 5 minus line 6 (if negative, enter "0")	=			7

Enter, on line 318 of Schedule 1, the amount on line 3 or line 7, whichever is **less.** 

## Line 410 – Federal political contribution tax credit

If your total federal political contributions (line 409) were \$1,275 or more, enter \$650 on line 410 of Schedule 1.

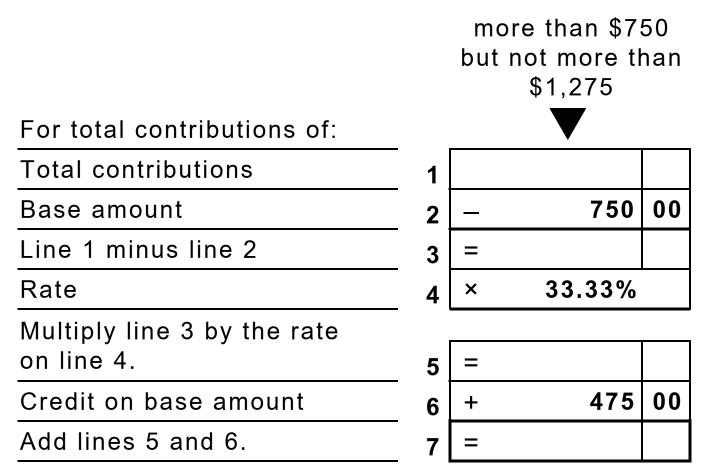


Enter the amount on line 7 on line 410 of Schedule 1.

continue on next page 🗲

### Line 410 – Federal political contribution tax credit (cont'd)

If your total federal political contributions (line 409) were \$1,275 or more, enter \$650 on line 410 of Schedule 1.



Enter the amount on line 7 on line 410 of Schedule 1.

#### Line 452 – Refundable medical expense supplement

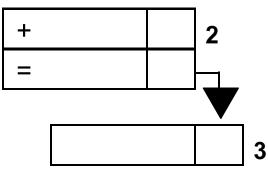
**Read** the **conditions** for line 452 in your guide to determine if you can claim this credit.

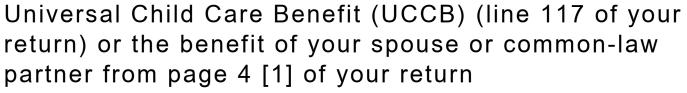
Your net income from line 236 of your return

Net income of your spouse or common-law partner from page 4 [1] of your return

Add lines 1 and 2.



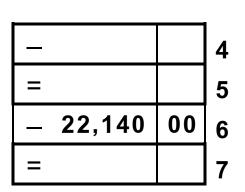


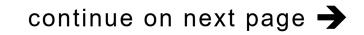


Adjusted family net income: line 3 minus line 4

Base amount

Line 5 minus line 6 (if negative, enter "0")





Enter **\$1,000** or 25% of the total of line 215 (of your return) and line 332 (of Schedule 1), whichever is **less**.

	8
_	9
=	10

Multiply the amount on **line 7** by 5%.

Line 8 minus line 9 (if negative, enter "0"). Enter this amount on line 452 of your return.