T1-2006

Tuition, Education, and Textbook Amounts

Schedule 11

See line 323 in the guide for more information.

Only the student can complete this federal schedule and attach it to his or her return. Use it to:

- calculate your tuition, education, and textbook amounts;
- determine the amount available to transfer to a designated individual;
 and
- determine the unused amount, if any, available for you to carry forward to a future year.

Tuition, education, and textbook amounts claimed by the student for 2006

Unused federal tuition and education among your 2005 "Notice of Assessment" or "No			
Reassessment"			
Eligible tuition fees paid for 2006	320	4	2
	continue on	next pag	e →

Education and textbook amounts for 2006

Calculating your part-time amount: use column B of Forms T2202, T2202A, TL11A, and TL11C. Do not include any month that is also included in column C. Only one claim per month (maximum 12 months)

Education amount:

number of months from column B	× \$120 =		3
Textbook amount:			
number of months from column B	× \$20 =	+	4
Line 3 plus line 4	<u>. </u>	=	

321 +

Calculating your full-time amount:

use column C of Forms T2202, T2202A, TL11A, and TL11C. Only one claim per month (maximum 12 months)


Education amount:

number of months from column C

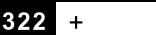
Textbook amount:

number of months from column C

 \times \$65 =

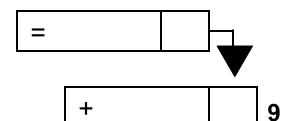


Line 6 plus line 7



8

Total 2006 tuition, education, and textbook amounts: Add lines 2, 5, and 8.



continue on next page -

1 2 3
_
13
1_
1
15
1

Total tuition, education, and textbook amounts claimed for 2006: add lines 14 and 16.		
Enter this amount on line 323 of Schedule 1.	=	17
Transfer/Carryforward of unused amount		
Amount from line 10		18
Amount from line 17	_	19
Total unused amount Line 18 minus line 1	9 =	20
If you are transferring an amount to another individu continue on line 21. Otherwise, enter the amount from line 20 on line 25		
Enter the amount from line 9; if it is more than \$5,000, enter \$5,000.		21
Amount from line 16	_	22
Line 21 minus line 22 Maximum transferable (if negative, enter "0")	=	23

continue on next page →

You can transfer all or part of the amount on line 23 to your spouse or common-law partner, or to your or your spouse or common-law partner's parent or grandparent. To do this, you have to designate the individual on your Form T2202, T2202A, TL11A, or TL11C and specify the federal amount that you are transferring to him or her. Enter the amount you are transferring on line 24 below.

Note: If your spouse or common-law partner is claiming an amount for you on line 303 or line 326 of his or her Schedule 1, you cannot transfer an amount to your or your spouse or common-law partner's parent or grandparent.

Federal amount transferred (cannot be more than line 23)

327 – 24

Unused federal amount available to carry forward to a future year

Line 20 minus line 24

= 25

The person claiming the transfer should not attach this schedule to his or her return.