

## Provincial Tuition and Education Amounts

Only the student must complete this schedule. Use it to:

- calculate your Alberta tuition and education amounts to claim on line 5856 of your Form AB428;
- determine the provincial amount available to transfer to another designated individual; and
- determine the unused provincial amount, if any, available for you to carry forward to a future year.

Only the student attaches a copy of this schedule to his or her return.

## Alberta tuition and education amounts claimed by the student for 2006

Unused Alberta tuition and education amounts from your 2005 "Notice of Assessment" or "Notice of Reassessment" \*

Eligible tuition fees paid for 2006

5914

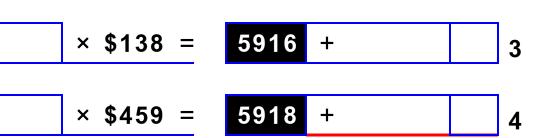
1

2

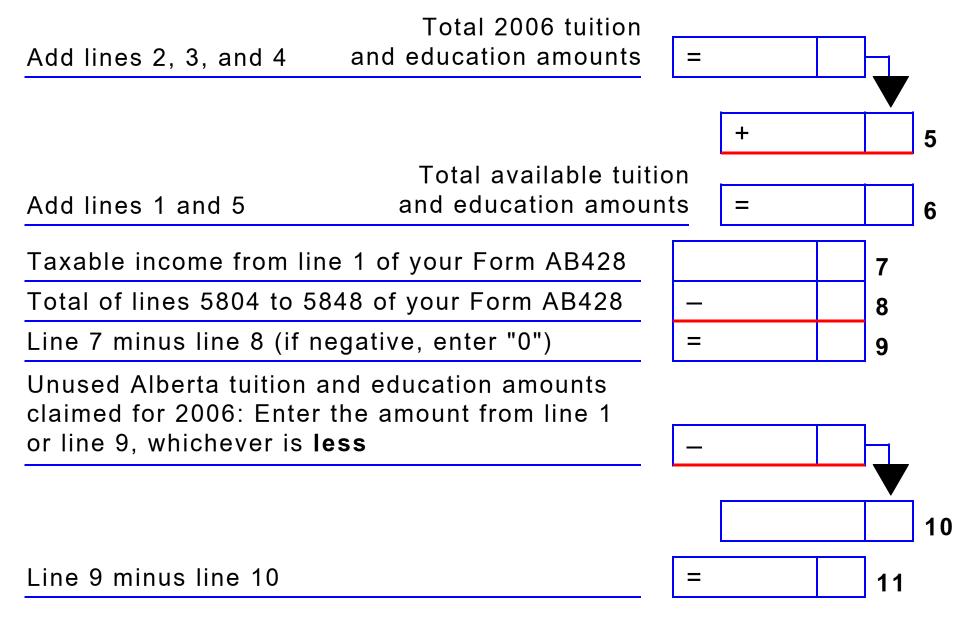
Education amount for 2006: Use columns B and C of forms T2202, T2202A, TL11A, and TL11C (only one claim per month, **maximum 12 months**)

Enter the number of months from Column **B** (do not include any month that is also included in Column C)

Enter the number of months from Column **C** 



\* If you resided in another province or territory on December 31, 2005, enter on line 1 the unused federal tuition and education amount from your 2005 "Notice of Assessment" or "Notice of Reassessment".



continue on next page 🔶

2006 tuition and education amounts claimed for 2006: Enter the amount from line 5 or line 11, whichever is **less** 

Add lines 10 and 12. Enter this amount on line 5856 of your Form AB428. Alberta tuition and education amounts claimed by the student for 2006



12

+

## Transfer/Carryforward of unused amount

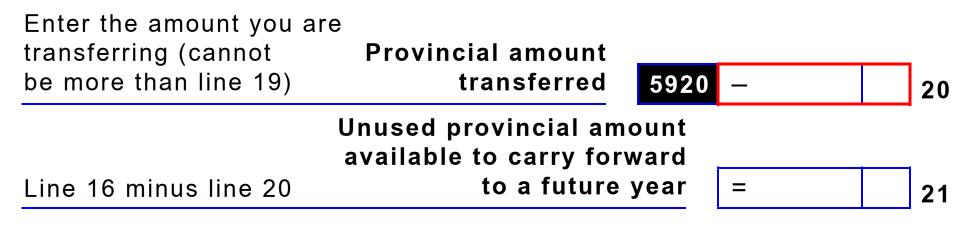
Amount from line 6			14
Amount from line 13		_	15
Line 14 minus line 15	Total unused amount	=	16

If you are transferring an amount to another individual, continue on line 17. **Otherwise,** enter the amount from line 16 on line 21.

Enter the amount from line 5; if it is more than \$5,000, enter \$5,000			17
Amount from line 12		_	18
Line 17 minus line 18			
(if negative, enter "0")	Maximum transferable	=	19

You can transfer all or part of the amount on line 19 to your spouse or common-law partner, to his or her parent or grandparent, or to your parent or grandparent. To do this, you have to **designate** the individual and **specify the provincial amount** that you are transferring to him or her on Form T2202, T2202A, TL11A, or TL11C. Enter the amount on line 20 on page 6 [below].

**Note:** If you have a spouse or common-law partner, special rules may apply; see line 5856 in the forms book.



The person claiming the transfer should not attach this schedule to his or her return.