ВИЛО 2006 2007

PUBLIC ACCOUNTS

Revenue, appropriations, expenditure and investments of the consolidated revenue fund and financial information on the special funds of the gouvernement du Québec

Fiscal year ended March 31, 2007

Québec 📲

PUBLIC ACCOUNTS 2006-2007 VOLUME 2

REVENUE, APPROPRIATIONS, EXPENDITURE AND INVESTMENTS OF THE CONSOLIDATED REVENUE FUND AND

FINANCIAL INFORMATION ON THE SPECIAL FUNDS OF THE GOUVERNEMENT DU QUÉBEC

Fiscal year ended March 31, 2007

Published in accordance with section 86 of the Financial Act (R.S.Q., c. A-6.001)



Public accounts 2006-2007 – Volume 2

Legal deposit - Bibliothèque et Archives nationales du Québec December 2007 ISBN 978-2-550-50929-5 (Printed) ISBN 978-2-550-50930-1 (PDF)

ISSN 0706-2850

© Gouvernement du Québec, 2007

TABLE OF CONTENTS

SECTION

EXPLANATORY NOTES

Contents of volume List and definition of expenditure supercategories, categories and other costs

Summary of revenue, appropriations, expenditure and other costs, report of excess expenditure and other costs over appropriations and statement of use of appropriations	1
Detail of revenue, appropriations, expenditure and other costs	2
Summary financial information on the special funds	3

CONTENTS OF VOLUME

Volume 2 is divided into three sections. The first two sections report on the operations of entities whose revenue is paid into the Consolidated Revenue Fund or the Health Services Fund and entities whose operating activities are paid for out of these funds using appropriations allotted by Parliament. Such entities include government departments and budgetary agencies, the National Assembly and the persons designated by it and the other portfolios. The third section reports on summary financial information on the special funds.

For presentation purposes, this publication uses the term "portfolio" to represent the National Assembly, the persons designated by it and each of the other portfolios.

Section 1 contains summary information on revenue, appropriations, expenditure and other costs as well as the report of excess of expenditure and other costs over appropriations and the statement of use of appropriations.

Section 2 contains, for each portfolio, the detail of revenue, expenditure, other costs and appropriations, adjusted in the case of permanent appropriations for expenditure and investment costs incurred in addition to the amounts indicated in the initial appropriations, the supplementary appropriations and the special warrant.

More specifically, this section discusses:

- revenue by category, subcategory and sub-subcategory;
- authorized appropriations, expenditure and other costs by program, element, supercategory and category;
- transfers by financial assistance category and category of beneficiary.

The accounting methods used to record revenue, expenditure and other costs comply with the accounting policies announced in the government's consolidated Financial Statements (Volume 1).

Section 3 contains summary financial information for each special fund: revenue and expenditure, assets and liabilities and fund balance.

In this volume, figures in the thousands of dollars may vary by \$1 000 (up or down) from the dollar value indicated, due to rounding.

Information concerning remuneration, suppliers of goods and services, beneficiaries of transfers and special funds that received appropriations are available for consultation on the Ministère des Finances website (www.finances.gouv.gc.ca).

LIST AND DEFINITION OF EXPENDITURE SUPERCATEGORIES, CATEGORIES AND OTHER COSTS

SUPERCATEGORIES

Remuneration

This supercategory includes operating expenditures incurred for regular remuneration, overtime and certain other indemnities paid directly by the government to permanent and part-time employees and temporary employees, such as students and seasonal public sector employees. It also includes the salary and indemnities paid to members of the National Assembly, judges and members of the Sûreté du Québec, employee benefits and other contributions paid by the government in its capacity of employer;

♦ Operating

This supercategory includes operating expenditures incurred for the acquisition, rental and use of goods and services, and the depreciation of fixed assets. It excludes expenditure linked to remuneration;

♦ Debt service

This supercategory includes debt service interest charges, the interest on the retirement plans account, the amortization of deferred expenses and unrealized exchange gains and losses, foreign exchange expenditures and the costs associated with debt management;

♦ Allocation to a special fund

This supercategory includes the expenditures incurred by a government department or agency to assume all or part of the expenditures charged to a special fund it administers, notably to ensure financial balance;

♦ Transfer

This supercategory includes the expenditures incurred for payments to recipients for the purpose of providing various forms of financial support - not expenditures that constitute direct purchases of goods and services for the government;

6

LIST AND DEFINITION OF EXPENDITURE SUPERCATEGORIES, CATEGORIES AND OTHER COSTS (cont'd)

SUPERCATEGORIES (cont'd)

Bad debts and other provisions

This supercategory includes expenditures resulting from the fluctuation in the "Provision for bad debts" and the "Provision for losses on financial initiatives guaranteed by the government";

Fixed assets

This supercategory is included in the capital budget. It includes expenses incurred for acquiring, building, developing and improving fixed assets. It also includes "Remuneration", "Operating" and "Debt service" costs, when they are incurred for investment in fixed assets;

♦ Loans, investments, advances and others

This supercategory is included in the capital budget. It contains such items as payments to be made to acquire certain assets. It includes the contribution of capital and advances granted to government agencies and corporations, the acquisition of shares or bonds of government corporations or other corporations, and loans granted to municipalities, non-profit organizations or natural or legal persons in the private sector. This supercategory also incorporates advances for the establishment or operation of local funds, advances to government employees and payments for inventory acquisitions. It also includes disbursements that do not involve expenditure; such commitments are posted to the net debt and the accumulated deficit.

CATEGORIES

The **categories** "*R*emuneration", "Operating", "Debt service", "Doubtful accounts and other provisions", "Fixed assets" and "Loans, investments, advances and others" are the sole components of the supercategories of the same name and have the same definitions.

The supercategories "Transfer" and "Allocation to a special fund" are divided into the following categories:

- Transfer Remuneration includes transfers for the remuneration of the personnel of government agencies and government corporations, including agencies in the education and health and social services networks;
- Transfer Operating includes the operating expenditures, other than remuneration, of government agencies and government corporations and of agencies in the education and health and social services networks;
- Transfer Capital includes transfers for the acquisition of subsidized fixed assets, including repayment of the principal on loans taken out for fixed assets;
- Transfer Interest includes transfers for interest payments on loans contracted for fixed assets, when the debt service of a recipient government agency, government corporation, institution or establishment is completely or partially assumed by the government;
- Transfer Support includes transfers for the financial support paid to recipients other than those mentioned in the supercategories "Transfer - Remuneration", "Transfer - Operating", "Transfer - Capital" and "Transfer - Interest" categories;
- Allocation to a special fund Remuneration includes the allocations for the remuneration of the personnel assigned to a special fund;
- Allocation to a special fund Operating includes the allocations for the operating expenditures, other than remuneration, of a special fund;
- Allocation to a special fund Capital includes the allocations for the depreciation of any fixed asset posted to a special fund;
- Allocation to a special fund Interest includes the allocations for interest and other charges inherent in a debt posted to a special fund;
- Allocation to a special fund Support includes the allocations for the payments used to provide recipients with various forms of financial support.



SUMMARY OF REVENUE, APPROPRIATIONS, EXPENDITURE AND OTHER COSTS, REPORT OF EXCESS EXPENDITURE AND OTHER COSTS OVER APPROPRIATIONS AND STATEMENT OF USE OF APPROPRIATIONS

SECTION 1

SUMMARY OF REVENUE, APPROPRIATIONS, EXPENDITURE AND OTHER COSTS, REPORT OF EXCESS EXPENDITURE AND OTHER COSTS OVER APPROPRIATIONS AND STATEMENT OF USE OF APPROPRIATIONS

TABLE OF CONTENTS

Summary of revenue by category	1-2
Summary of miscellaneous revenue and revenue from Government of Canada transfers	1-2
Summary of expenditure budget and appropriations authorized for expenditure	1-4
Report of excess expenditure and other costs over appropriations and statement of use of appropriations	1-6
Summary of appropriations, expenditure and other costs by portfolio	1-8
Summary of appropriations, expenditure and other costs by mission	1-12
Summary of authorized appropriations and expenditure by portfolio, government department or agency and expenditure supercategory	1-32
Summary of transfer expenditure	1-40
Summary of allocations to a special fund	1-42
Summary of remuneration by supercategory	1-43

SUMMARY OF REVENUE BY CATEGORY

Fiscal year ended March 31, 2007

(in thousands of dollars)

	Detail		Income &		
	page		property	Consumption	Duties &
			taxes	taxes	permits
1	2-3	Assemblée nationale			
2	2-11	Personnes désignées par l'Assemblée nationale			
3	2-19	Affaires municipales et Régions			4 485
4	2-34	Agriculture, Pêcheries et Alimentation			12 953
5	2-43	Conseil du trésor et Administration gouvernementale			
6	2-53	Conseil exécutif			
7	2-63	Culture et Communications			
8	2-74	Développement durable, Environnement et Parcs			4 696
9	2-83	Développement économique, Innovation et Exportation			1 122
10	2-91	Éducation, Loisir et Sport			20
11	2-103	Emploi et Solidarité sociale			
12	2-111	Famille, Aînés et Condition féminine			9 278
13	2-120	Finances	5 052 540		
14	2-131	Immigration et Communautés culturelles			32 003
15	2-138	Justice			1 274
16	2-149	Relations internationales			
17	2-155	Ressources naturelles et Faune			162 076
18	2-164	Revenu	23 258 749	12 651 015	48 216
19	2-173	Santé et Services sociaux			1 580
20	2-182	Sécurité publique			36 101
21	2-191	Services gouvernementaux			
22	2-204	Transports			741 512
23	2-213	Travail			
			28 311 289	12 651 015	1 055 316

SUMMARY OF MISCELLANEOUS REVENUE AND REVENUE FROM GOVERNMENT OF CANADA TRANSFERS

Fiscal year ended March 31, 2007 (in thousands of dollars)

			Miscellaneous	
De	etail		revenue and	Specific
pa	age		other	purpose
			receipts -	accounts
1 2-3	-3	Assemblée nationale	2 801	2 610
2 2-1	-11	Personnes désignées par l'Assemblée nationale	794	
3 2-1	19	Affaires municipales et Régions	2 104	
4 2-3	-34	Agriculture, Pêcheries et Alimentation	15 861	9 063
5 2-4	43	Conseil du trésor et Administration gouvernementale	16 219	
6 2-5	-53	Conseil exécutif	178	41
7 2-6	-63	Culture et Communications	3 057	2 058
8 2-7	-74	Développement durable, Environnement et Parcs	7 028	3 869
9 2-8	-83	Développement économique, Innovation et Exportation	9 205	194
0 2-9	-91	Éducation, Loisir et Sport	51 311	1 272
1 2-1	103	Emploi et Solidarité sociale	108 399	181
2 2-1	111	Famille, Aînés et Condition féminine	3 686	
3 2-1	120	Finances	355 221	138 118
4 2-1	131	Immigration et Communautés culturelles	1 714	119
5 2-1	138	Justice	126 308	3 507
6 2-1	-149	Relations internationales	679	564
7 2-1	155	Ressources naturelles et Faune	52 657	1 970
8 2-1	164	Revenu	853 629	127 470
9 2-1	173	Santé et Services sociaux	153 107	54 122
20 2-1	182	Sécurité publique	17 279	8 231
21 2-1	191	Services gouvernementaux	742	
2 2-2	204	Transports	15 777	182
23 2-2	213	Travail	(2 044)	2 146
			1 795 712	355 717

	Je	Total revenu	Revenue from		Revenue	
			Government	Total	from	
	2006	2007	of Canada	own-source	Government	Miscellaneous
		1	transfers	revenues	enterprises	revenue
	225	191		191		191
:	854	794		794		794
:	6 753	6 589		6 589		2 104
	12 531	19 751		19 751		6 798
	9 077	16 219		16 219		16 219
	366	137		137		137
	1 248	999		999		999
	7 491	7 855		7 855		3 159
1	11 752	10 133		10 133		9 011
1	134 497	159 034	108 975	50 059		50 039
1	780 879	762 876	654 658	108 218		108 218
1	12 523	12 964		12 964		3 686
1:	18 703 521	20 937 258	9 939 029	10 998 229	5 728 586	217 103
1	202 773	233 168	199 570	33 598		1 595
1	171 160	150 229	26 154	124 075		122 801
1	87	115		115		115
1	229 976	212 763		212 763		50 687
1	34 385 980	36 684 139		36 684 139		726 159
1	221 548	187 479	86 914	100 565		98 985
2	43 061	45 157	8	45 149		9 048
2	656	742		742		742
2	746 267	757 238	131	757 107		15 595
2	29 475	(4 190)		(4 190)		(4 190)
	55 712 700	60 201 640	11 015 439	49 186 201	5 728 586	1 439 995

	Total		Revenue from
	Government	Specific	Government
Miscellaneous	of Canada	purpose	of Canada
revenue	transfers	- accounts =	transfers
191			
794			
2 104	59 484	59 484	
6 798	208 257	208 257	
16 219			
137			
999			
3 159	694	694	
9 011			
50 039	240 933	131 958	108 975
108 218	655 044	386	654 658
3 686			
217 103	9 939 029		9 939 029
1 595	199 570		199 570
122 801	26 615	461	26 154
115			
50 687	407	407	
726 159			
98 985	86 914		86 914
9 048	4 822	4 814	8
742			
15 595	43 057	42 926	131
(4 190)			
1 439 995	11 464 826	449 387	11 015 439

SUMMARY OF EXPENDITURE BUDGET AND APPROPRIATIONS AUTHORIZED FOR EXPENDITURE

Fiscal year ended March 31, 2007

(in thousands of dollars)

		Expenditure budget	Expenditure not requiring appropria- tions ¹	Initial appropriations ²
			(-)	=
1	Assemblée nationale	100 262	4 836	95 426
2	Personnes désignées par l'Assemblée	00.577	0.450	04.405
	nationale	63 577	2 152	61 425
3	Affaires municipales et Régions	1 847 445	3 135	1 844 310
4	Agriculture, Pêcheries et Alimentation	673 377	9 445	663 932
5	Conseil du trésor et Administration gouvernementale	823 165	30	823 135
6	Conseil exécutif	266 436	715	265 721
7	Culture et Communications	579 583	1 535	578 048
8	Développement durable, Environnement et Parcs	190 170	8 717	181 453
9	Développement économique, Innovation et Exportation	618 500	2 825	615 675
10	Éducation, Loisir et Sport	12 797 857	14 003	12 783 854
10	Emploi et Solidarité sociale	4 033 266	1 165	4 032 101
12	Famille, Aînés et Condition féminine	1 734 877	3 728	1 731 149
13	Finances (excluding debt service)	162 304	611	161 693
14	Immigration et Communautés culturelles	105 760	2 560	103 200
15	Justice	630 861	15 169	615 692
16	Relations internationales	99 696	1 031	98 665
17	Ressources naturelles et Faune	380 169	15 735	364 434
18	Revenu	804 173	1 848	802 325
19	Santé et Services sociaux	22 114 507	1 575	22 112 932
20	Sécurité publique	916 041	17 227	898 814
21	Services gouvernementaux	40 860	750	40 110
22	Tourisme	139 268		139 268
23	Transports	1 959 654	115 936	1 843 718
24	Travail	32 196	848	31 348
	Total for programs	51 114 004	225 576	50 888 428
	Finances (debt service)	7 205 000		7 205 000
	Total	58 319 004	225 576	58 093 428

1 Forecasts for depreciation expenses of 225 576.

2 Appropriations for the current year, including deferred funding, and funding voted on over more than one year.

3 Supplementary appropriations authorized under legislation, associated with the net voted appropriations, associated with proceeds from sales, transfers, jurisdiction changes and other permanent appropriations.

4 Including the amount 60 793 for the transfer of appropriations for inventories acquisitions as part of the 2006-2007 accounting reform.

5 Including depreciation expenses of 234 399 and use of inventories of 60 793.

	Expenditure	Expenditure not requiring appropria- tions ⁵	Expenditure excluding expenditure not requiring appropriations	Appropriations authorized for expenditure	Change in appropriations ³
	=	+			+, (-)
	106 746	5 282	101 464	102 108	6 682
	130 560	1 967	128 593	133 255	71 830
	1 859 528	2 686	1 856 842	1 857 134	12 824
	693 231	9 057	684 174	684 783	20 851
	697 184	16	697 168	713 772	(109 363)
	233 267	443	232 824	253 508	(12 213)
	591 178	1 924	589 254	589 982	11 934
	190 908	9 429	181 479	185 190	3 737
	519 217	2 205	517 012	611 204	(4 471)
1	12 637 951	13 616	12 624 335	12 651 315	(132 539)
1	4 084 703	132	4 084 571	4 085 688	53 587
1	1 724 933	6 329	1 718 604	1 740 771	9 622
1	86 602	1 201	85 401	119 350	(42 343)
1	125 005	1 745	123 260	123 278	20 078
1	727 418	14 552	712 866	719 088	103 396
1	101 709	2 070	99 639	99 639	974
1	462 755	15 053	447 702	447 777	83 343
1	1 085 662	1 065	1 084 597	1 105 666	303 341
1	22 452 505	1 528	22 450 977	22 387 687	274 755
2	985 664	16 600	969 064	969 068	70 254
2	116 631	4 075	112 556	121 683	81 573
2	143 418		143 418	143 418	4 150
2	2 003 696	183 354	1 820 342	1 820 840	(22 878) 4
2	35 428	863	34 565	37 900	6 552
	51 795 899	295 192	51 500 707	51 704 104	815 676
	7 000 150		7 000 150	7 000 150	(204 850)
	58 796 049	295 192	58 500 857	58 704 254	610 826

REPORT OF EXCESS EXPENDITURE AND OTHER COSTS OVER APPROPRIATIONS AND STATEMENT OF USE OF APPROPRIATIONS

Fiscal year ended March 31, 2007

REPORT OF EXCESS EXPENDITURE AND OTHER COSTS OVER APPROPRIATIONS

Parliament authorizes the government, under legislation respecting annual appropriations (voted appropriations) and through permanent appropriations provided for in other legislation, to acquire fixed assets and pay expenditures, loans, investments, advances and other disbursements out of the Consolidated Revenue Fund.

All programs, be they related to the National Assembly, the persons designated by the National Assembly or other portfolios, comprise voted appropriations and permanent appropriations, as the case may be. There is no limit to authorized expenditures using permanent appropriations. Unexpended voted appropriations at fiscal year-end become lapsed and must be written off, unless stipulated otherwise in the legislation. Excess expenditure and other costs over voted appropriations must be entered in the year-end statement and paid out of the following year's appropriations. A report on this excess, if one occurs, must be included in the Public Accounts in accordance with section 86 of the Financial Administration Act (R.S.Q., c. A-6.001).

The statement of use of appropriations for the fiscal year ended March 31, 2007 shows that there were no excess expenditures or other government costs recorded in the accounts for voted appropriations during the year, with the exception of 141 510 thousand under Program 3 – Compensation in lieu of taxes and financial assistance to municipalités – Affaires municipales et Régions portfolio, 218 857 thousand under Program 2 – Regional Operations – Santé et Services sociaux portfolio, 505 355 thousand under Program 1 – Secrétariat du Conseil du trésor – Conseil du trésor et Administration gouvernementale, 84 200 thousand under Program 4 – Preschool, primary and secondary education and 41 420 thousand under Program 5 – Higher education – Éducation, Loisir et Sport portfolio, which will be charged to the appropriations allocated by Parliament for this purpose in 2007-2008 in keeping with section 25 of the Financial Administration Act (R.S.Q., c. A-6.001). For the other programs, these appropriations were sufficient to record all expenditures and other costs incurred for goods and services acquired, allocations and transfers due chargeable to these appropriations.

partour

Jean Houde Deputy Minister of Finance

and Brisment

Carole Boisvert, CA Comptroller of Finance

Québec, November 29, 2007

REPORT OF EXCESS OF EXPENDITURE AND OTHER COSTS OVER APPROPRIATIONS AND STATEMENT OF USE OF APPROPRIATIONS (cont'd)

Fiscal year ended March 31, 2007

(in thousands of dollars)

AUTHORIZED EXPENDED UNEXPENDED APPROPRIATIONS APPROPRIATIONS APPROPRIATIONS	Permanent
	Permanent
	Permanent
Carry-	Permanent
Voted Permanent Voted Permanent overs Other Permanent	
Assemblée nationale 110 982 108 705	2 277
Personnes désignées par l'Assemblée	
nationale 37 660 99 324 34 411 96 771 1 000 2 249	2 553
Affaires municipales et Régions 1 870 047 1 283 2 011 556 989 (141 509)	294
Agriculture, Pêcheries et Alimentation 697 695 213 697 285 211 257 153 Conseil du trésor et Administration 697 695 213 697 285 211 257 153	2
gouvernementale 497 498 436 757 1 002 023 420 752 100 (504 625)	16 005
Conseil exécutif 250 481 4 193 229 192 4 193 2 113 19 176	
Culture et Communications 591 234 850 590 505 850 549 180	
Développement durable, Environnement et Parcs 209 225 320 198 343 208 2 109 8 773	112
Développement économique, Innovation	112
et Exportation 971 616 13 986 879 410 13 986 2 880 89 326	
Éducation, Loisir et Sport 12 246 582 764 880 12 367 976 757 683 4 226 (125 620)	7 197
Emploi et Solidarité sociale 4 080 068 6 154 4 078 952 6 153 1 116	1
Famille, Aînés et Condition féminine 1 763 240 10 052 1 714 847 8 971 1 222 47 171	1 081
Finances (excluding debt service) 112 131 11 343 80 345 8 055 2 429 29 357	3 288
Immigration et Communautés culturelles 128 676 16 128 650 16 15 11	
Justice 512 904 217 852 506 667 217 404 6 237	448
Relations internationales 124 566 543 124 566 543	
Ressources naturelles et Faune 452 469 18 177 452 469 17 940	237
Revenu 529 998 652 898 499 016 652 866 4 747 26 235	32
Santé et Services sociaux 13 337 926 9 051 023 13 556 536 8 895 703 247 (218 857)	155 320
Sécurité publique 970 822 16 304 970 822 16 301	3
Services gouvernementaux 139 599 10 120 234 9 19 365	1
Tourisme 143 409 10 143 408 10 1	
Transports 1 918 188 5 870 1 917 453 5 869 735	1
Travail 36 556 3 022 32 195 2 718 588 3 773	304
41 622 590 11 426 062 42 336 861 11 236 906 22 482 (736 753)	189 156
Finances (debt service) 7 833 239 7 833 239	
<u>41 622 590</u> <u>19 259 301</u> <u>42 336 861</u> <u>19 070 145</u> <u>22 482</u> <u>(736 753)</u>	189 156
Expenditure * 40 384 887 18 319 369 40 390 028 18 132 985 22 482 (27 623)	186 384
Loans, investments, advances and others 994 489 927 708 1 750 934 927 624 (756 445)	84
Fixed assets 243 214 12 224 195 899 9 536 47 315	2 688
<u>41 622 590</u> <u>19 259 301</u> <u>42 336 861</u> <u>19 070 145</u> <u>22 482</u> <u>(736 753)</u>	189 156
1 Permanent appropriations:	
Included in estimates 17 722 645 17 533 489	189 156
Not included in estimates 1 536 656 1 536 656	
<u>19 259 301</u> <u>19 070 145</u>	189 156

* Excluding depreciation of fixed assets of 234 399 and use of inventories of 60 793 which do not require appropriations, and the negative adjustment of provisions of 22 156.

Fiscal year ended March 31, 2007

(in thousands of dollars)

	Detail page		APPROPRI	ATIONS =	INITIAL /	APPROPRIATIO	NS
			Expenditure	Invest- ments ¹	Voted and Permanent	Already	voted
						Carry- overs	Voted or over more
					+	+	+
1	2-4	Assemblée nationale	95 426	8 768	104 194		
2	2-4 2-12	Personnes désignées par l'Assemblée	95 420	8708	104 194		
2	212	nationale	61 425	3 273	63 521	1 177	
3	2-20	Affaires municipales et Régions	1 844 310	10 776	1 855 083	3	
4	2-36	Agriculture, Pêcheries et Alimentation	663 932	19 371	683 151	152	
5	2-44	Conseil du trésor et Administration	550 00L			102	
5		gouvernementale	823 135	375 359	1 198 397	97	
6	2-54	Conseil exécutif	265 721	984	265 306	1 399	
7	2-64	Culture et Communications	578 048	6 323	584 284	87	
8	2-76	Développement durable, Environnement	010 010	0.020	001201	01	
0	210	et Parcs	181 453	24 167	205 095	525	
9	2-84	Développement économique, Innovation		21101	200 000	020	
0	201	et Exportation	615 675	357 370	973 045		
0	2-92	Éducation, Loisir et Sport	12 783 854	170 202	12 954 056		
1	2-104	Emploi et Solidarité sociale	4 032 101	2 360	3 755 461		279 000
12	2-112	Famille, Aînés et Condition féminine	1 731 149	32 521	1 602 067	1 603	160 000
13	2-124	Finances (excluding debt service)	161 693	3 380	162 319	2 754	100 000
14	2-132	Immigration et Communautés culturelles	103 200	5 715	108 915	2.0.	
15	2-140	Justice	615 692	17 797	633 489		
16	2-150	Relations internationales	98 665	2 505	100 455	715	
17	2-158	Ressources naturelles et Faune	364 434	30 650	394 172	912	
18	2-166	Revenu	802 325	14 094	810 306	6 113	
19	2-174	Santé et Services sociaux	22 112 932	1 372	22 114 304 ²		
20	2-184	Sécurité publique	898 814	32 005	930 819		
21	2-192	Services gouvernementaux	40 110	22 125	62 235		
22	2-198	Tourisme	139 268		139 268		
23	2-206	Transports	1 843 718	45 563	1 886 662	2 619	
24	2-214	Travail	31 348	1 672	25 831	689	6 500
		Total for programs	50 888 428	1 188 352	51 612 435	18 845	445 500
	2-126	Finances (debt service)	7 205 000		7 205 000		
		Total *	58 093 428	1 188 352	58 817 435	18 845	445 500
	*	Voted	40 408 909	1 176 899	41 121 463 ^a	18 845	445 500
		Permanent	17 684 519	11 453	17 695 972 ²		
		Not requiring appropriations					
		Not requiring appropriations (inventories)					
		Negative adjustment of provisions					

statute

R.Q., 2006, c. 1, March 29, 2006. R.Q., 2006, c. 5, May 16, 2006. 12 615 359 28 506 104

41 121 463

	Authorized appropriations	Other permanent	Transfers & jurisdiction	IONS	ENTARY APPROPRIAT	SUPPLEME	Total initial appropriations	
	(amounts brought forward on following page)	appropriations	changes	Other	Associated with proceeds from sales	Associated with the net voted appro- priations		
	=	+	+, (-)	+	+	+	=	
	110 982			6 788 ³			104 194	
	136 984	72 275	13	(2) 4			64 698	
	1 871 330	980	13 585	292 5	2	1 385	1 855 086	
	697 908	202	8 742		2	5 659	683 303	
	934 255	117 854	(382 093)				1 198 494	
	254 674	3 098	(15 129)				266 705	
	592 084		7 713				584 371	
	209 545	82	629		112	3 102	205 620	
	985 602	13 976	(1 419)				973 045	
1	13 011 462	19 753	37 653				12 954 056	
1	4 086 222	644	46 866			4 251	4 034 461	
	1 773 292	42	680	8 900 ⁶			1 763 670	
	123 474		(41 599)				165 073	
	128 692	6	(2 430)			22 201	108 915	
	730 756	94 015	3 250		2		633 489	
	125 109	434	23 505				101 170	
	470 646	12 910	62 304	7	162	186	395 084	
	1 182 896	345 423	16 023	5 000 ⁷	31		816 419	
	22 388 949	214 396	60 249				22 114 304	
	987 126	11 856	44 451				930 819	
	139 609	4	77 374 4 150				62 235 139 268	
	143 419 1 924 058	1 470	28 926		5 381		1 889 281	
	39 578		6 557		<u>1</u>		33 020	
	53 048 652	908 417		20 978	5 693	36 784	52 076 780	
	7 833 239	628 239					7 205 000	
*	60 881 891	1 536 656 ⁸		20 978	5 693	36 784	59 281 780	
	41 622 590			(2) 4		36 784	41 585 808	
	19 259 301	1 536 656		20 980 ^{3, 5 to 7}	5 693		17 695 972	

1

Including fixed assets and loans, investments, advances and others. Including initial appropriations of 5 331 000 established in keeping with estimated contributions to the Health Services Fund and 2 873 110 for the estimated contribution based on the changing needs of the Régie de l'assurance maladie du Québec. Real contributions were 5 052 2 540 for which expenditures were divided equally among the "Regional Operations" and "Régie de l'assurance maladie du Québec." Real contributions were 5052 of the Ministère de la Santé et des Services sociaux. This amount also includes the Government contribution of 3 143 907. 110 982 in permanent appropriations under the Act respecting the National Assembly, R.S.Q., c. A-23.1, although an estimate of 104 194

3 appeared in the expenditure budget tabled in the National Assembly.

21 410 from appropriations voted under National Assembly decision #1304 of March 22, 2006 whereas forecast estimates of 21 412 4

appeared for the Auditor General in the expenditure budget volume tabled in the National Assembly. 292 from appropriations deferred under Order-in-Council 187-2006 of March 22, 2006, as provided for in the Act respecting the town of 5 Schefferville, S.Q., 1986, c. 51.

8 900 in permanent appropriations under Order-in-Council 726-2003 of July 3, 2003 as stipulated in the Public Curator Act (R.S.Q., c. C-81). 6

5 000 in permanent appropriations under Order-in-Council 726-2003 of July 3, 2003 as stipulated in the Public Curator Act (R.S.Q., c. C-81). 7 8 Not included in budgetary estimates.

Fiscal year ended March 31, 2007

(in thousands of dollars)

	Detail page		Authorized appropriations	UNEXPEND	ED APPROPRIA	ATIONS	Negative adjustmen
			(amounts brought forward)	Suspension of right to commit	Carry- overs	Other	of provision
			(+)	(-)	(-)	(-)	(-
1 :	2-4	Assemblée nationale	110 982			2 277	
	2-4 2-12	Personnes désignées par l'Assemblée	110 982			2211	
2 .	2-12	nationale	136 984		1 000	4 802	
3	2-20	Affaires municipales et Régions	1 871 330		1 000	(141 215)	
	2-20 2-36	Agriculture, Pêcheries et Alimentation	697 908	152	257	(141 213)	200
	2-30 2-44	Conseil du trésor et Administration	037 300	152	251	5	200
5	2-44	gouvernementale	934 255	97	100	(488 717)	
6 3	2-54	Conseil exécutif	254 674	2 866	2 113	16 310	
	2-64	Culture et Communications	592 084	87	549	93	
	2-76	Développement durable, Environnement	002 004	01	040	55	
	210	et Parcs	209 545	1 602	2 109	7 283	
9 :	2-84	Développement économique, Innovation	200 040	1 002	2 105	7 200	
	2 04	et Exportation	985 602	15 344	2 880	73 982	6 400
0	2-92	Éducation, Loisir et Sport	13 011 462	10 0 11	4 226	(118 423)	15 556
	2-104	Emploi et Solidarité sociale	4 086 222		1 220	1 117	10 000
	2-112	Famille, Aînés et Condition féminine	1 773 292	9 818	1 222	38 434	
	2-124	Finances (excluding debt service)	123 474	7 014	2 429	25 631	
	2-132	Immigration et Communautés culturelles	128 692		15	11	
	2-140	Justice	730 756	5 774		911	
	2-150	Relations internationales	125 109				
	2-158	Ressources naturelles et Faune	470 646			237	
	2-166	Revenu	1 182 896	15 145	4 747	11 122	
9	2-174	Santé et Services sociaux	22 388 949		247	(63 537)	
	2-184	Sécurité publique	987 126			3	
21 3	2-192	Services gouvernementaux	139 609	804		18 562	
22	2-198	Tourisme	143 419			1	
23 2	2-206	Transports	1 924 058			736	
24	2-214	Travail	39 578	1 289	588	2 788	
		Total for programs	53 048 652	59 992	22 482	(607 589)	22 156
:	2-126	Finances (debt service)	7 833 239				
		Total	* 60 881 891	59 992	22 482	(607 589)	22 156
	÷	* Voted	41 622 590	59 992	22 482	(796 745)	
		Permanent	19 259 301			189 156	
		Not requiring appropriations					
		Not requiring appropriations (inventories)					
		Negative adjustment of provisions					22 156

Negative adjustment of provisions

22 156

	JRE	EXPENDITU	Expenditure not requiring	Expenditure excluding	S	INVESTMENT
	2006	2007 11	appropria- tions	expenditure not requiring appropriations	Fixed assets	Loans, investments, advances & others
		<u> </u>	+		(-)	(-)
	98 942	106 746	5 282	101 464	7 218	23
	57 876	130 560	1 967	128 593	2 589	
	1 752 992	1 859 528	2 686	1 856 842	4 047	151 656
	657 494	693 231	9 057	684 174	12 586	536
	468 046	697 184	16	697 168	30	725 577 ⁹
	232 446	233 267	443	232 824	555	6
	534 613	591 178	1 924	589 254	2 101	0
	196 285	190 908	9 429	181 479	17 051	21
	689 817	519 217	2 205	517 012	957	369 027 ¹⁰
	12 280 272	12 637 951	13 616	12 624 335	20 187	465 581
	4 037 669	4 084 703	132	4 084 571	229	305
	1 610 800	1 724 933	6 329	1 718 604	5 127	87
	87 518	86 602	1 201	85 401	2 976	23
	115 931	125 005	1 745	123 260	5 383	23
	653 314	727 418	14 552	712 866	11 174	31
	102 126	101 709	2 070	99 639	25 283	187
	399 434	462 755	15 053	447 702	22 695	12
	1 019 399	1 085 662	1 065	1 084 597	4 179	63 106
	21 163 384	22 452 505	1 528	22 450 977	1 260	2
	942 004	985 664	16 600	969 064	17 570	489
	96 141	116 631	4 075	112 556	7 686	1
	158 615	143 418		143 418		
	1 812 997	2 003 696	183 354	1 820 342	34 207	68 773
	60 746	35 428	863	34 565	345	3
	49 228 861	51 795 899	295 192	51 500 707	205 435	1 845 469
	6 875 358	7 000 150		7 000 150		833 089
*	56 104 219 *	58 796 049	295 192	58 500 857	205 435	2 678 558
	38 553 012	40 390 028		40 390 028	195 899	1 750 934
	17 354 622	18 132 985		18 132 985	9 536	927 624
	217 322	234 399	234 399			
		60 793	60 793			
	(20 737)	(22 156)		(22 156)		

Including 172 269 to charge against appropriations allocated by Parliament for this purpose, the surplus of expenditures over estimates for the fiscal year ending March 31, 2006.
 Including 351 000 to charge against appropriations allocated by Parliament for this purpose, the surplus of expenditures over estimates for the fiscal year ending March 31, 2006.
 Certain comparative figures were reclassified and adjusted for consistency with the presentation adopted in 2007.

Fiscal year ended March 31, 2007

(in thousands of dollars)

	Program detail	INITIAL A	PPROPF	RIATIONS	SUPPLEMENT	ARY APPROPF	RIATIONS
	page	Voted and	Alre	ady voted	Associated with the net	Associated with	Other
		Permanent	Carry- overs	Voted on over more than one year	voted appro- priations	proceeds from sales	
		+	+	+	+	+	+
MISSION: HEALTH AND SOCIAL SERVICES							
Portfolio: Santé et Services sociaux							
National Operations	2-174	291 667					
Permanent		437					
Not requiring appropriations							
Regional Operations	2-174	12 974 293					
Permanent Office des personnes handicapées du Québec	2-176	3 297 579 11 717					
Not requiring appropriations	2-170	11717					
Régie de l'assurance maladie du Québec	2-176						
Permanent		5 538 611					
Total for the portfolio		22 114 304					
TOTAL FOR THE MISSION		22 114 304					
MISSION: EDUCATION AND CULTURE							
Portfolio: Culture et Communications							
Charter of the French Language	2-68	22 781	87				
Not requiring appropriations							
Internal Management, National Institutions							
and Commission des biens culturels	2-64	65 029					
Permanent		10					
Not requiring appropriations Support for Culture, Communications and							
Government Corporations	2-66	495 624					
Permanent	2 00	495 024 840					
Total for the portfolio		584 284	87				

* Certain comparative figures were reclassified and adjusted for consistency with the presentation adopted in 2007.

** See components of "Breakdown of authorized appropriations, expenditure and other costs by program, element and supercategory".

1 The increase is due primarily to a rise in the contribution of the Prescription Drug Insurance Fund as compensation for the incomplete enforcement of the lowest-price policy when refunding the cost of prescription drugs.

2 The variation is due primarily to an increase in the assistance granted museums experiencing financial difficulty, specialized music and dance training, the Placements Culture program and the debt service of certain entities, Governement enterprises and agencies linked to the culture sector.

Transfers & jurisdic-	Other permanent	Authorized appropria-	Unexpended appropria-	Invest- ments	Expenditure excluding	Expenditure not requiring	EXPEND	DITURE
tion changes	appropria- tions	tions	tions and negative adjustment of provisions	**	expenditure not requiring appropriations	appropria- tions	2007 *	200
			**					
+, (-)	+	=	(-)	(-)	=	+	=	
(4 489)		287 178		1 230	285 948		285 948 ¹	261 10 [.]
, , , , , , , , , , , , , , , , , , ,	22	459	266		193		193	21
						1 411	1 411	1 669
64 640		13 038 933	(218 857)		13 257 790		13 257 790	12 360 37
	66 984	3 364 563	139 230		3 225 333		3 225 333	3 182 51
98		11 815	247	32	11 536		11 536	11 01
						117	117	16
	147 390	5 686 001	15 824		5 670 177		5 670 177	5 346 32
60 249	214 396	22 388 949	(63 290)	1 262	22 450 977	1 528	22 452 505	21 163 38
60 249	214 396	22 388 949	(63 290)	1 262	22 450 977	1 528	22 452 505	21 163 38
(195)		22 673	729	201	21 743		21 743	21 47
(100)						243	243	22
(1 688)		63 341		1 900	61 441		61 441	56 44
		10			10		10	1
						1 681	1 681	1 39
9 596		505 220			505 220		505 220 ²	452 96
		840			840		840	2 09
7 713		592 084	729	2 101	589 254	1 924	591 178	534 61
								-

Fiscal year ended March 31, 2007

(in thousands of dollars)

	Program detail	INITIAL A	PPROPF	RIATIONS	SUPPLEMENT	FARY APPROPF	RIATIONS
	page	Voted and	Alre	ady voted	Associated with the net	Associated with	Other
		Permanent	Carry- overs	Voted on over more than one year	voted appro- priations	proceeds from sales	
		+	+	+	+	+	+
MISSION: EDUCATION AND CULTURE (cont'd)							
Portfolio: Éducation, Loisir et Sport							
Administration and Consulting	2-92	150 771					
Permanent		10					
Not requiring appropriations							
Financial Assistance for Education	2-94	496 507					
Permanent		11 000					
Not requiring appropriations							
Negative adjustment of provisions							
Development of Recreation and Sport	2-96	67 217					
Pre-school, Primary and Secondary							
Education	2-94	7 489 208					
Higher Education	2-96	3 984 613					
Tourism and Hotel Industry Training	2-92	20 613					
Retirement Plans	2-98						
Permanent		734 117				·	
Total for the portfolio		12 954 056					
Portfolio : Immigration et Communautés							
culturelles							
Immigration, Integration and Cultural Communities	2-132	108 184			22 201		
Permanent		10					
Not requiring appropriations							
Total for the portfolio		108 194		_	22 201		
TOTAL FOR THE MISSION		13 646 534	87		22 201		
MISSION: ECONOMY AND ENVIRONMENT							
Destables Attained municipal states of D (
Portfolio: Affaires municipales et Régions	0.04	007.000					
Housing	2-24	337 900					
Upgrading Infrastructure and Urban Renewal	2-20	582 803					
Greater Montréal Promotion and Development Permanent	2-20	70 433					
Total for the portfolio		991 136					

3 The variation is due primarily to the increase in the loans and bursaries plan and to the increase in interest rates resulting in a rise in interest charges while students are studying.

Transfers & jurisdic-	Other permanent	Authorized appropria-	Unexpended appropria-	Invest- ments	Expenditure excluding	Expenditure not requiring	EXPEND	ITURE
tion changes	appropria- tions	tions	tions and negative adjustment of provisions	**	expenditure not requiring appropriations	appropria- tions	2007 *	200
			**					
+, (-)	+	=	(-)	(-)	=	+		
(7 345)		143 426	3 586	18 928	120 912		120 912	118 94
	49	59			59	4.000	59	7
(55 100)		441 407	640	87 640	353 127	4 930	4 930 353 127 ³	5 03 302 10
(55 100)	8 883	19 883	040	07 040	19 883		19 883	302 10
	0 000				10 000	8 686	8 686	7 12
			15 556		(15 556)		(15 556)	(18 60
(6 374)		60 843			60 843		60 843	60 07
(81 811)		7 407 397	(84 200)	84 200	7 407 397		7 407 397	7 267 20
188 283		4 172 896	(41 420)	295 000	3 919 316		3 919 316	3 775 36
		20 613			20 613		20 613	18 78
	10 821	744 938	7 197		737 741		737 741	713 362
37 653	19 753	13 011 462	(98 641)	485 768	12 624 335	13 616	12 637 951	12 280 27
(2 430)		127 955	11	5 403	122 541		122 541	113 59
	6	16			16		16	10
						1 740	1 740	1 64
(2 430)	6	127 971	11	5 403	122 557	1 740	124 297	115 26
42 936	19 759	13 731 517	(97 901)	493 272	13 336 146	17 280	13 353 426	12 930 14
2 615		340 515			340 515		340 515	318 86
3 231		586 034			586 034		586 034	555 16
5 126	972	75 559 972		4 497	71 062 972		71 062 972	73 86 1 80
40.070								
10 972	972	1 003 080		4 497	998 583		998 583	949 69

Fiscal year ended March 31, 2007

(in thousands of dollars)

	Program detail page	INITIAL A	PPROPR	IATIONS	SUPPLEMENT	ARY APPROPF	RIATIONS
	paye	Voted and	Alrea	ady voted	Associated with the net	Associated with	Other
		Permanent	Carry- overs +	Voted on over more than one year +	voted appro- priations	proceeds from sales +	+
MISSION: ECONOMY AND ENVIRONMENT (cont'd)							
Portfolio: Agriculture, Pêcheries et Alimentation Bio-food Company Development, Training and Food Quality	2-36	366 293			5 040		
Permanent Not requiring appropriations Negative adjustment of provisions		9				2	
Government Agencies Permanents Not requiring appropriations	2-36	316 849	152		619		
Total for the portfolio		683 151	152		5 659	2	
Portfolio: Développement durable, Environnement et Parcs							
Bureau d'audiences publiques sur l'environnement Not requiring appropriations	2-76	5 289					
Environmental Protection and Parks Management Permanent Not requiring appropriations	2-76	199 772 34	525		3 102	112	
Total for the portfolio		205 095	525		3 102	112	
Portfolio: Développement économique, Innovation et Exportation							
Economic Development and Assistance to Enterprises Permanent	2-84	318 775					
Negative adjustment of provisions Department Administration Permanent Not requiring appropriations	2-84	39 156 10					
Research, Science and Technology	2-86	263 104					
Total for the portfolio		621 045					
Portfolio: Emploi et Solidarité sociale Employment Assistance Measures	2-104	795 292					
Total for the portfolio		795 292					

4 The increase is due primarily to the implementation of a new Programme d'aide spéciale aux exploitations porcines and to an increase in the number of claims under the Programme Prime-Vert.

5 Includind 351 000 to charge against appropriations allocated by Parliament for this purpose, the surplus of expenditure over estimates for the fiscal year ending March 31, 2006.

6 The variation is due primarily to the increase, in 2005-2006, in the risk of losses on certain guaranteed financial interventions.

adjustment of provisions appropriations * ** *. (·) * = (·) (·) = * = 8.343 379.676 12.753 366.923 366.923 4.332.74 8.343 195 206 2 204 8.42 8.642 8.642 7.8 399 318.019 410 369 317.240 317.240 317.240 317.240 8.742 202 697.908 612 13.122 684.174 9.067 683.231 657.44 400 5.689 203 61 5.425 5.65 5.67 137 203.536 10.679 17.011 17.5846 17.5846 17.5846 1392 82 209.545 10.994 17.072 181.479 9.429 190.908 196.20 347.452 666.227 78.178 369.027 2.19.022 2.19.022 4.10.90 13.921 13.921 13.921 13.921 13.921 13.921 13.921 13.921 13.921 13	IRE	PENDITU	EXPE	Expenditure not requiring	Expenditure excluding	Invest- ments	Unexpended appropria-	Authorized appropria-	Other permanent	Transfers & jurisdic-
$\begin{array}{c ccccccccccccccccccccccccccccccccccc$	20		2007		not requiring	**	negative adjustment	tions		
$\begin{array}{c ccccccccccccccccccccccccccccccccccc$							**			
$\begin{array}{c ccccccccccccccccccccccccccccccccccc$		<u> </u>	=	+	=	(-)	(-)		+	+, (-)
$\begin{array}{c ccccccccccccccccccccccccccccccccccc$										
$\begin{array}{c ccccccccccccccccccccccccccccccccccc$	332 78				366 923	12 753		379 676		8 343
$\begin{array}{c ccccccccccccccccccccccccccccccccccc$	25			0.040	204		2	206	195	
$\begin{array}{c ccccccccccccccccccccccccccccccccccc$				8 642	(200)		200			
$\begin{array}{c ccccccccccccccccccccccccccccccccccc$						360		318 010		300
$\begin{array}{c c c c c c c c c c c c c c c c c c c $	010 00					000	410		7	000
$\begin{array}{c ccccccccccccccccccccccccccccccccccc$	34			415			<u> </u>			
$\begin{array}{cccccccccccccccccccccccccccccccccccc$	657 49	<u> </u>	693 231	9 057	684 174	13 122	612	697 908	202	8 742
$\begin{array}{c ccccccccccccccccccccccccccccccccccc$	5 67 5	1	51	51						
$\begin{array}{c c c c c c c c c c c c c c c c c c c $						17 011			00	
$\begin{array}{c ccccccccccccccccccccccccccccccccccc$	45 10 13			9 378				320	82	92
13 921 13 921 13 921 13 921 5 13 921 6 400 (6 400) (6 400) (6 400) (1 2 876 40 032 5 201 957 33 874 33 874 34 5 55 65 65 65 30 2 205 2 99 1 253 264 357 7 827 256 530 256 530 237 23 349 581 13 976 984 602 97 606 369 984 517 012 2 205 519 217 689 8	196 28	3	190 908	9 429	181 479	17 072	10 994	209 545	82	629
13 921 13 921 13 921 13 921 5 13 921 6 400 (6 400) (6 400) (6 400) (1 2 876 40 032 5 201 957 33 874 33 874 34 5 55 65 65 65 30 2 205 2 99 1 253 264 357 7 827 256 530 256 530 237 23 349 581 13 976 984 602 97 606 369 984 517 012 2 205 519 217 689 8	410 97	2 6	219 022		219 022	369 027 ⁵	78 178	666 227		347 452
876 40 032 5 201 957 33 874 33 874 34 5 55 65 65 65 65 33 1 253 264 357 7 827 256 530 2205 2205 237 23 349 581 13 976 984 602 97 606 369 984 517 012 2 205 519 217 689 8	5 12								13 921	
55 65 65 65 33 1 253 264 357 7 827 256 530 2205 29 349 581 13 976 984 602 97 606 369 984 517 012 2 205 519 217 689 8	(1 24))	(6 400)		(6 400)		6 400			
1 253 264 357 7 827 256 530 2 205 2 205 2 9 349 581 13 976 984 602 97 606 369 984 517 012 2 205 519 217 689 8	34 51					957	5 201			876
1 253 264 357 7 827 256 530 256 530 237 25 349 581 13 976 984 602 97 606 369 984 517 012 2 205 519 217 689 8	30				65			65	55	
349 581 13 976 984 602 97 606 369 984 517 012 2 205 519 217 689 8				2 205	256 530		7 9 2 7	264 257		1 252
	231 23	<u> </u>	200 000		230 330		1 021	204 337		1 200
<u>34 573</u> <u>829 865</u> <u>17</u> <u>829 848</u> <u>829 848</u> <u>794 94</u>	689 81	7	519 217	2 205	517 012	369 984	97 606	984 602	13 976	349 581
	794 98	3	829 848		829 848		17	829 865		34 573
34 573 829 865 17 829 848 829 848 794 9	794 98	3	820 848		829 848		17	820 865		34 573

Fiscal year ended March 31, 2007

(in thousands of dollars)

	Program detail	INITIAL A	APPROPR	IATIONS	SUPPLEMENT	ARY APPROPI	RIATIONS
	page	Voted and	Alrea	ady voted	Associated with the net	Associated with	Other
		Permanent	Carry- overs +	Voted on over more than one year +	voted appro- priations	proceeds from sales +	+
MISSION: ECONOMY AND ENVIRONMENT (cont'd)							
Portfolio: Relations internationales International Affairs Permanent Not requiring appropriations	2-150	100 346 109	715				
Total for the portfolio		100 455	715				
Portfolio: Ressources naturelles et Faune Management of Natural Resources and Wildlife Permanent Not requiring appropriations Negative adjustment of provisions	2-158	389 067 5 105	912		186	162	
Total for the portfolio		394 172	912		186	162	
Portfolio: Tourisme Promotion and Development of Tourism Permanent Total for the portfolio	2-198	139 259 9 139 268					
Portfolio: Transports Administration and Corporate Services Permanent Not requiring appropriations Transportation Infrastructures	2-208 2-206	88 595 19 1 342 595	1 785				
Permanent Not requiring appropriations Not requiring appropriations (inventories) Promotion and Development of the Capitale-Nationale Region	2-208	39 472				5 381	
Permanents Not requiring appropriations Transportation Systems Not requiring appropriations	2-206	415 981	834				
Total for the portfolio		1 886 662	2 619			5 381	
TOTAL FOR THE MISSION		5 816 276	4 923		8 947	5 657	

7 The variation is due primarily to the need to modify the financing structure of the Forestry Fund subsequent to the decrease in revenues from permits for intervention – timber supply on public-domain lands.

8 The variation is due to the decrease in the amounts paid for extinguishing forest fires.

9 The increase is due primarily to the increase in activities of the Fonds de conservation et d'amélioration du réseau routier and the increase in expenses related to the local highway maintenance assistance program.

JRE	NDITU	EXPE	Expenditure not requiring	Expenditure excluding	Invest- ments	Unexpended appropria-	Authorized appropria-	Other permanent	Transfers & jurisdic-
2006	*	2007	appropria- tions	expenditure not requiring appropriations	**	tions and negative adjustment of provisions	tions	appropria- tions	tion changes
						**			
		=	+		(-)	(-)		+	+, (-)
100 658		99 099		99 099	25 467		124 566		23 505
653 815		540 2 070	2 070	540	3		543	434	
102 126		101 709	2 070	99 639	25 470		125 109	434	23 505
340 887 45 092	7 8	429 762 17 940		429 762 17 940	22 707	237	452 469 18 177	12 910	62 304
13 529 (74)		15 053	15 053						
399 434		462 755	15 053	447 702	22 707	237	470 646	12 910	62 304
158 606 9		143 408 10		143 408 10		1	143 409 10	1	4 150
158 615	_	143 418		143 418		1	143 419	1	4 150
71 836 320		81 605 116		81 605 116	5 659		87 264 116	97	(3 116)
6 827 1 194 320	9	15 518 1 282 197	15 518	1 282 197	93 411	4	1 375 608	31	33 013
6 513 104 184		5 380 105 682 60 793	105 682 60 793	5 380		1	5 381		
36 814		50 826 373		50 826 373	1 541	1	52 368 373	373	12 896
8 391 105 1 070		7 399 845 1 354	7 1 354	399 845	2 369	734	402 948		(13 867)
1 812 997		2 003 696	183 354	1 820 342	102 980	736	1 924 058	470	28 926
5 761 444		5 943 365	221 168	5 722 197	555 832	110 203	6 388 232	29 047	523 382

Fiscal year ended March 31, 2007

(in thousands of dollars)

	Program detail	INITIAL A	APPROPR	IATIONS	SUPPLEMENT	ARY APPROP	RIATIONS
	page	Voted and	Alrea	ady voted	Associated with the net	Associated with	Other
		Permanent	Carry- overs	Voted on over more than one year	voted appro- priations	proceeds from sales	
MISSION: SUPPORT FOR INDIVIDUALS AND FAMIL	IES	+	+	+	+	+	+
Portfolio: Emploi et Solidarité sociale							
Administration Permanent	2-106	480 651 10			4 251		
Not requiring appropriations Financial Assistance Measures Permanent	2-104	2 474 008 5 500		279 000			
Total for the portfolio		2 960 169		279 000	4 251		
Portfolio: Famille, Aînés et Condition féminine							
Condition of the elderly	2-114	2 867	13				
Status of Women	2-114	6 855	174				
Not requiring appropriations							
Public Curator	2-114	44 305	513				
Permanent							8 900
Not requiring appropriations							
Negative adjustment of provisions							
Assistance Measures for Families	2-112	1 517 288	375	160 000			
Permanent		1 100					
Negative adjustment of provisions							
Planning, Research and Administration	2-112	29 642	528				
Permanent		10					
Not requiring appropriations							
Total for the portfolio		1 602 067	1 603	160 000			8 900
Portfolio: Justice							
Assistance to Persons Brought before the Courts Permanent Not requiring appropriations	2-142	148 117 61 018					
Total for the portfolio		209 135					
TOTAL FOR THE MISSION		4 771 371	1 603	439 000	4 251		8 900

TURE	EXPENDI	Expenditure not requiring	Expenditure excluding	Invest- ments	Unexpended appropria-	Authorized appropria-	Other permanent	Transfers & jurisdic-
2006	2007 *	appropria- tions	expenditure not requiring appropriations	**	tions and negative adjustment of provisions	tions	appropria- tions	tion changes
					**			
		+		(-)	(-)		+	+, (-)
494 738	474 889		474 889	231		475 120		(9 782)
24	17		17		1	18	8	. ,
276	132	132						
2 742 208	2 773 681		2 773 681	303	1 099	2 775 083		22 075
5 438	6 136	·	6 136		<u> </u>	6 136	636	
3 242 684	3 254 855	132	3 254 723	534	1 100	3 256 357	644	12 293
2 617	2 875		2 875		105	2 980		100
6 490	6 653		6 653	10	374	7 037		8
13	10	10						
26 778	33 981		33 981	2 981	7 896	44 858		40
12 063	8 904		8 904			8 904	4	
2 052	5 542	5 542						
(3 1 534 423	1 645 824		1 645 824	139	32 700	1 678 663		1 000
4 399	19		19	100	1 081	1 100		1 000
(60								
21 180	20 300		20 300	2 084	7 318	29 702		(468)
42	48		48			48	38	
806	777	777						<u> </u>
1 610 800	1 724 933	6 329	1 718 604	5 214	49 474	1 773 292	42	680
148 789	139 878		139 878	221	5 831	145 930		(2 1 9 7)
76 379	80 574		80 574	221	36	80 610	19 592	(2 187)
182	188	188	00 374				19 332	
225 350	220 640	188	220 452	221	5 867	226 540	19 592	(2 187)
	5 200 428	6 649	5 193 779	5 969	56 441	5 256 189	20 278	10 786

Fiscal year ended March 31, 2007

(in thousands of dollars)

	Program detail	INITIAL A	APPROPF	RIATIONS	SUPPLEMENT	ARY APPROPI	RIATIONS
	page	Voted and	Alre	ady voted	Associated with the net	Associated with	Other
		Permanent	Carry- overs +	Voted on over more than one year +	voted appro- priations	proceeds from sales +	+
MISSION: ADMINISTRATION AND JUSTICE			<u>.</u>	<u>.</u>		<u> </u>	<u> </u>
Portfolio: Assemblée nationale							
Select Committee	2-6						
Permanent		344					
Secrétariat général adjoint aux affaires							
administratives	2-4						
Permanent	2 7	36 634					
Not requiring appropriations		30 034					
Secrétariat général, parliamentary affairs and institutional affairs	2.4						
	2-4	04.057					
Permanent		21 057					
Statutory Support Services for Parliamentarians	2-4						
Permanent		46 159					6 788
Total for the portfolio		104 194					6 788
Portfolio: Personnes désignées par							
l'Assemblée nationale							
Administration of the Electoral System	2-12						
Permanent	2-12	26 756					
		20750					
Not requiring appropriations	0.44	0.507					
The Lobbyists Commissioner	2-14	2 527					
Not requiring appropriations	0.40	40.500					
The Public Protector	2-12	12 533	228				
Permanent		293					
Not requiring appropriations							
The Auditor General	2-12	21 412	949				(2)
Not requiring appropriations					,		
Total for the portfolio		63 521	1 177				(2)
Portfolio: Affaires municipales et Régions							
General Administration	2-22	63 694					
Permanent		9				2	
Not requiring appropriations	~ ~ /	c					
Commission municipale du Québec	2-24	2 269					
Not requiring appropriations							
Compensation in lieu of Taxes and Financial Assistance to Municipalities Permanent	2-22	714 262					292
Regional Development and Rurality	2-24	69 025					252
Régie du logement	2-24	14 688	3		1 385		
Not requiring appropriations	2-20	1-1 000	5		1 303		
Total for the portfolio		863 947	3		1 385	2	292
·							

10 The increase is due primarily to the holding of a general election on March 26, 2007.

Transfers & jurisdic-	Other permanent	Authorized appropria-	Unexpended appropria-	Invest- ments	Expenditure excluding	Expenditure not requiring	EXPE	NDITURE
tion changes	appropria- tions	tions	tions and negative adjustment of provisions	**	expenditure not requiring appropriations	appropria- tions	2007	200 *
			**					
+, (-)	+		(-)	(-)		+	=	
		344	171		173		173	1 950
(526)		36 108	1 560	7 218	27 330	5 282	27 330 5 282	26 642 5 610
()				_				2 248
(595)		20 462	463	5	19 994		19 994	17 633
1 121		54 068	83	18	53 967	·	53 967	44 859
		110 982	2 277	7 241	101 464	5 282	106 746	98 942
	72 275	99 031	2 544	2 296	94 191	4 070	94 191	10 24 410
		2 527	50	25	2 452	1 079	1 079 2 452	670 2 435
		2 521	50	23	2 432	73	2 432	2 430 104
4		12 765	1 583	136	11 046	10	11 046	10 476
		293	9		284		284	256
						311	311	295
9		22 368	1 616	132	20 620	= - /	20 620	18 719
	;			·		504	504	511
13	72 275	136 984	5 802	2 589	128 593	1 967	130 560	57 876
(6 493)		57 201	1	3 797	53 403		53 403	50 459
	8	19	2		17		17	8
						2 456	2 456	2 709
(215)		2 054		3	2 051	-	2 051	1 689
						7	7	29
6 410		720 672 292	(141 510) 292	144 688	717 494		717 494	674 913
		69 025			69 025		69 025	57 279
2 911		18 987		2 718	16 269	223	16 269 223	16 004 211

Fiscal year ended March 31, 2007

(in thousands of dollars)

Voted Already voted Associated Associated Mascolated Mascolated With Permanent Carry- Voted on overs voted appro- proceeds mith with with Portfolio: Consoli du trésor et Administration gouvernementale * <th></th> <th>Program detail</th> <th>INITIAL A</th> <th>APPROPR</th> <th>RIATIONS</th> <th>SUPPLEMENT</th> <th colspan="2">SUPPLEMENTARY APPROPRI</th>		Program detail	INITIAL A	APPROPR	RIATIONS	SUPPLEMENT	SUPPLEMENTARY APPROPRI	
Carry Voted on overs more over over over over over over over o		page	and	Alre	ady voted	with the net	with	Other
MISSION: ADMINISTRATION AND JUSTICE (cont'd) Portfolio: Conseil du trésor et Administration gouvernementale Commission de la fonction publique 2-44 3 508 97 Not requiring appropriations 2-48 753 582 Contingency Fund 2-48 4 418 Permanent 318 894 Secrétariat du Conseil du trésor 2-44 117 986 Permanent 9			Permanent		over more			
Portfolio: Conseil du trésor et Administration guvernementale Commission de la fonction publique 2-44 3 508 97 Not requiring appropriations 2-48 753 582 Retirement and Insurance Plans 2-46 4 18 Permanent 318 984 Secrétariat du Conseil du trésor 2-44 117 986 Permanent 9 Total for the portfolio 1198 397 97 Portfolio: Conseil exécutif Native Affairs 2-56 167 033 39 Permanent 9 Not requiring appropriations Canadian Intergovernmental Áfairs 2-56 12 030 268 Permanent 10 Not requiring appropriations Reform of Democratic Institutions and Access to Information Total for the portfolio 265 306 1 399 Permanent 2-268 352 000 Provision Concerning Financial Interventions Guaranteed by the Government 2-86 352 000 Access to Interventions Browision Concerning Financial Inte	MISSION: ADMINISTRATION AND JUSTICE (conf/d)		+	+	+	+	+	+
gouvernementale 2-44 3 508 97 Not requiring appropriations 2-48 753 582 Comingency Fund 2-48 753 582 Retirement and Insurance Plans 2-46 4 418 Permanent 318 884 Secretariat du Conseil du trésor 2-44 117 986 Permanent 9								
Commission de la fonction publique 2-44 3 508 97 Not requiring appropriations 2-48 753 582 Retirement and Insurance Plans 2-46 4 418 Permanent 318 894 Secrétariat du Conseil du trésor 2-44 117986 Permanent 9								
Not requiring appropriations Contingency Fund 2-48 753 582 Retirement and Insurance Plans 318 894 Secrétariat du Conseil du trésor 2-44 117 986 Permanent 9	-	2-44	3 508	97				
Contingency Fund 2-48 753 582 Retirement and Insurance Plans 2-46 4 418 Permanent 318 894 Secrétariat du Conseil du trésor 2-44 117 986 Permanent 9		L 77	0.000	57				
Retirement and Insurance Plans 2-46 4 418 Permanent 318 884 Secretariat du Conseil du trésor 2-44 117 986 Permanent 9		2-18	753 582					
Permanent 318 894 Secrétariat du Conseil du trésor 2-44 117 986 Permanent 9								
Secrétariat du Conseil du trésor 2-44 117 986 Permanent 9 Total for the portfolio 1198 397 97 Portfolio: Conseil exécutif 1198 397 97 Native Affairs 2-56 167 033 39 Permanent 9		2-40						
Permanent 9		2 44						
Total for the portfolio 1 198 397 97 Portfolio: Conseil exécutif 9 Native Alfairs 2-56 167 033 39 Permanent 9 Not requiring appropriations 10 Canadian Intergovernmental Affairs 2-56 12 030 268 Permanent 10 Not requiring appropriations Lieutenant-Covernor's Office 2-54 857 Youth 2-58 9 267 126 Not requiring appropriations Reform of Democratic Institutions and Access to Information 2-58 5 633 167 Not requiring appropriations Support Services for the Premier and the Conseil exécutif 2-54 69 391 799 Permanent 1076 Not requiring appropriations 1076 Not requiring appropriations		2-44						
Portfolic: Conseil exécutif Native Affairs 2-56 167 033 39 Permanent 9 Not requiring appropriations Canadian Intergovernmental Affairs 2-56 12 030 268 Permanent 10 Not requiring appropriations Lieutenant-Governor's Office 2-54 857 Youth 2-58 9 267 126 Not requiring appropriations Reform of Democratic Institutions and Access to Information 2-58 5 633 167 Not requiring appropriations Support Services for the Premier and 4 4 4 4 Support Services for the Premier and 1 076 1076 1076 1076 Not requiring appropriations								
Native Affairs2-56167 03339Permanent9Not requiring appropriationsCanadian Intergovernmental Affairs2-5612 030268Permanent10Not requiring appropriationsLieutenant-Governor's Office2-54857Youth2-589 267126Not requiring appropriationsReform of Democratic Institutions andAccess to Information2-585 633167Not requiring appropriationsSupport Services for the Premier andthe Conseil exécutif2-5469 391799Permanent1 076Not requiring appropriationsSupport Services for the Premier andthe Conseil exécutif2-5469 391799Permanent1 076Not requiring appropriationsTotal for the portfolio265 3061 399	Total for the portfolio		1 198 397	97				
Permanent9Not requiring appropriations2-5612 030268Canadian Intergovernmental Affairs2-5612 030268Permanent1010Not requiring appropriations10Lieutenant-Governor's Office2-54857Youth2-589 267126Not requiring appropriationsReform of Democratic Institutions andAccess to Information2-585 633167Access to Information2-585 633167167168Not requiring appropriationsSupport Services for the Premier and the Conseil exécutif2-5469 391799Permanent1 0761 0761 0761 076Not requiring appropriations265 3061 3991 399Portfolio: Développement économique, Innovation et Exportation2-86352 0001 000Provision Concerning Financial Interventions Guranteed by the Government2-86352 0001 000	Portfolio: Conseil exécutif							
Not requiring appropriations 2-56 12 030 268 Permanent 10 10 Not requiring appropriations 10 10 Lieutenant-Governor's Office 2-54 857 Youth 2-58 9 267 126 Not requiring appropriations 10 10 Reform of Democratic Institutions and 2-58 5 633 167 Access to Information 2-58 5 633 167 Not requiring appropriations 2-54 69 391 799 Support Services for the Premier and 1076 1076 the Conseil exécutif 2-54 69 391 799 Permanent 1076 1076 1076 Not requiring appropriations 265 306 1 399 1076 Total for the portfolio 265 306 1 399 1099 Portfolio: Développement économique, Innovation et Exportation 2-86 352 000 1000 Provision Concerning Financial Interventions 2-86 352 000 1000 1000 1000	Native Affairs	2-56	167 033	39				
Canadian Intergovernmental Affairs 2-56 12 030 268 Permanent 10 10 Not requiring appropriations 10 Lieutenant-Governor's Office 2-54 857 Youth 2-58 9 267 126 Not requiring appropriations Reform of Democratic Institutions and Access to Information 2-58 5 633 167 Access to Information 2-54 69 391 799 799 Permanent 1076 Not requiring appropriations 2-54 69 391 799 799 799 799 Permanent 1076 10	Permanent		9					
Permanent 10 Not requiring appropriations 10 Lieutenant-Governor's Office 2-54 857 Youth 2-58 9 267 126 Not requiring appropriations 8 10 10 Reform of Democratic Institutions and Access to Information 2-58 5 633 167 Access to Information 2-54 69 391 799 10 10 Support Services for the Premier and 1 1076 1076 1076 1076 Not requiring appropriations 265 306 1 399 10 10 10 Total for the portfolio 265 306 1 399 10 <t< td=""><td></td><td></td><td></td><td></td><td></td><td></td><td></td><td></td></t<>								
Not requiring appropriations Lieutenant-Governor's Office 2-54 857 Youth 2-58 9 267 126 Not requiring appropriations Reform of Democratic Institutions and Access to Information 2-58 5 633 167 Not requiring appropriations Support Services for the Premier and 167 167 167 Support Services for the Premier and 1 076 1076 1076 1076 1076 Not requiring appropriations 265 306 1 399 1 399 1076	Canadian Intergovernmental Affairs	2-56	12 030	268				
Lieutenant-Governor's Office 2-54 857 Youth 2-58 9 267 126 Not requiring appropriations Reform of Democratic Institutions and Access to Information 2-58 5 633 167 Not requiring appropriations Support Services for the Premier and the Conseil exécutif 2-54 69 391 799 Permanent 1076 Not requiring appropriations Total for the portfolio 265 306 1 399 Portfolio: Développement économique, Innovation et Exportation Provision Concerning Financial Interventions Guaranteed by the Government 2-86 352 000	Permanent		10					
Youth2-589 267126Not requiring appropriationsReform of Democratic Institutions and Access to Information2-585 633167Not requiring appropriations2-545 9 391799Support Services for the Premier and the Conseil exécutif2-5469 391799Permanent1 0761 0761 076Not requiring appropriations265 3061 399	Not requiring appropriations							
Not requiring appropriations Reform of Democratic Institutions and Access to Information 2-58 5 633 167 Not requiring appropriations Support Services for the Premier and 2-54 69 391 799 Permanent 1 076 1076 1076 Not requiring appropriations 265 306 1 399 1199 Total for the portfolio 265 306 1 399 1199 Portfolio: Développement économique, Innovation et Exportation 2-86 352 000 1076	Lieutenant-Governor's Office	2-54	857					
Reform of Democratic Institutions and 2-58 5 633 167 Access to Information 2-58 5 633 167 Not requiring appropriations Support Services for the Premier and 1076 the Conseil exécutif 2-54 69 391 799 Permanent 1 076 1076 Not requiring appropriations 265 306 1 399 Total for the portfolio 265 306 1 399 Portfolio: Développement économique, Innovation et Exportation 2-86 352 000	Youth	2-58	9 267	126				
Access to Information 2-58 5 633 167 Not requiring appropriations Support Services for the Premier and the Conseil exécutif 2-54 69 391 799 Permanent 1 076 1 076 1 076 1 076 1 076 Not requiring appropriations 265 306 1 399 1 399 1 076 1 076 Portfolio: Développement économique, Innovation et Exportation 2-86 352 000 1 352 000 1 076	Not requiring appropriations							
Not requiring appropriations Support Services for the Premier and the Conseil exécutif 2-54 69 391 799 Permanent 1 076 Not requiring appropriations 265 306 1 399 Total for the portfolio 265 306 1 399 Portfolio: Développement économique, Innovation et Exportation 2-86 352 000 Provision Concerning Financial Interventions 2-86 352 000	Reform of Democratic Institutions and							
Support Services for the Premier and the Conseil exécutif 2-54 69 391 799 Permanent 1 076 1 076 Not requiring appropriations 265 306 1 399 Total for the portfolio 265 306 1 399 Portfolio: Développement économique, Innovation et Exportation 2-86 352 000	Access to Information	2-58	5 633	167				
The Conseil exécutif 2-54 69 391 799 Permanent 1 076 1 076 Not requiring appropriations 265 306 1 399 Total for the portfolio 265 306 1 399 Portfolio: Développement économique, Innovation et Exportation 2-86 352 000 Provision Concerning Financial Interventions 2-86 352 000	Not requiring appropriations							
Permanent 1 076 Not requiring appropriations 1 076 Total for the portfolio 265 306 1 399 Portfolio: Développement économique, Innovation et Exportation 265 306 1 399 Provision Concerning Financial Interventions Guaranteed by the Government 2-86 352 000	Support Services for the Premier and							
Not requiring appropriations	the Conseil exécutif	2-54	69 391	799				
Total for the portfolio 265 306 1 399 Portfolio: Développement économique, Innovation et Exportation Francial Interventions Provision Concerning Financial Interventions 2-86 352 000	Permanent		1 076					
Portfolio: Développement économique, Innovation et Exportation Provision Concerning Financial Interventions Guaranteed by the Government 2-86	Not requiring appropriations						=	
et Exportation Provision Concerning Financial Interventions Guaranteed by the Government 2-86 352 000	Total for the portfolio		265 306	1 399				
Provision Concerning Financial Interventions Guaranteed by the Government 2-86 352 000								
Guaranteed by the Government 2-86 352 000	•							
	-	2-86	352 000					
Total du portefeuille 352 000		2 00	002 000					
	Total du portefeuille		352 000					

11 Includind 172 269 to charge against appropriations allocated by Parliament for this purpose, the surplus of expenditure over estimates for the fiscal year ending March 31, 2006.12 The increase is due partly to the June 2007 ruling related to the remuneration of judges and pay equity.

13 The increase is due primarily of the portion to the provision for pay equity related to the public service and increase in the expenditure for the allowance for sick leave and vacations.

IRE	EXPENDITU	Expenditure not requiring	Expenditure excluding	Invest- ments	Unexpended appropria-	Authorized appropria-	Other permanent	Transfers & jurisdic-
200	2007 *	appropria- tions	expenditure not requiring appropriations	**	tions and negative adjustment of provisions	tions	appropria- tions	tion changes
					**			
		+		(-)	(-)		+	+, (-)
0.70	0.050		0.050		700	0.000		
2 732 19	2 850 16	16	2 850	30	729	3 609		4
13	10	10						(753 582)
2 874	2 831		2 831			2 831		(1 587)
297 343	389 290 ¹²		389 290	31 450	16 005	436 745	117 851	(1001)
162 729	302 185 ¹³		302 185	694 127 ¹¹	(505 254)	491 058		373 072
2 349	12		12			12	3	
468 046	697 184	16	697 168	725 607	(488 520)	934 255	117 854	(382 093)
153 933	155 520		155 520	39	5 464	161 023		(6 049)
64	70		70			70	61	
30	29	29						
11 158	11 256		11 256	72	1 289	12 617		319
49	54		54			54	44	
26	53	53						
1 071	1 074		1 074			1 074		217
8 704 12	8 488 9	9	8 488	4	901	9 393		
	-	-						
5 585	5 364		5 364	65	379	5 808		8
17	18	18						
48 965	46 929		46 929	381	13 256	60 566		(9 624)
2 199	4 069		4 069			4 069	2 993	
633	334	334						
232 446	233 267	443	232 824	561	21 289	254 674	3 098	(15 129)

(351 000)	1 000	1 000	 	·	
(351 000)	1 000	1 000	 		

Fiscal year ended March 31, 2007

(in thousands of dollars)

	Program detail	INITIAL /	APPROPF	RIATIONS	SUPPLEMENT	ARY APPROPI	RIATIONS
	page	Voted and	Alre	ady voted	Associated with the net	Associated with proceeds from sales	Other
		Permanent	Carry- overs	Voted on over more than one year	voted appro- priations		
		+	+	+	+	+	+
MISSION: ADMINISTRATION AND JUSTICE (cont'd)							
Portfolio: Finances							
Department Administration Permanent	2-124	44 027 10	1 242				
Not requiring appropriations Budget and Taxation Policy, Economic							
Analysis and Administration of Government Financial and Accounting Activities	2-124	106 949	1 512				
Permanent		11 333					
Not requiring appropriations							
Total for the portfolio		162 319	2 754				
Portfolio: Immigration et Communautés culturelles							
Organization Reporting to the Minister Not requiring appropriations	2-132	721					
Total for the portfolio		721					
Portfolio: Justice							
Judicial Activity	2-140	26 107					
Permanent		52 791					
Administration of Justice Permanent	2-140	258 715 10 026				2	
Not requiring appropriations		10 020				2	
Administrative Justice	2-142	10 165					
Protection Organization Reporting to the Minister Not requiring appropriations	2-144	7 627					
Criminal and Penal Prosecutions Not requiring appropriations	2-144	58 923					
Total for the portfolio		424 354				2	
Portfolio: Revenu							
Tax Administration	2-166	487 717	6 113				
Permanent		302 536				31	5 000
Not requiring appropriations							
Enterprise Registrar Permanent Not requiring appropriations	2-168	20 053					
Total for the portfolio		810 306	6 113			31	5 000

14 The variation is due primarily to the registration of an estimated account payable for remuneration of judges following the Superior Court ruling of June 4, 2007.

15 The variation is attribuable to the increase in the expenditure for doubtful debts and due primarily to accounts receivable resulting from intensified tax recovery efforts and the addition to the provision for doubtful debts for accounts receivable that are being opposed.

	EXPENDIT	Expenditure not requiring	Expenditure excluding	Invest- ments	Unexpended appropria-	Authorized appropria-	Other permanent	Transfers & jurisdic-
200	2007 *	appropria- tions	expenditure not requiring appropriations	**	tions and negative adjustment of provisions	tions	appropria- tions	tion changes
					**			
		+	=	(-)	(-)	=	+	+, (-)
37 438	37 416		37 416	1 914	6 113	45 443		174
10	9		9		1	10		
1 094	922	922						
40 860	39 930		39 930	1 085	25 673	66 688		(41 773)
7 855	8 046		8 046		3 287	11 333		
261	279	279						
87 518	86 602	1 201	85 401	2 999	35 074	123 474		(41 599)
665	703		703	3	15	721		
Ę	5	5				. <u></u>	,	
670	708	5	703	3	15	721		
24 548	28 424		28 424	940		29 364		3 257
60 018	122 710 ¹⁴		122 710		243	122 953	70 162	
254 912	248 529		248 529	9 290	4	257 823		(892)
9 845	14 120	44.004	14 120		169	14 289	4 261	
13 289 10 828	14 284 9 990	14 284	9 990		198	10 188		23
7 402	7 437		7 437	44	204	7 685		58
80	63	63						
47 042	61 204		61 204	710		61 914		2 991
	17	17						
427 964	506 778	14 364	492 414	10 984	818	504 216	74 423	5 437
480 490	481 834		481 834	4 080	23 980	509 894		16 064
522 762	589 802 ¹⁵		589 802	63 061	32	652 895	345 420	(92)
1 736	500	500						
13 952	12 958		12 958	144	7 002	20 104	-	51
1 458	3 565	565	3			3	3	

SUMMARY OF APPROPRIATIONS, EXPENDITURE AND OTHER COSTS BY MISSION (cont'd)

Fiscal year ended March 31, 2007

(in thousands of dollars)

	Program detail	INITIAL /	APPROPF	RIATIONS	SUPPLEMENT	ARY APPROPRIATIONS	
	page	Voted and	Alre	ady voted	Associated with the net	Associated with proceeds from sales	Other
		Permanent	Carry- overs	Voted on over more than one year	voted appro- priations		
		+	+	+	+	+	+
MISSION: ADMINISTRATION AND JUSTICE (cont'd)							
Portfolio: Sécurité publique							
Agencies Reporting to the Minister	2-186	29 237					
Permanent		3					
Security, Prevention and Internal Management	2-184	417 254					
Permanent		4 445					
Not requiring appropriations							
Sûreté du Québec	2-184	479 880					
Permanent							
Not requiring appropriations							
Total for the portfolio		930 819					
Portfolio: Services gouvernementaux							
Government Services	2-192	62 225					
Permanents		10					
Not requiring appropriations							
Total for the portfolio		62 235					
Portfolio: Travail							
Labour	2-214	22 810	689	6 500			
Permanent		3 021				1	
Not requiring appropriations							
Total for the portfolio		25 831	689	6 500		1	
TOTAL FOR THE MISSION		5 263 950	12 232	6 500	1 385	36	12 078

16 The variation is due to the increase in amounts paid for police and security-protection affairs as well as correctional services.

17 The 20 896 increase is due primarily to additional expenses of 17 200 in 2006-2007 for Services Québec, the upswing in operating, training and SAGIR amortization costs in the amount of 41 874 and the non-recurring expense of 44 200 in 2005-2006 for the creation of a provision for an asset's loss in value.

18 The decrease is due to the amounts granted in 2005-2006 to the Régie du bâtiment du Québec, which became a non-budgetary agency on December 1, 2005.

JRE	NDITU	EXPE	Expenditure not requiring	Expenditure excluding	Invest- ments	Unexpended appropria-	Authorized appropria-	Other permanent	Transfers & jurisdic-
200	*	2007	appropria- tions	expenditure not requiring appropriations	**	tions and negative adjustment of provisions	tions	appropria- tions	tion changes
						**			
		=	+		(-)	(-)		+	+, (-)
27 378		27 606		27 606	507	3	28 113 3		(1 124)
392 670	16	439 172		439 172	3 478	3	3 442 650		25 396
20 369		15 230		15 230	9		15 239	10 794	
4 882		5 047	5 047						
483 40		485 994		485 994	14 065		500 059		20 179
1 02		1 062		1 062			1 062	1 062	
12 27	_	11 553	11 553						·
942 004		985 664	16 600	969 064	18 059	3	987 126	11 856	44 451
91 65 [,]	17	112 547		112 547	7 687	19 365	139 599		77 374
2 387		9		9		1	10		
2 103	_	4 075	4 075						<u> </u>
96 141	_	116 631	4 075	112 556	7 687	19 366	139 609		77 374
55 891	18	31 858		31 858	337	4 361	36 556		6 557
2 952		2 707		2 707	11	304	3 022		
1 903	_	863	863						
60 746	_	35 428	863	34 565	348	4 665	39 578		6 557
4 295 053		4 846 175	48 567	4 797 608	994 569	(508 412)	5 283 765	624 937	(637 353)

SUMMARY OF APPROPRIATIONS, EXPENDITURE AND OTHER COSTS BY MISSION (cont'd)

Fiscal year ended March 31, 2007

(in thousands of dollars)

	Program detail	INITIAL	APPROPR	IATIONS	SUPPLEMENT	ARY APPROPRIATIONS	
	page	Voted and	Alrea	ady voted	Associated with the net	Associated with	Other
		Permanent	Carry- overs	Voted on over more than one year	voted appro- priations	proceeds from sales	
		+	+	+	+	+	+
MISSION: DEBT SERVICE							
Portfolio: Finances Debt Service and Interest on the Retirement Plans Account Permanent	2-126	7 205 000					
Total for the portfolio		7 205 000					
TOTAL FOR THE MISSION		7 205 000					
TOTAL OF APPROPRIATIONS, EXPENDITURE AND OTHER COSTS		58 817 435	18 845	445 500	36 784	5 693	20 978
Voted Permanent Not requiring appropriations		41 121 463 17 695 972	18 845	445 500	36 784	5 693	(2) 20 980
Not requiring appropriations (inventories) Negative adjustment of provisions							

19 Including 4 357 127 (2006: 4 043 803) for direct debt service and 2 643 023 (2006: 2 831 555) for interest on the pension plans account.

20 Not included in budgetary estimates.

Transfers & jurisdic-	Other permanent	Authorized appropria-	Unexpended appropria-	Invest- ments	Expenditure excluding	Expenditure not requiring	EXPENDITUR	E
tion changes	appropria- tions	tions	tions and negative adjustment of provisions	**	expenditure not requiring appropriations	appropria- tions	2007 *	2006
			**					
+, (-)	+	=	(-)	(-)	=	+	=	

628 239	7 833 239		833 089	7 000 150		7 000 150 ¹⁹	6 875 358
628 239	7 833 239		833 089	7 000 150		7 000 150	6 875 358
628 239	7 833 239		833 089	7 000 150		7 000 150	6 875 358
1 536 656	²⁰ 60 881 891	(502 959)	2 883 993	58 500 857	295 192	58 796 049	56 104 219
1 536 656	41 622 590 19 259 301	(714 271) 189 156	1 946 833 937 160	40 390 028 18 132 985		40 390 028 18 132 985	38 553 012 17 354 622
	10 200 001		001 100	10 102 000	234 399 60 793	234 399 60 793	217 322
		22 156		(22 156)		(22 156)	(20 737)

SUMMARY OF AUTHORIZED APPROPRIATIONS AND EXPENDITURE BY PORTFOLIO, GOVERNMENT DEPARTMENT OR AGENCY AND EXPENDITURE SUPERCATEGORY

Fiscal year ended March 31, 2007

(in thousands of dollars)

	Appropriations authorized for expenditure	Expenditure *= _	Remuneration +
ASSEMBLÉE NATIONALE	102 108	101 464	79 879
PERSONNES DÉSIGNÉES PAR L'ASSEMBLÉE NATIONALE			
Lobbyists Commissioner Chief Electoral Officer - Commission de la représentation Public Protector Auditor General	2 502 95 932 12 703 22 118	2 452 94 191 11 330 20 620	1 708 57 557 8 107 15 226
	133 255	128 593	82 598
AFFAIRES MUNICIPALES ET RÉGIONS			
Ministère des Affaires municipales et des Régions Commission municipale du Québec Régie du logement	1 838 814 2 051 16 269 1 857 134	1 838 522 2 051 16 269 1 856 842	37 726 1 617 12 401 51 744
AGRICULTURE, PÊCHERIES ET ALIMENTATION			
Ministère de l'Agriculture, des Pêcheries et de l'Alimentation Commission de protection du territoire agricole du Québec Régie des marchés agricoles et alimentaires du Québec	672 135 8 609 4 039 684 783	671 927 8 411 3 836 684 174	113 413 6 898 2 980 123 291
CONSEIL DU TRÉSOR ET ADMINISTRATION GOUVERNEMENTALE			
Conseil du trésor et Administration gouvernementale Commission de la fonction publique	710 323 3 449 713 772	694 318 2 850 697 168	635 517 2 312 637 829
			001 023
CONSEIL EXÉCUTIF	040 450	000.040	54 000
Ministère du Conseil exécutif Commission d'accès à l'information	249 459 4 049	228 943 3 881	51 292 3 122
	253 508	232 824	54 414
CULTURE ET COMMUNICATIONS			
Ministère de la Culture et des Communications Commission des biens culturels du Québec Conseil supérieur de la langue française Office québécois de la langue française	569 207 444 1 501 18 830	568 881 444 1 327 18 602	40 232 286 732 14 366
	589 982	589 254	55 616

* Excluding depreciation of fixed assets and use of inventories which do not require appropriations.
 ** Expenses related to depreciation and the use of inventories are included in the "Operating" supercategory.

Tot	Operating expenditure not requiring appropriations **	Debt service	Allocation to a special fund +	Transfer +	Doubtful accounts and other provisions +	Operating *+
experioru		Debt Service				Operating +
106 74	5 282	=		29		21 556
2 52 95 27	73 1 079			2 709		744 33 925
11 64 ⁻	311					3 223
21 124	504					5 394
130 560	1 967			2 709		43 286
1 840 97	2 456		35 406	1 746 649	3 669	15 072
2 058 16 492	7 223					434 3 868
1 859 52	2 686		35 406	1 746 649	3 669	19 374
680 569	8 642			516 075	976	41 463
8 784	373			510 075	570	1 513
3 878	42				7	849
693 23 [.]	9 057	=		516 075	983	43 825
694 318			15 868	22 037	2	20 894
2 860	16					538
697 184	16		15 868	22 037	2	21 432
229 368 3 899	425 18			158 446		19 205 759
233 26	443			158 446		19 964
570 56	1 685			506 612	397	21 640
570 560	1 005			500 012	591	158
1 330	9			15		580
18 83	230			229		4 007
591 178	1 924			506 856	397	26 385

SUMMARY OF AUTHORIZED APPROPRIATIONS AND EXPENDITURE BY PORTFOLIO, GOVERNMENT DEPARTMENT OR AGENCY AND EXPENDITURE SUPERCATEGORY (cont'd)

Fiscal year ended March 31, 2007

(in thousands of dollars)

	Appropriations authorized for expenditure	Expenditure *=	Remuneration +
DÉVELOPPEMENT DURABLE, ENVIRONNEMENT ET PARCS			
Ministère du Développement durable, de l'Environnement et des Parcs	179 563	176 054	96 981
Bureau d'audiences publiques sur l'environnement	5 627	5 425	3 685
	185 190	181 479	100 666
DÉVELOPPEMENT ÉCONOMIQUE, INNOVATION ET EXPORTATION	611 204	517 012	58 466
ÉDUCATION, LOISIR ET SPORT			
Ministère de l'Éducation, du Loisir et du Sport	12 648 996	12 622 016	90 748
Commission consultative de l'enseignement privé	114	114	52
Conseil supérieur de l'éducation	2 205	2 205	1 608
	12 651 315	12 624 335	92 408
EMPLOI ET SOLIDARITÉ SOCIALE	4 085 688	4 084 571	161 853
FAMILLE, AÎNÉS ET CONDITION FÉMININE			
Ministère de la Famille, des Aînés et de la Condition féminine	1 693 064	1 671 480	27 570
Conseil du statut de la femme	4 494	4 239	3 037
Curateur public	43 213	42 885	31 995
	1 740 771	1 718 604	62 602
FINANCES	7 119 500	7 085 551	42 766
IMMIGRATION ET COMMUNAUTÉS CULTURELLES			
Ministère de l'Immigration et des Communautés culturelles Conseil des relations interculturelles	122 561 717	122 557 703	63 366 471
	123 278	123 260	63 837

Opera	ating *+	Doubtful accounts and other provisions +	Transfer +	Allocation to a special fund +	Debt service	Operating expenditure not requiring appropriations **	Total expenditure
42 8	872 740	107	36 094			9 378 51	185 432 5 476
44 (612	107	36 094			9 429	190 908
35	105	7 521	415 920			2 205	519 217
44 :	500 62	4 327	12 482 441			13 597	12 635 613 114
(597					19	2 224
45	159	4 327	12 482 441			13 616	12 637 951
102 :	924	6 136	2 769 759	1 043 899		132	4 084 703
	218	19	1 634 673			777	1 672 257
12	202 887	3				10 5 542	4 249 48 427
213	307	22	1 634 673			6 329	1 724 933
24 4	436		17 749	450	7 000 150	1 201	7 086 752
30	899 232		28 292			1 740 5	124 297 708
31	131		28 292			1 745	125 005

SUMMARY OF AUTHORIZED APPROPRIATIONS AND EXPENDITURE BY PORTFOLIO, GOVERNMENT DEPARTMENT OR AGENCY AND EXPENDITURE SUPERCATEGORY (cont'd)

Fiscal year ended March 31, 2007

(in thousands of dollars)

	Appropriations authorized for	- +	5 /
	expenditure	Expenditure *=	Remuneration
JUSTICE			
Ministère de la Justice Comité de la rémunération des juges de la Cour du	633 051	627 330	259 680
Québec et des cours municipales Commission des droits de la personne et	200	1	
des droits de la jeunesse	13 772	13 755	10 702
Conseil de la justice administrative	411	373	166
Conseil de la magistrature	2 139	2 095	331
Directeur des poursuites criminelles et pénales	61 205	61 204	49 739
Office de la protection du consommateur Tribunal des droits de la personne	7 636 674	7 437 671	5 630 390
	719 088	712 866	326 638
RELATIONS INTERNATIONALES	99 639	99 639	48 639
RESSOURCES NATURELLES ET FAUNE	447 777	447 702	104 570
REVENU			
Ministère du Revenu	1 091 093	1 071 636	294 625
Le Registraire des entreprises	14 573	12 961	9 890
	1 105 666	1 084 597	304 515
SANTÉ ET SERVICES SOCIAUX			
Ministère de la Santé et des Services sociaux	16 688 508 ¹	16 767 869 ¹	50 783
Commissaire à la santé et au bien-être	1 395	1 395	759
Office des personnes handicapées du Québec Régie de l'assurance maladie du Québec	11 783 5 686 001	11 536 5 670 177	8 102
	22 387 687	22 450 977	59 644

1 See over expenditure at "Breakdown of authorized appropriations expenditure and other costs by program, element and supercategory" page 2-175.

SÉCURITÉ PUBLIQUE

SERVICES GOUVERNEMENTAUX	121 683	112 556	9 414
	969 068	969 064	465 165
Commission québécoise des libérations conditionnelles	3 175	3 175	2 009
Bureau du coroner	6 512	6 512	3 533
Ministère de la Sécurité publique	959 381	959 377	459 623

Operating *+	Doubtful accounts and other provisions +	Transfer +	Allocation to a special fund +	Debt service	Operating expenditure not requiring appropriations **	Total expenditure
140 435	5 333	207 982	13 900		14 284	641 614
1						1
3 053 207 1 764					188	13 943 373 2 095
11 465 1 807 					17 63	61 221 7 500 671
159 013	5 333	207 982	13 900		14 552	727 418
27 050		23 950			2 070	101 709
43 886_	5 540	18 014	275 692		15 053	462 755
113 889 <u>3 068</u>	547 717	123	115 282		500 565	1 072 136 13 526
116 957	547 720	123	115 282		1 065	1 085 662
73 462 536		16 643 624 100			1 411	16 769 280 1 395
2 540		894 5 670 177			117	11 653 5 670 177
76 538		22 314 795			1 528	22 452 505
239 228 2 979 1 166	33	64 395	196 098		16 600	975 977 6 512 3 175
243 373	33	64 395	196 098		16 600	985 664
65 855		37 287			4 075	116 631

SUMMARY OF AUTHORIZED APPROPRIATIONS AND EXPENDITURE BY PORTFOLIO, GOVERNMENT DEPARTMENT OR AGENCY AND EXPENDITURE SUPERCATEGORY (cont'd)

Fiscal year ended March 31, 2007

(in thousands of dollars)

	Appropriations authorized for expenditure	Expenditure *=	Remuneration +
TOURISME	143 418	143 418	
TRANSPORTS			
Ministère des Transports	1 809 839	1 809 839	173 820
Commission des transports du Québec	11 001	10 503	7 923
	1 820 840	1 820 342	181 743
TRAVAIL			
Ministère du Travail	28 947	26 215	8 721
Commission de l'équité salariale	5 520	5 239	3 860
Conseil consultatif du travail et de la main-d'oeuvre	457	413	258
Conseil des services essentiels	2 976	2 698	1 946
	37 900	34 565	14 785
TOTAL FOR THE GOVERNMENT	58 704 254	58 500 857	3 183 082

For detail by category, see section 2, by portfolio.

Operating *+	and other provisions +	Transfer +	Allocation to a special fund +	Debt service	expenditure not requiring appropriations **	Tot expenditu
		84 499	58 919	· ·		143 41
283 569	470	572 161	779 819		182 000	1 991 83
2 580					1 354	11 85
286 149	470	572 161	779 819		183 354	2 003 69
2 886		14 608			752	26 90
1 379					94	5 33
155					2	41
752					15	2 71
5 172		14 608			863	35 42
1 524 489	582 260	43 675 543	2 535 333	7 000 150	295 192	58 796 04

SUMMARY OF TRANSFER EXPENDITURE

Fiscal year ended March 31, 2007 (in thousands of dollars)

BENEFICIARY *	Remuneration	Operating
Enterprises		
Health and social services institutions	10 748 211	3 934 584
School boards and educational institutions	9 218 775	1 503 265
Municipalities and municipal bodies		10
Non-profit organizations	100 844	53 538
Individuals:		
Income security		
Health insurance	3 947 436	2
Other	46 653	6
Government enterprises and agencies	433 949	237 189
		5 700 504
BREAKDOWN:	24 495 868	5 728 594
1 Assemblée nationale		
2 Personnes désignées par l'Assemblée nationale		
3 Affaires municipales et Régions	19 886	5 993
4 Agriculture, Pêcheries et Alimentation	41 035	12 500
5 Conseil du trésor et Administration gouvernementale	21 882	
6 Conseil exécutif		
7 Culture et Communications	101 650	73 197
8 Développement durable, Environnement et Parcs		6 015
9 Développement économique, Innovation et Exportation	2 928	6 627
10 Éducation, Loisir et Sport	9 207 876	1 506 602
11 Emploi et Solidarité sociale	6 943	2 682
12 Famille, Aînés et Condition féminine		30 097
13 Finances	11 858	2 327
14 Immigration et Communautés culturelles		
15 Justice	117 160	17 769
16 Relations internationales		
17 Ressources naturelles et Faune	2 039	
18 Revenu		
19 Santé et Services sociaux	14 915 904	4 020 691
20 Sécurité publique		7 996
21 Services gouvernementaux		
22 Tourisme	22 269	26 105
23 Transports	24 438	9 993
24 Travail	<u> </u>	
	24 495 868	5 728 594

Total transfers for capital expenditures and the repayment of principal on borrowings contracted for capital expenditures.

* Corresponds to the entity to which these sums are ultimately destined. If the assistance is paid by an intermediary and the end beneficiary cannot be identified after a reasonable effort, the initial beneficiary is indicated.
 1 Certain comparative figures were reclassified and adjusted for consistency with the presentation adopted in 2007.

	2006	2007	Support	Interest	Capital	
-		1			Other	Principal
	998 522	1 068 687	1 033 118	3 232	29 438	2 899
	14 603 573	15 478 024	198 255	271 252	15 743	309 979
	11 821 302	12 131 470	310 268	559 274	27 405	512 483
	1 759 792	1 931 497	1 128 705	322 772	42 669	437 341
	2 531 472	2 646 369	2 309 406	86 851	10 031	85 699
	2 716 575	2 746 038	2 746 038			
	5 521 203	5 871 234	1 923 796			
	647 533	712 569	632 771	4 939	24 135	4 065
-	992 243	1 089 655	220 775	84 608	25 600	87 534
=	41 592 215	43 675 543	10 503 132	1 332 928	175 021	1 440 000
	31	29	29			
	2 778	2 709	2 709			
	1 649 844	1 746 649	979 122	335 216	16 294	390 138
	484 366	516 075	435 129	156	27 152	103
	24 201	22 037	155			
	157 866	158 446	141 358	6 619	3 022	7 447
	455 890	506 856	210 067	46 114	2 264	73 564
	33 322	36 094	9 811	7 071	514	12 683
	395 650	415 920	396 160	2 792	1 089	6 324
	12 119 518	12 482 441	683 890	554 663	29 583	499 827
	2 738 544	2 769 759	2 759 627	21	486	
	1 523 548	1 634 673	1 598 211	1 962	593	3 810
	16 175	17 749	3 564			
	23 260	28 292	28 292			
	213 944	207 982	72 540		513	
	25 399	23 950	23 950			
	19 836	18 014	9 665	4 856	1 454	
	124	123	123			
	21 021 084	22 314 795	2 761 185	271 207	35 877	309 931
	48 160	64 395	56 399			
	22 829	37 287	37 287			
	84 339	84 499		19 704		16 421
	515 024	572 161	279 251	82 547	56 180	119 752
-	16 483	14 608	14 608			
	41 592 215	43 675 543	10 503 132	1 332 928	175 021	1 440 000

1 615 021

_

SUMMARY OF ALLOCATIONS TO A SPECIAL FUND

Fiscal year ended March 31, 2007

(in thousands of dollars)

	Remune- ration	Operating	Capital	Interest	Support	2007	1	2006
Affaires municipales et Régions					35 406	35 406		27 143
Conseil du trésor et Administration gouvernementale		220	5 672	9 976		15 868		4 437
Emploi et Solidarité sociale	121 680	47 836	28 727	2 759	842 897	1 043 899		1 024 950
Finances		450				450		450
Justice	260	1 064			12 576	13 900		11 336
Relations internationales								10 750
Ressources naturelles et Faune	92 689	83 748	12 400	12 800	74 055	275 692		220 686
Revenu	52 284	19 951	40 446	2 601		115 282		109 512
Sécurité publique	153 361	37 803	4 934			196 098		199 545
Services gouvernementaux								44 200
Tourisme	15 606	13 636			29 677	58 919		74 276
Transports	64 838	33 266	400 755	279 416	1 544	779 819		673 003
	500 718	237 974	492 934	307 552	996 155	2 535 333		2 400 288

1 Certain comparative figures were reclassified and adjusted for consistency with the presentation adopted in 2007.

SUMMARY OF REMUNERATION BY SUPERCATEGORY

Fiscal year ended March 31, 2007

(in thousands of dollars)

	Remuneration	Transfer	Allocation to a special fund	Total expenditure	Fixed assets	Total remuneration
Assemblée nationale	79 879			79 879	578	80 457
Personnes désignées par l'Assemblée nationale	82 598			82 598	231	82 829
Affaires municipales et Régions	51 744	19 886		71 630	33	71 663
Agriculture, Pêcheries et Alimentation	123 291	41 035		164 326	708	165 034
Conseil du trésor et Administration gouvernementale	637 829	21 882		659 711		659 711
Conseil exécutif	54 414			54 414		54 414
Culture et Communications	55 616	101 650		157 266	19	157 285
Développement durable, Environnement et Parcs	100 666			100 666	1 262	101 928
Développement économique, Innovation et Exportation	58 466	2 928		61 394		61 394
Éducation, Loisir et Sport	92 408	9 207 876		9 300 284	589	9 300 873
Emploi et Solidarité sociale	161 853	6 943	121 680	290 476		290 476
Famille, Aînés et Condition féminine	62 602			62 602	1 358	63 960
Finances	42 766	11 858		54 624	360	54 984
Immigration et Communautés culturelles	63 837			63 837	1 482	65 319
Justice	326 638	117 160	260	444 058	3 919	447 977
Relations internationales	48 639			48 639		48 639
Ressources naturelles et Faune	104 570	2 039	92 689	199 298	2 907	202 205
Revenu	304 515		52 284	356 799		356 799
Santé et Services sociaux	59 644	14 915 904		14 975 548	198	14 975 746
Sécurité publique	465 165		153 361	618 526	2 424	620 950
Services gouvernementaux	9 414			9 414		9 414
Tourisme		22 269	15 606	37 875		37 875
Transports	181 743	24 438	64 838	271 019	5 305	276 324
Travail	14 785			14 785		14 785
-	3 183 082	24 495 868	500 718	28 179 668	21 373	28 201 041



DETAIL OF REVENUE, APPROPRIATIONS, EXPENDITURE AND OTHER COSTS

SECTION 2

DETAIL OF REVENUE, APPROPRIATIONS, EXPENDITURE AND OTHER COSTS

TABLE OF CONTENTS

PAGE

Assemblée nationale	2-3
Personnes désignées par l'Assemblée nationale	2-11
Affaires municipales et Régions	2-19
Agriculture, Pêcheries et Alimentation	2-34
Conseil du trésor et Administration gouvernementale	2-43
Conseil exécutif	2-53
Culture et Communications	2-63
Développement durable, Environnement et Parcs	2-74
Développement économique, Innovation et Exportation	2-83
Éducation, Loisir et Sport	2-91
Emploi et Solidarité sociale	2-103
Famille, Aînés et Condition féminine	2-111
Finances	2-120
Immigration et Communautés culturelles	2-131
Justice	2-138
Relations internationales	2-149
Ressources naturelles et Faune	2-155
Revenu	2-164
Santé et Services sociaux	2-173
Sécurité publique	2-182
Services gouvernementaux	2-191
Tourisme	2-198
Transports	2-204
Travail	2-213

ASSEMBLÉE NATIONALE

BREAKDOWN OF REVENUE BY CATEGORY, SUBCATEGORY AND SUB-SUBCATEGORY

Fiscal year ended March 31, 2007

(in thousands of dollars)

	2007	2006
Miscellaneous revenue		
Sales of goods and services National Assembly own-source revenue National Assembly shop	2 610	2 658 271
	2 610	2 929
Less: Amounts entered in the National Assembly own-source revenue account	2 610	2 929
Recoveries Prior years' expenditures		225
	191	225
Total own-source revenue	191	225
Total revenue	191	225

ASSEMBLÉE NATIONALE

BREAKDOWN OF AUTHORIZED APPROPRIATIONS, EXPENDITURE AND OTHER COSTS BY PROGRAM, ELEMENT AND SUPERCATEGORY Fiscal year ended March 31, 2007

(in thousands of dollars) CHARGES τ.

	OGRAMS ments	AUTHORIZED APPROPRIATIONS	Loans, investments, advances & others	Fixed assets	Expenditure	REMUNERATION
	OGRAM 1 nmary: page 1-22		SECRÉTARIAT GI AND INSTITUTION	ÉNÉRAL, PARLIAN NAL AFFAIRS	IENTARY AFFAI	RS
1.	Secrétariat général, legal affairs, library and security					
2.	Permanent ¹ Parliamentary affairs	10 854	2		10 400	9 342
3.	Permanent ¹ Institutional affairs	2 754			2 754	2 530
	Permanent ¹	6 854	3		6 840	4 755
то ⁻ 1	TAL Act respecting the National Assembly, (R.S.Q	20 462 ., c. A-23.1).	5_	:	19 994	16 627
	OGRAM 2 nmary: page 1-22		SECRÉTARIAT GI ADMINISTRATIVE	ÉNÉRAL ADJOINT S	AUX AFFAIRES	
1.	Technical and Administrative support Permanent ¹	21 432		6 768	13 104	7 357
2.	Management support Permanent ¹ Not requiring appropriations	14 676		450	14 226 5 282	12 151
то	TAL	36 108		7 218	32 612	19 508
1	Act respecting the National Assembly, (R.S.Q					
	OGRAM 3 nmary: page 1-22		STATUTORY SUP	PORT SERVICES I		NTARIANS
1.	Indemnities and Allocations Permanent ¹ Permanent ²	17 063 8 491	16		17 063 8 392	17 063 830
2.	Members' Staff Permanent ²	20 673	2		20 671	18 110
3.	Parties' Research Services Permanent ²	1 799			1 799	1 593
4.	Pension Plan of the Members of the National Assembly Permanent ¹	6 042			6 042	6 042

 TOTAL
 54 068
 18
 53 967

 1
 Act respecting the conditions of employment and the pension plan of the Members of the National Assembly, (R.S.Q., c. C-52.1).

43 638

2 Act respecting the National Assembly, (R.S.Q., c. A-23.1).

	DOUBTFUL				UNEXPE	NDED APPROPRI	ATIONS
	ACCOUNTS		ALLOCATIONS				
	AND OTHER		TO A SPECIAL	DEBT	Suspension of		
OPERATING	PROVISIONS	TRANSFER	FUND	SERVICE	right to commit	Carry-overs	Other

The objective of this program is to assist Members in the exercise of their duties as legislators and controllers of government activity, to inform Members of Parliament and citizens of the National Assembly's activities, administer the library, assure the security of people and property, and provide for protocol and pedagogical activities, as well as inter-parliamentary activities.

1 050	8			452
224				
2 085	 	 - <u></u>	 	11
3 359	 8	 	 	463

The objective of this program is to provide the support necessary for parliamentarians and administrative units with regard to the management of financial, human and material resources, as well as services relating to the dissemination of the debates and information technology, along with the management of restaurants and buildings.

5 747				1 560
2 075 5 282	 	 	 	
13 104	 	 	 	1 560

The objective of this program is to ensure that Members have necessary resources for carrying out their duties.

7 562				83
2 540	21			
206				
10 308	 21	 	 	83

Fiscal year ended March 31, 2007

(in thousands of dollars)

			CHARGES		
PROGRAMS Elements	AUTHORIZED APPROPRIATIONS	Loans, investments, advances & others	Fixed assets	Expenditure	REMUNERATION
PROGRAM 4 Summary: page 1-22		SELECT COMMIT	TEE		
 Administration of the Select Committee Permanents¹ 	181			72	31
 Research and Support for the Parti libéral du Quél Permanents¹ 	ре 67			25	25
 Research and Support for the Parti québécois Permanents¹ 	50			32	32
 Research and Support for Action démocratique du Québec Permanents ¹ 	10				
Permanents	46		· .	44	18_
TOTAL 1 Act respecting the National Assembly, (R.S.Q., c.)	A-23.1).			173	106
TOTAL FOR THE PORTFOLIO Permanent Not requiring appropriations	110 982	23	7 218	101 464 5 282	79 879
TOTAL	110 982	23	7 218	106 746	79 879 ¹

1 Including 5 935 for 61 executives (deputy ministers, chief executive officers of agencies, managerial staff and personnel of equivalent standing).

	DOUBTFUL				UNEXPE	NDED APPROPRI	ATIONS
	ACCOUNTS		ALLOCATIONS				
	AND OTHER		TO A SPECIAL	DEBT	Suspension of		
OPERATING	PROVISIONS	TRANSFER	FUND	SERVICE	right to commit	Carry-overs	Other

The National Assembly has created a select committee in order to study the draft bill concerning the Election Act.

41				109
				42
				18
26				2
67	 	 	 	2
21 556 5 282	 29	 	 	2 277
26 838	 29	 	 	2 277

ASSEMBLÉE NATIONALE

TRANSFERS - BY FINANCIAL ASSISTANCE CATEGORY AND CATEGORY OF BENEFICIARY

Fiscal year ended March 31, 2007

(in thousands of dollars)

	Authorized appropriations	Expenditure	
		ENTER	HSS
Program 1 - Secrétariat général, parliamentary affairs ans institutional affairs Other	8_		
Program 3 - Statutory Support Services for Parliamentarians Other	21		
Total Appropriations and Expenditures	29		

ENTER - Enterprises

HSS - Health and social services EDUC - School boards and educational institutions

MUNI - Municipalities

NPO - Non-profit organizations IND - Individuals

GEA - Government enterprises and agencies

EDUC	MUNI	NPO	IND	GEA	2007	2006
			8		8	5_
4		17			21	26
4		17	8		29	31

ASSEMBLÉE NATIONALE

TRANSFER EXPENDITURE ALLOTMENT BY EXPENDITURE CATEGORY Fiscal year ended March 31, 2007 (in thousands of dollars)

	Authorized appropriations	2007_	2006
Support	29	29	31
TOTAL FOR THE PORTFOLIO	29	29	31

PERSONNES DÉSIGNÉES PAR L'ASSEMBLÉE NATIONALE

BREAKDOWN OF REVENUE BY CATEGORY, SUBCATEGORY AND SUB-SUBCATEGORY

Fiscal year ended March 31, 2007

(in thousands of dollars)

	2007	2006
Miscellaneous revenue		
Sales of goods and services Cost of transmitting information from the permanent electoral list Miscellaneous	456 61_ 517	567 66633
Interest Miscellaneous	17	
Fines and forfeitures Withdrawal - political party Miscellaneous	125 11	
Recoveries Prior years' expenditures	124	190
Total own-source revenue	794794	854
Total revenue	794	854

2-12

PERSONNES DÉSIGNÉES PAR L'ASSEMBLÉE NATIONALE

BREAKDOWN OF AUTHORIZED APPROPRIATIONS, EXPENDITURE AND OTHER COSTS BY PROGRAM, ELEMENT AND SUPERCATEGORY Fiscal year ended March 31, 2007 (in thousands of dollars)

		CHARGES				
PROGRAMS Elements	AUTHORIZED APPROPRIATIONS	Loans, investments, advances & others	Fixed assets	Expenditure	REMUNERATION	
PROGRAM 1 Summary: page 1-22		THE PUBLIC PRO	DTECTOR			
 The Public Protector Permanent ¹ Not requiring appropriations 	12 765 293		136	11 046 284 311	7 823 284	
TOTAL 1 Public Protector Act, (R.S.Q., c. P-32).	13 058		136	11 641	8 107	
PROGRAM 2 Summary: page 1-22		THE AUDITOR GE	ENERAL			
 The Auditor General Not requiring appropriations 	22 368		132	20 620 504	15 226	
TOTAL	22 368		132	21 124	15 226	
PROGRAM 3 Summary: page 1-22		ADMINISTRATION	N OF THE ELECTO	RAL SYSTEM		
 Internal Management and Support Permanent ¹ Not requiring appropriations 	17 572		47	15 067 449	11 880	
2. Commission de la représentation électorale Permanent ¹	166			80		
 Electoral Activities Permanent ¹ Not requiring appropriations 	81 293		2 249	79 044 630	45 677	

99 031

<u>2 296</u> <u>95 270</u> <u>57 557</u>

TOTAL 1 Election Act, (R.S.Q., c. E-3.3).

	DOUBTFUL				UNEXPE	NDED APPROPRIA	ATIONS
	ACCOUNTS		ALLOCATIONS				
	AND OTHER		TO A SPECIAL	DEBT	Suspension of		
OPERATING	PROVISIONS	TRANSFER	FUND	SERVICE	right to commit	Carry-overs	Other

The objective of this program is to enable the Public Protector to consider and appraise citizens' complaints regarding government administration.

3 223			365	1 218 9
311	 	 	 	
3 534	 	 	 365	1 227

The objective of this program is to enable the Auditor General to carry out an audit, to verify conformity and optimal use of the resources of the Consolidated Revenue Fund, departments and several government agencies and enterprises and to report the results of this examination to the National Assembly.

5 394 504			635	981
504	 	 	 	
5 898	 	 	 635	981

The objective of this program is to enforce legislation respecting election administration and the financing of political parties.

3 187				2 458
449				
80				86
30 658	2 709			
630	 	 	 	
35 004	 2 709	 	 	2 544

PERSONNES DÉSIGNÉES PAR L'ASSEMBLÉE NATIONALE

(in thousands of dollars)

PROGRAMS Elements	AUTHORIZED APPROPRIATIONS	Loans, investments, advances & others	Fixed assets	Expenditure	REMUNERATION
PROGRAM 4 Summary: page 1-22					
 The Lobbyists Commissioner Not requiring appropriations 	2 527		25	2 452 73	1 708
TOTAL	2 527		25	2 525	1 708
TOTAL FOR THE PORTFOLIO					
Voted Permanent Not requiring appropriations	37 660 99 324		293 2 296	34 118 94 475 1 967	24 757 57 841
TOTAL	136 984		2 589	130 560	82 598 ¹

1 Including 6 013 for 61 executives (deputy ministers, chief executive officers of agencies, managerial staff and personnel of equivalent standing).

	DOUBTFUL				UNEXPENDED APPROPRIATIONS		
	ACCOUNTS		ALLOCATIONS				
	AND OTHER		TO A SPECIAL	DEBT	Suspension of		
OPERATING	PROVISIONS	TRANSFER	FUND	SERVICE	right to commit	Carry-overs	Other

The objective of this program is to allow the Lobbyists Commissioner to oversee and control lobbying activities with those holding a public trust within parliamentary, government and municipal institutions.

744 73				50
817	 	 	 	50

9 361 33 925	2 709		1 000	2 249 2 553
1 967		 	 	
45 253	2 709	 	 1 000	4 802

2-16

PERSONNES DÉSIGNÉES PAR L'ASSEMBLÉE NATIONALE

TRANSFERS - BY FINANCIAL ASSISTANCE CATEGORY AND CATEGORY OF BENEFICIARY

Fiscal year ended March 31, 2007

(in thousands of dollars)			
	Authorizedappropriations	Expenditure	
Program 1 - The Public Protector Other		ENTER	HSS
Program 3 - Administration of the Electoral System Financing of Political Parties	2 709		
Total Appropriations and Expenditures	2 709		

ENTER - Enterprises

HSS - Health and social services

EDUC - School boards and educational institutions

MUNI - Municipalities

NPO - Non-profit organizations IND - Individuals

GEA - Government enterprises and agencies

EDUC	MUNI	NPO	IND	GEA	2007	2006
						33
		2 709			2 709	2 745
		2 709			2 709	2 778

2-18

PERSONNES DÉSIGNÉES PAR L'ASSEMBLÉE NATIONALE

TRANSFER EXPENDITURE ALLOTMENT BY EXPENDITURE CATEGORY Fiscal year ended March 31, 2007 (in thousands of dollars)

	Authorized appropriations	2007	2006_
Support	2 709	2 709	2 778
TOTAL FOR THE PORTFOLIO	2 709	2 709	2 778

BREAKDOWN OF REVENUE BY CATEGORY, SUBCATEGORY AND SUB-SUBCATEGORY

Fiscal year ended March 31, 2007

(in thousands of dollars)
--------------------------	---

	2007	2006
Duties and permits		
Other Régie du logement fees	4 485	4 598
Miscellaneous revenue		
Sales of goods and services Miscellaneous		
Interest Loans to municipalities and municipal bodies Accounts receivable Miscellaneous	1 038 92 8	293 10 8 311
Recoveries Prior years' expenditures Prior years' subsidies Unclaimed property filed with the State	492 434 4	389 1 293 145 1 827
	2 104	2 155
Total own-source revenue Government of Canada transfers	6 589	6753
Other programs Infrastructures program Infrastructures 2005	52 901 6 583	48 376
	59 484	48 376
Less: Amounts entered in specific purpose accounts Account related to the Infrastructures program Account related to the Infrastructures 2005 Total Government of Canada transfers	52 901 6 583	48 376
Total revenue	6 589	6 753
	0 369	0755

BREAKDOWN OF AUTHORIZED APPROPRIATIONS, EXPENDITURE AND OTHER COSTS BY PROGRAM, ELEMENT AND SUPERCATEGORY Fiscal year ended March 31, 2007 (in thousands of dollars)

		CHARGES			
AUTHORIZED APPROPRIATIONS	Loans, investments, advances & others	Fixed assets	Expenditure	REMUNERATION	
	GREATER MONTRÉAL PROMOTION AND DEVELOPMENT				
56 426			56 426		
19 133	4 497 ²		14 636		
972			972		
76 531	4 497		72 034		
).					
-		AUTHORIZED advances & advances & others dvances & advances & advan	Loans, investments, advances & APPROPRIATIONS advances & Fixed assets GREATER MONTRÉAL PROMOTION 56 426 19 133 4 497 972	Loans, investments, advances & advances & APPROPRIATIONS advances & Expenditure GREATER MONTRÉAL PROMOTION AND DEVELOP 56 426 56 426 19 133 4 497 2 14 636 972 972 972 972	

Summary: page 1-14

1.	Construction of Water and Sewer Systems	21 169	21 169	
2.	Québec Sewage Treatment Program	440 940	440 940	
3.	Infrastructures	115 757	115 757	653
4.	Urban Renewal and Town Renewal	8 168	8 168	
тс	DTAL	586 034	586 034	653

	DOUBTFUL				UNEXPE		TIONS
	ACCOUNTS		ALLOCATIONS				
	AND OTHER		TO A SPECIAL	DEBT	Suspension of		
OPERATING	PROVISIONS	TRANSFER	FUND	SERVICE	right to commit	Carry-overs	Other

This program seeks to promote and support the economic, cultural and social development of greater Montréal in order to foster its progress, vitality and the broadening of its influence. Furthermore, it is intended to provide financial support for the realization of initiatives designed to further the development and promotion of the greater Montréal area while acting as a catalyst and rallying point for the promotion of its interests. It facilitates cooperation among the numerous private and public sector partners in the area, notably concerning urban planning, monitors the consistency of government initiatives for this territory, and assumes responsibility for government policy concerning local and regional governance.



This program procures financing to facilitate the construction of water supply and wastewater systems and municipal wastewater purification in all regions of Québec. Moreover, it allows for the provision of financial support to rebuild infrastructure in municipalities, urban communities and northern communities particularly by the Infrastructures and Urban Renewal and Town Improvement programs.

	21 169			
	440 940			
477	114 627			
3_	 8 165	 	 	
480	 584 901	 	 	

(in thousands of dollars)

			CHARGES				
PROGRAMS Elements		AUTHORIZED APPROPRIATIONS	Loans, investments, advances & others	Fixed assets	Expenditure	REMUNERATION	
	ROGRAM 3 Immary: page 1-22		COMPENSATION IN LIEU OF TAXES AND FINANCIAL ASSISTANCE TO MUNICIPALITIES				
1.	Compensation in lieu of Taxes on Government						
	Buildings	24 393	5 633 ²		21 705		
2.	Compensation in lieu of Taxes on Buildings of the Health and Social Services and Education Networks	266 482	91 765 ²		266 482		
3.	Compensation in lieu of Taxes on Buildings of Governments of the Other Provinces, Foreign Governments and International Organizations	2 185	490 ²		1 695		
4.	Municipal Development	3 783			3 783		
5.	Financial Support to Municipalities Permanent ¹	34 972 292			34 972		
6.	Financial Measures of the Fiscal Pact	388 857	46 800 2		388 857		
т	DTAL	720 964	144 688		717 494		
1	Act respecting the town of Schefferville, (S.Q., 19						

2 Amount posted to the net debt as part of the 2006-2007 accouting reform.

PROGRAM 4 Summary: page 1-22	GENERAL ADMINISTRATION					
1. Administration Permanent ¹	5 208 17			5 208 17	3 208	
2. Management Permanent ²	51 993 2	2	3 795	48 195	33 865	
Not requiring appropriations				2 456		
TOTAL	57 220	2	3 795	55 876	37 073	
1 Executive Power Act (R S O c E-18)						

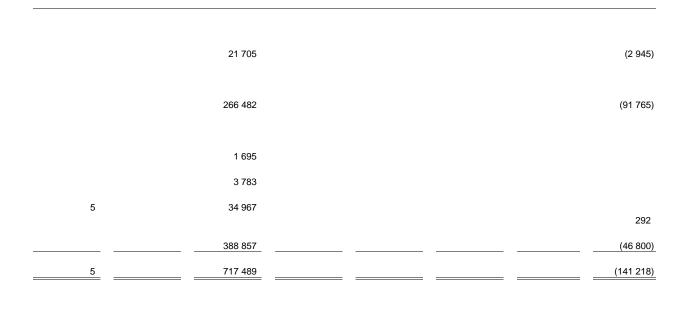
1 Executive Power Act, (R.S.Q., c. E-18).

2 Public Administration Act, (R.S.Q., c. A-6.01).

2-22

	DOUBTFUL				UNEXPE	NDED APPROPRI	ATIONS
	ACCOUNTS		ALLOCATIONS				
	AND OTHER		TO A SPECIAL	DEBT	Suspension of		
OPERATING	PROVISIONS	TRANSFER	FUND	SERVICE	right to commit	Carry-overs	Other

This program is intended to provide municipalities with compensation in lieu of taxes on property belonging to the government, the health and social services and education networks, and foreign governments. It is also designed to support voluntary municipal amalgamation and to grant financial assistance to municipalities. It covers support for regional county municipalities, especially from the standpoint of land use planning. It also includes the measures in the Entente financière et fiscale reached with municipalities.



This program encompasses the Department's management. It also includes units responsible for planning, management and coordination of the resources needed to manage various departmental programs and to formulate policy. In addition, it makes it possible to ensure representation in Québec's regions in the implementation of departmental and governmental guidelines and policies concerning municipalities and development of all the regions of Québec.

626 17	1 374			
17				
13 944	386			1
2 456	 	 	 	2
17 043	 1 760	 	 	3

(in thousands of dollars)

			CHARGES			
PROGRAMS Elements	AUTHORIZED APPROPRIATIONS	Loans, investments, advances & others	Fixed assets	Expenditure	REMUNERATION	
PROGRAM 5 Summary: page 1-22		REGIONAL DEVE	LOPMENT AND RU	RALITY		
 Support for Local and Regional Development 	69 025			69 025		
TOTAL	69 025			69 025		
PROGRAM 6 Summary: page 1-22		COMMISSION MU	INICIPALE DU QUÉ	BEC		
 Commission municipale du Québec Not requiring appropriations 	2 054		3	2 051 7	1 617	
TOTAL	2 054		3	2 058	1 617	
PROGRAM 7 Summary: page 1-14		HOUSING				
 Société d'habitation du Québec Immobilière SHQ 	340 515			340 515		
TOTAL	340 515			340 515		

2-24

	DOUBTFUL				UNEXPE	NDED APPROPRI	ATIONS
	ACCOUNTS		ALLOCATIONS				
	AND OTHER		TO A SPECIAL	DEBT	Suspension of		
OPERATING	PROVISIONS	TRANSFER	FUND	SERVICE	right to commit	Carry-overs	Other

This program offers financial support for local and regional development. It includes budgeted amounts allocated to regional development and rurality.

 33 619	35 406	 	
 33 619	35 406	 	

This program is geared to act with municipalities concerning territorial organization, technical regulation, investigation, trusteeship, contract allocation and recognition of tax-exempt status.

434 7	 	 	 	
441	 	 	 	

The objective of this program is to facilitate Québec citizens' access to adequate housing conditions taking into account their financial capability, the diversity of their needs and the economic and sociodemographic situation, promote the improvement of general housing conditions in Québec, and foster the development and recognition of Québec expertise in housing.

2 697	337 818			
 2 697	337 818	 	 	

(in thousands of dollars)

PROGRAMS Elements PROGRAM 8 Summary: page 1-22	CHARGES Loans, investments, AUTHORIZED advances & APPROPRIATIONS others Fixed assets Expenditure RÉGIE DU LOGEMENT				REMUNERATION
 Régie du logement Not requiring appropriations 	18 987	2 469	249	16 269 223	12 401
TOTAL	18 987	2 469	249	16 492	12 401
TOTAL FOR THE PORTFOLIO	1 870 047	151 656	4 047	1 855 853	51 744
Permanent Not requiring appropriations	1 283			989 2 686	
TOTAL	1 871 330	151 656	4 047	1 859 528	51 744

1 Including 11 638 for 117 executives (deputy ministers, chief executive officers of agencies, managerial staff and personnel of equivalent standing).

2-26

	DOUBTFUL				UNEXPE		TIONS
	ACCOUNTS		ALLOCATIONS				
	AND OTHER		TO A SPECIAL	DEBT	Suspension of		
OPERATING	PROVISIONS	TRANSFER	FUND	SERVICE	right to commit	Carry-overs	Other

Due to this program, the Régie du logement has the necessary resources to decide disputes between parties of residential leases, inform citizens about rights and obligations associated with a lease and to promote reconciliation between tenants and those who rent to them. Moreover, the Régie looks after the preservation of the stock of rental units in certain situations and, in these cases, assures the protection of tenants' rights.

3 868				
223	 	 	 	
4 091	 	 	 	

19 357 17 2 686	2 697 972	1 746 649	35 406		(141 509) 294
22 060	3 669	1 746 649	35 406	 	 (141 215)

TRANSFERS - BY FINANCIAL ASSISTANCE CATEGORY AND CATEGORY OF BENEFICIARY

Fiscal year ended March 31, 2007

(in thousands of dollars)

	Authorized		
	appropriations	Expenditure	
		<u> </u>	
	-	ENTER	HSS
Dragrom 1 Craater Montréal Dramation and Davalanment			
Program 1 - Greater Montréal Promotion and Development Regional Activities of the Island of Montréal and of Laval	14 636		
Scientific Equipment - Société de gestion Marie-Victorin	16 383		
Greater Montréal Development Fund	18 397	582	
Grand Montréal Bleu	315	002	
Support for the Actuarial Deficit of Retirement Plans of the Ville de Montréal	21 331		
Total for Program 1	71 062	582	
Program 2 - Upgrading Infrastructure and Urban Renewal			
Improvement of Northern Municipalities' Infrastructures	8 737		
Québec Sewage Treatment	440 728		
Construction of Water and Sewer Systems	1 431		
Eaux vives du Québec	19 738		
Canada-Québec 2000 Infrastructure Works	20 533		
Canada-Québec Infrastructures 94-97	46 162	2 613	
Northern Municipalities' Infrastructures	4 067		
Québec-Municipalities Infrastructure Works	34 520		
Urban Renewal and Town Improvement	8 165		
Connectivity for Québec's Communities	248		
Other	572		;
Total for Program 2	584 901	2 613	
Program 3 - Compensation in lieu of Taxes and Financial Assistance			
to Municipalities			
Financial Compensation for Antipollution Equipment	5 171		
Compensation in lieu of Taxes on Government Buildings of			
Other Provinces, Foreign Governments and International Organizations	1 695		
Compensation in lieu of Taxes on Buildings of the Health and	1 095		
Social Services and Education Networks	266 482		
Compensation in lieu of Taxes on Government Buildings	21 705		
Financial Measures of the Fiscal Pact	388 857		
Financial Assistance Program for Regional County Municipalities	5 991		
Neutrality Program	14 059		
Municipal Consolidation	3 783		
Other	9 821		
Total for Program 3	717 564		

EDUC	MUNI	NPO	IND	GEA	2007	2006
		14 636			14 636	14 888
16 383		14 000			16 383	19 253
50	4 888	12 877			18 397	18 451
	315				315	205
	21 331				21 331	21 067
			·			
16 433	26 534	27 513			71 062	73 864
	8 737				8 737	9 186
	440 728				440 728	404 926
	1 431 19 738				1 431 19 738	1 517 18 350
330	19738	2 612			20 533	15 560
144	38 672	4 733			46 162	67 019
144	4 067	4755			40 102	3 446
1 392	27 786	5 342			34 520	27 608
1 332	8 165	5 542			8 165	5 056
	248				248	219
	212	360			572	782
1 866	567 375	13 047			584 901	553 669
	5 171				5 171	
	1 695				1 695	2 463
	266 482				266 482	258 062
	21 705				21 705	23 950
	388 857				388 857	358 528
	5 991				5 991	5 990
	13 984				13 984	16 283
	3 783				3 783	1 197
	9 705	116			9 821	8 244
	717 373	116			717 489	674 717

TRANSFERS - BY FINANCIAL ASSISTANCE CATEGORY AND CATEGORY OF BENEFICIARY (cont'd)

Fiscal year ended March 31, 2007

(in thousands of dollars)

	Authorized appropriations	Expenditure	
		ENTER	HSS
Program 4 - General Administration			
Other	1 760	24	
Program 5 - Regional Development and Rurality			
Contingency Development Fund	2 923		
Fonds de diversification économique de la Gaspésie-Îles-de-la-Madeleine	5 755	1 004	
Fonds de soutien aux territoires en difficulté	2 605		
Politique nationale de la ruralité	21 690		
Other	646		
Total for Program 5	33 619	1 004	
Program 7 - Housing			
Home Improvement Assistance	25 308		
Assistance for Social, Community and Affordable Housing	282 940		
Support for Development of the Québec Housing Industry	957	957	
Société d'habitation du Québec - Operations Immobilière SHQ	28 613		
Total for Program 7	337 818	957	
Total Appropriations and Expenditures	1 746 724	5 180	

ENTER - Enterprises

HSS - Health and social services EDUC - School boards and educational institutions

MUNI - Municipalities NPO - Non-profit organizations IND - Individuals

GEA - Government enterprises and agencies

EDUC	MUNI	NPO	IND	GEA	2007	2006
33	157	1 536		10	1 760	1 630
75	500 2 800 2 605	2 348 1 951			2 923 5 755 2 605	2 924 5 500
222	2 005 20 141	1 238 646		89	2 605 21 690 646	20 796 846
297	26 046	6 183		89	33 619	30 066
		1 682 158 151	23 626 124 789	28 613	25 308 282 940 957 28 613	20 692 270 478 551 23 657
18 629	1 337 485	159 833 208 228	148 415 148 415	28 613 28 712	337 818 1 746 649	520 315 898 1 649 844

TRANSFER EXPENDITURE ALLOTMENT BY EXPENDITURE CATEGORY Fiscal year ended March 31, 2007 (in thousands of dollars)

	Authorized appropriations	2007	2006
Remuneration	19 886	19 886	22 392
Operating	5 994	5 993	1 781
Capital	406 432	406 432	345 726
Interest	335 289	335 216	362 487
Support	979 123	979 122	917 458
TOTAL FOR THE PORTFOLIO	1 746 724	1 746 649	1 649 844

ALLOCATIONS TO A SPECIAL FUND ALLOTMENT BY EXPENDITURE CATEGORY Fiscal year ended March 31, 2007 (in thousands of dollars)

	Authorized appropriations	2007	2006
Support	35 406	35 406	27 143
TOTAL FOR THE PORTFOLIO	35 406	35 406	27 143

AGRICULTURE, PÊCHERIES ET ALIMENTATION

BREAKDOWN OF REVENUE BY CATEGORY, SUBCATEGORY AND SUB-SUBCATEGORY

Fiscal year ended March 31, 2007

(in thousands of dolla	ars)
------------------------	------

	2007	2006
Duties and permits		
Motor vehicles		
	52	3
Other		
Case studies	349	39
Vente et mélange d'aliments médicamenteux	119	42
Application for authorization - agricultural zone	588	613
Grain marketing	207	206
Marketing	83	104
Slaughterhouses and plants	275	161
Inseminators	63	57
CPTAQ declaration	98	96
Commercial fishing	91	75
Preparation and canning Restaurant and food retail sector	62 10 921	51 8 060
Miscellaneous	45	22
	12 901	9 526
	12 953	9 529
Miscellaneous revenue		
Sales of goods and services		
Hauling-slip	47	50
Dues - Monitoring of milk use	469	468
Dues - Monitoring of poultry producer quotas	40	54
Technical assistance and support	70	75
Other assistance to farmers	1 015	905
Financing of certain activities in agriculture and fisheries sectors	5 500	5 500
Training, partnership and special events organization	3 563	3 781
Miscellaneous	117	132
	10 821	10 965
Less: Amounts entered in specific purpose accounts Financing account for certain activities in the agriculture and fisheries		
sectors	5 500	5 500
Training, partnership and special events organization account	3 563	3 781
	1 758	1 684
Interest		
Loans to fishermen	51	32
Miscellaneous	24	10
	75	42
Recoveries		
Prior years' expenditures	162	67
Prior years' subsidies	4 789	1 187
Miscellaneous	14	22_
	4 965	1 276
	6 798	3 002
Total own-source revenue	19 751	12 531

BREAKDOWN OF REVENUE BY CATEGORY, SUBCATEGORY AND SUB-SUBCATEGORY (cont'd)

Fiscal year ended March 31, 2007

(in thousands of dollars)

	2007	2006
Government of Canada transfers		
Other programs		
Financing of agricultural risk management programs	208 257	¹ 372 348
· · · · · · · · · · · · · · · · · · ·	208 257	372 348
Less: Amounts entered in specific purpose account Account related to the financing of agricultural risk		
management programs	208 257	¹ 372 348
Total Government of Canada transfers		
Total revenue	19 751	12 531

1 The decrease is due primarily to federal agreements that ended on March 31, 2006 regarding the Federal Farm Income Payment Program, the Farm Income Stabilization Insurance Program and the Grains and Oilseeds Payment Program.

AGRICULTURE, PÊCHERIES ET ALIMENTATION

BREAKDOWN OF AUTHORIZED APPROPRIATIONS, EXPENDITURE AND OTHER COSTS BY PROGRAM, ELEMENT AND SUPERCATEGORY Fiscal year ended March 31, 2007 (in thousands of dollars)

CHARGES Loans, investments. PROGRAMS AUTHORIZED advances & APPROPRIATIONS Expenditure REMUNERATION Elements others Fixed assets **BIO-FOOD COMPANY DEVELOPMENT, TRAINING** PROGRAM 1 AND FOOD QUALITY Summary: page 1-16 1. Development of Agricultural and **Bio-food Companies** 233 495 2 225 233 268 45 133 2. Contribution to Fisheries and Aquaculture Companies 20 107 163 19 943 6 553 1 3. Institut de technologie agroalimentaire 18 679 18 455 15 197 224 4. Centre québécois d'inspection des aliments et de santé animale 49 219 391 48 828 21 899 5. Administration and Management Services 58 176 533 46 429 11 214 24 631 Permanent¹ 40 40 Permanent² 164 164 Permanent ³ 2 Not requiring appropriations 8 642 Negative adjustment of provisions 4 (200) TOTAL 379 882 536 12 217 375 569 113 413

1 Executive Power Act, (R.S.Q., c. E-18).

2 Financial Administration Act, (R.S.Q., c. A-6.001).

3 Public Administration Act, (R.S.Q., c. A-6.01).

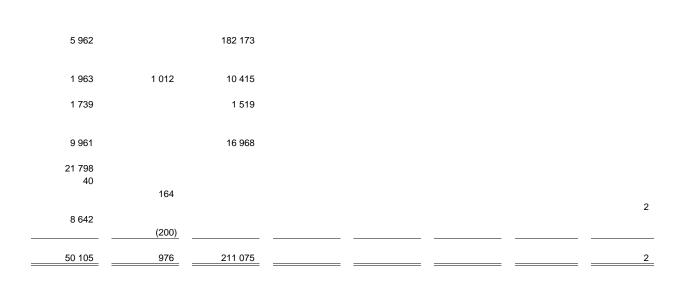
4 Act respecting the Ministère de l'Agriculture, des Pêcheries et de l'Alimentation, (R.S.Q., c. M-14) for (188), Act respecting the financing of commercial fishing, (R.S.Q., c. F-1.3) (12).

PROGRAM 2 Summary: page 1-16	RNMENT AGENCIES			
1. Financière agricole du Québec	305 000		305 000	
 Commission de protection du territoire agricole du Québec Not requiring appropriations 	8 959	350	8 411 373	6 898
 Régie des marchés agricoles et alimentaires du Québec Permanent ¹ Not requiring appropriations 	4 060 7	19	3 829 7 42	2 980
TOTAL 1 Financial Administration Act. (R.S.Q., c. A-6.001).	318 026	369	317 662	9 878


1 Financial Administration Act, (R.S.Q., c. A-6.001).

	DOUBTFUL				UNEXPE		ATIONS
	ACCOUNTS		ALLOCATIONS				
	AND OTHER		TO A SPECIAL	DEBT	Suspension of		
OPERATING	PROVISIONS	TRANSFER	FUND	SERVICE	right to commit	Carry-overs	Other

The objective of this program is to develop the potential and improve technological performance relating to the production, processing and conservation of agri-food products in a way that respects the environment. Its objective is also to train competent people for agriculture.



The objective of this program is to promote the profitability of agricultural operations by providing them with adequate financing to compensate for crop losses and by guaranteeing an annual revenue to agricultural producers according to certain terms and conditions. The program also seeks to promote effective marketing of agricultural and food products and preserve the vocation of arable land.



AGRICULTURE, PÊCHERIES ET ALIMENTATION

(in thousands of dollars)

			CHARGES		
PROGRAMS Elements	AUTHORIZED APPROPRIATIONS	Loans, investments, advances & others	Fixed assets	Expenditure	REMUNERATION
TOTAL FOR THE PORTFOLIO					
Voted Permanent Not requiring appropriations Négative adjustment of provisions	697 695 213	536	12 586	684 163 211 9 057 (200)	123 291
TOTAL	697 908	536	12 586	693 231	123 291 ¹

1 Including 15 138 for 147 executives (deputy ministers, chief executive officers of agencies, managerial staff and personnel of equivalent standing).

OPERATING	DOUBTFUL ACCOUNTS AND OTHER PROVISIONS	TRANSFER	ALLOCATIONS TO A SPECIAL FUND	DEBT SERVICE	UNEXPEI Suspension of right to commit	NDED APPROPRI	ATIONS
43 785 40 9 057	1 012 171	516 075			152	257	1 2
	(200)						
52 882	983	516 075			152	257	3

2-40

AGRICULTURE, PÊCHERIES ET ALIMENTATION

TRANSFERS - BY FINANCIAL ASSISTANCE CATEGORY AND CATEGORY OF BENEFICIARY

Fiscal year ended March 31, 2007

(in thousands of dollars)

	Authorized		
	appropriations	Expenditure	
	-	ENTER	HSS
Program 1 - Bio-Food Company Development, Training and Food Quality			
Assistance for Research and Technology Transfer	14 372	1 380	
Assistance for Oprations Affected by the Golden Nematode	1 210	1 210	
Special Assistance for the Confinement of Hand-reared Birds	966	966	
Special Assistance for Hog Producers	15 000	15 000	
Improvement of Animal Health	13 769	13 769	
Support for Training	1 520	1	
Development Support for Fisheries and Aquaculture Companies	10 415	6 991	
Regional Development Assistance	11 367	10 529	
Support for the Processing Sector	3 364	3 269	
Prime-Vert	33 242	33 033	
Refund of Property Taxes and Compensations to Agricultural			
Operations	101 080	101 080	
Food Tracing	3 009	9	
Other	1 761	525	
Total for Program 1	211 075	187 762	
Program 2 - Government Agencies			
Financière agricole du Québec	305 000	251 500	
Total Appropriations and Expenditures	516 075	439 262	

ENTER - Enterprises

HSS - Health and social services EDUC - School boards and educational institutions

MUNI - Municipalities

NPO - Non-profit organizations

IND - Individuals GEA - Government enterprises and agencies

EDUC	MUNI	NPO	IND	GEA	2007	2006
1 271		11 721			14 372	16 881
					1 210	
					966	
					15 000	
					13 769	14 051
1 153		366			1 520	1 341
655		2 769			10 415	5 399
		838			11 367	12 165
		95			3 364	2 445
		209			33 242	26 713
					101 080	95 590
		3 000			3 009	3 146
18	11	1 207			1 761	1 635
3 097	11	20 205			211 075	179 366
				53 500	305 000	305 000
3 097	11	20 205		53 500	516 075	484 366

AGRICULTURE, PÊCHERIES ET ALIMENTATION

TRANSFER EXPENDITURE ALLOTMENT BY EXPENDITURE CATEGORY Fiscal year ended March 31, 2007 (in thousands of dollars)

	Authorized appropriations	2007	2006
Remuneration	41 035	41 035	40 565
Operating	12 500	12 500	11 138
Capital	27 255	27 255	22 439
Interest	156	156	49
Support	435 129	435 129	410 175
TOTAL FOR THE PORTFOLIO	516 075	516 075	484 366

CONSEIL DU TRÉSOR ET ADMINISTRATION GOUVERNEMENTALE

BREAKDOWN OF REVENUE BY CATEGORY, SUBCATEGORY AND SUB-SUBCATEGORY

Fiscal year ended March 31, 2007

(in thousands of dollars)

	2007	2006
Miscellaneous revenue		
Sales of goods and services Insurance schemes - independent organizations and special funds	3 420	3 907
Recoveries Prior years' expenditures	12 799	
	16 219	9 077
Total own-source revenue	16 219	9 077
Total revenue	16 219	9 077

2-44

CONSEIL DU TRÉSOR ET ADMINISTRATION GOUVERNEMENTALE

BREAKDOWN OF AUTHORIZED APPROPRIATIONS, EXPENDITURE AND OTHER COSTS BY PROGRAM, ELEMENT AND SUPERCATEGORY Fiscal year ended March 31, 2007 (in thousands of dollars)

PF	ROGRAMS	AUTHORIZED	Loans, investments, advances &	CHARGES		
Ele	ements	APPROPRIATIONS	others	Fixed assets	Expenditure	REMUNERATION
	ROGRAM 1 Immary: page 1-24		SECRÉTARIAT DI	J CONSEIL DU TRI	ÉSOR	
1.	Support for the Conseil du trésor Permanent ¹ Permanent ²	49 222 10 2	3		49 219 10 2	27 718
2.	Government Operations	3 287			3 287	2 953
3.	Employer Contributions	90 107	53 503 ³		73 607	73 607
4.	Disaster Funds	15 072			15 072	
5.	Provision to transfer between programs or portfolios, in accordance with management practices approved by the Conseil du trésor, any part of an appropriation corresponding to the exchange value agreed upon at the moment of transfer of an asset between departments and agencies	100				
6.	Pay Equity Provision	333 270	172 269 ⁴		161 000	161 000
7.			468 352 ³			
тс 1	DTAL Executive Power Act, (R.S.Q., c. E-18).	491 070	694 127	=	302 197	265 278

1 Executive Power Act, (R.S.Q., c. E-18).

2 Financial Administration Act, (R.S.Q., c. A-6.001).

3 Amount posted to the net debt as part of the 2006-2007 accouting reform.

4 Amount related to excess expenditure over credits in 2005-2006.

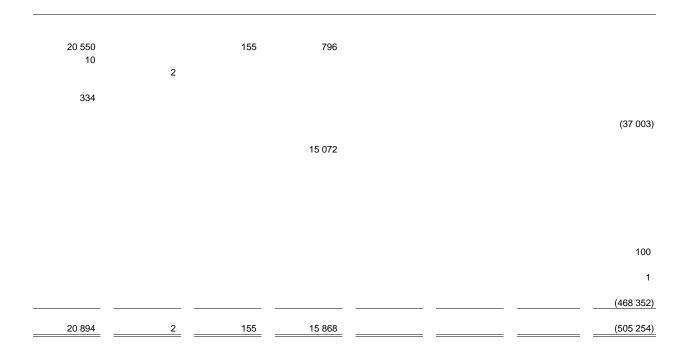
PROGRAM 2 Summary: page 1-24

COMMISSION DE LA FONCTION PUBLIQUE

 Commission de la fonction publique Not requiring appropriations 	3 609	30	2 850 16	2 312
TOTAL	3 609	30	2 866	2 312

	DOUBTFUL				UNEXPE		TIONS
	ACCOUNTS		ALLOCATIONS				
	AND OTHER		TO A SPECIAL	DEBT	Suspension of		
OPERATING	PROVISIONS	TRANSFER	FUND	SERVICE	right to commit	Carry-overs	Other

This program includes expenditures that support the Conseil du trésor in its role of counselor to the government in the management of human, financial and material resources of the Québec public service. Moreover, there are expenditures associated with government functions exercised by the Secrétariat du Conseil du trésor concerning staffing and recruiting. This program provides the financing of reconstruction programs for disaster areas following the ice storm of January 1998 and the flood of July 1996, as well as contributions by the government in its role as employer.



This program combines the expenditures of the Commission whose chief mission is to intervene regarding appeals lodged by public servants, to make sure the decisions affecting them are impartial and equitable, to enforce the laws and regulations related to recruitment and promotion, to rule on applications for certification of assessment methods, to produce studies, to give opinions and submit reports to the authorities and advise the Conseil du trésor when it decides to remove a job or a category of jobs from the provisions of the Public Service Act (R.S.Q., c. F-3.1.1).

538 16	 	 	97	100	532
554	 	 	97	100	532

CONSEIL DU TRÉSOR ET ADMINISTRATION GOUVERNEMENTALE

(in thousands of dollars)

				CHARGES	
PROGI Elemer		AUTHORIZED APPROPRIATIONS	Loans, investments, advances & others	Fixed assets Expenditure	REMUNERATION
PROGI Summa	RAM 3 ary: page 1-24		RETIREMENT AND	D INSURANCE PLANS	
1 ()	uil Comine Curerennuction Disp				
	/il Service Superannuation Plan rmanent ¹	27 733		25 477	25 477
	nsion Plan of Certain Teachers rmanent ²	19 879		19 879	
	vernment and Public Employees				
	rmanent ³	193 304	31 450 ⁹	161 854	161 854
4. Gro Pe	oup Life Insurance for Public Employees rmanent ⁴	2 831 12		2 831 12	828 12
Se	nsion Plan of Peace Officers in Correctional rvices				
Pe	rmanent ⁵	9 670		9 585	9 585
	nsion Plan of the Judges rmanent ⁶	83 818		83 818	83 818
Sû	perannuation Plan of the Members of the reté du Québec rmanent ⁷	20 321		15 897	15 897
	nsion Plan of Management Personnel rmanent ⁸	82 008		72 768	72 768
TOTAL		439 576	31 450	392 121	370 239

1 Act respecting the Civil Service Superannuation Plan, (R.S.Q., c. R-12).

2 Act respecting the Pension Plan of Certain Teachers, (R.S.Q., c. R-9.1).

3 Act respecting the Government and Public Employees Retirement Plan, (R.S.Q., c. R-10).

4 Act granting a pension to the widow of Mr. Pierre Laporte, (S.Q., 1970, c. 6).

5 Act respecting the Pension Plan of Peace Officers in Correctional Services, (R.S.Q., c. R-9.2).

6 Courts of Justice Act, (R.S.Q., c. T-16).

7 Police Act, (R.S.Q., c. P-13.1).

8 Act respecting the Pension Plan of Management Personnel, (R.S.Q., c. R-12.1).

9 Amount posted to the net debt as part of the 2006-2007 accouting reform.

	DOUBTFUL				UNEXPE		TIONS
	ACCOUNTS		ALLOCATIONS				
	AND OTHER		TO A SPECIAL	DEBT	Suspension of		
OPERATING	PROVISIONS	TRANSFER	FUND	SERVICE	right to commit	Carry-overs	Other

This program provides government contributions to certain pension and insurance plans.

2 256

19 879

2 003

_

85

4 424

 	 	 	9 240
 21 882	 	 	16 005

CONSEIL DU TRÉSOR ET ADMINISTRATION GOUVERNEMENTALE

(in thousands of dollars)

			CHARGES		
PROGRAMS Elements	AUTHORIZED APPROPRIATIONS		Fixed assets	Expenditure	REMUNERATION
PROGRAM 4 Summary: page 1-24		CONTINGENCY F	FUND		
 Provision to increase, with the approval of the Conseil du trésor, any appropriation for programs of departments and agencies on condition that the amount added does not exceed 25% of the increased appropriation 					
 Provision to increase, with the approval of the Conseil du trésor, any appropriation associated with remuneration 					
 Provision to provide, with the approval of the Conseil du trésor, for the temporary liquidity needs of departments and agencies on condition that the amount thus added be reimbursed from their envelope of appropriations before the end of the 2006-2007 fiscal year 					
 Provision to increase, with the approval of the Conseil du trésor, any appropriation associated with activities that improve the delivery of public services 					
TOTAL					
TOTAL FOR THE PORTFOLIO					
Voted Permanent Not requiring appropriations	497 498 436 757	694 127 31 450	30	307 866 389 302 16	268 418 369 411
TOTAL	934 255	725 577	30	697 184	637 829 ¹

1 Including 6 585 for 62 executives (deputy ministers, chief executive officers of agencies, managerial staff and personnel of equivalent standing).

2-48

	DOUBTFUL				UNEXPE	NDED APPROPRI	ATIONS
	ACCOUNTS		ALLOCATIONS				
	AND OTHER		TO A SPECIAL	DEBT	Suspension of		
OPERATING	PROVISIONS	TRANSFER	FUND	SERVICE	right to commit	Carry-overs	Other

This program provides for unplanned expenditures that may arise during administration of government programs. It also provides for any temporary lack of liquidity of departments and agencies.

21 422		2 158	15 868	97	100	(504 722)
10	2	19 879				16 005
16				 		
21 448	2	22 037	15 868	 97	100	(488 717)

-

2-50

CONSEIL DU TRÉSOR ET ADMINISTRATION GOUVERNEMENTALE

TRANSFERS - BY FINANCIAL ASSISTANCE CATEGORY AND CATEGORY OF BENEFICIARY

Fiscal year ended March 31, 2007 (in thousands of dollars)

	Authorized appropriations	Expenditure	
		ENTER	HSS
Program 1 - Secrétariat du Conseil du trésor Agence des partenariats public-privé du Québec			
Other	155		
Total for Program 1	155		
Program 3 - Retirement and Insurance Plans			
Public Employees Group Life Insurance Plan	2 003		1 488
Pension Plan of Certain Teachers	19 879		
Total for Program 3	21 882		1 488
Total Appropriations and Expenditures	22 037		1 488

ENTER - Enterprises

HSS - Health and social services

EDUC - School boards and educational institutions

MUNI - Municipalities

NPO - Non-profit organizations

IND - Individuals GEA - Government enterprises and agencies

EDUC	MUNI	NPO	IND	GEA	2007	2006
						2 340
		155			155	155
		155			155	2 495
515					2 003	2 122
19 879					19 879	19 584
20 394					21 882	21 706
20 394		155			22 037	24 201

2-52

CONSEIL DU TRÉSOR ET ADMINISTRATION GOUVERNEMENTALE

TRANSFER EXPENDITURE ALLOTMENT BY EXPENDITURE CATEGORY Fiscal year ended March 31, 2007 (in thousands of dollars)

	Authorized appropriations	2007_	2006
Remuneration	21 882	21 882	22 870
Operating			1 331
Support	155	155	
TOTAL FOR THE PORTFOLIO	22 037	22 037	24 201

ALLOCATIONS TO A SPECIAL FUND ALLOTMENT BY EXPENDITURE CATEGORY Fiscal year ended March 31, 2007 (in thousands of dollars)

	Authorized appropriations	2007	2006
Operating	220	220	67
Capital	5 672	5 672	800
Interest	9 976	9 976	3 570
TOTAL FOR THE PORTFOLIO	15 868	15 868	4 437

BREAKDOWN OF REVENUE BY CATEGORY, SUBCATEGORY AND SUB-SUBCATEGORY

Fiscal year ended March 31, 2007

(in thousands of dollars)

	2007	2006
Miscellaneous revenue		
Sales of goods and services Training, partnership and special events organization Stratégie d'action jeunesse financing	41	21 7 441
Miscellaneous	4	
	45	7 474
Less: Amounts entered in specific purpose accounts Training, partnership and special events organization account Account for Stratégie d'action jeunesse financing		21 7 441
	4	12
Recoveries Prior years' expenditures Prior years' subsidies	71 <u>62</u>	52 302
	133	354
	137	366
Total own-source revenue	137	366
Total revenue	137	366

CONSEIL EXÉCUTIF

BREAKDOWN OF AUTHORIZED APPROPRIATIONS, EXPENDITURE AND OTHER COSTS BY PROGRAM, ELEMENT AND SUPERCATEGORY Fiscal year ended March 31, 2007

(in thousands of dollars)

PROGRAMS Elements PROGRAM 1 Summary: page 1-24	APPROPRIATIONS		APPROPRIATIONS others Fixed asset		Fixed assets	Expenditure	REMUNERATION
1. Lieutenant-Governor's Office	1 074			1 074	573		
TOTAL	1 074			1 074	573		
PROGRAM 2 Summary: page 1-24		SUPPORT SERVIC	CES FOR THE PRE IL EXÉCUTIF	MIER			
 Office of the Prime Minister Permanent¹ 	4 930 529			4 807 529	3 568		
 Secrétariat général and Greffe o Conseil exécutif Permanent² 	f the 12 235 1 936			11 192 1 936	9 397 162		
 Direction générale de l'administra Permanent² Not requiring appropriations 	ation 17 829 16	1	380	14 868 16 334	8 365 16		
 Indemnities for the Executive Permanent ¹ 	1 588			1 588	1 588		
 Secrétariat à la communication gouvernementale 	17 019			16 062	15 292		
 Provision to increase, with the ap Conseil du trésor, any appropriat realization of government commo projects 	tion for the						

CHARGES

2 Act respecting public inquiry commission, (R.S.Q., c. C-37).

	DOUBTFUL				UNEXPEN	IDED APPROPRIA	TIONS
OPERATING	ACCOUNTS AND OTHER PROVISIONS	TRANSFER	ALLOCATIONS TO A SPECIAL FUND	DEBT SERVICE	Suspension of right to commit	Carry-overs	Othe
he objective of	this program is to e	enable the Lieuter	nant-Governor to ass	sume the response	sibilities vested in h	er by law.	
he objective of	this program is to e	enable the Lieuter	nant-Governor to ass	sume the respons	sibilities vested in h	er by law.	
he objective of	this program is to e	nable the Lieuter	nant-Governor to ass	ume the respons	sibilities vested in h	er by law.	
he objective of	this program is to e	enable the Lieuter	nant-Governor to ass	ume the respons	sibilities vested in h	er by law.	

The objective of this program is to provide the Premier, the Conseil exécutif and its committees with the human and technical resources needed to perform their duties.

806 529	433		91	32
1 572 1 774	223	139	637	267
6 503		842	697	1 041
334				
770		400		557
				8 553
12 288	656	1 381	1 425	10 450

CONSEIL EXÉCUTIF

(in thousands of dollars)

			CHARGES			
PROGRAMS Elements	AUTHORIZED APPROPRIATIONS	Loans, investments, advances & others	Fixed assets	Expenditure	REMUNERATION	
PROGRAM 3 Summary: page 1-24		CANADIAN INTER	RGOVERNMENTAL	AFFAIRS		
 Office of the Minister for Canadian Intergovernmental Affairs, Francophones within Canada, the Agreement on Internal Trade, the Reform of Democratic 						
Institutions and Acces to Information Permanent ¹ Not requiring appropriations	994 54		23	921 54 9	629	
 Secrétariat aux affaires intergouvernementales canadiennes Not requiring appropriations 	7 483	5	44	6 398 44	4 321	
3. Representation of Québec in Canada	1 605			1 467	766	
 Intergovernmental and Francophone Co-operation 	2 535			2 470		
TOTAL	12 671	5	67	11 363	5 716	

PROGRAM 4

Summary: page 1-24

NATIVE AFFAIRS

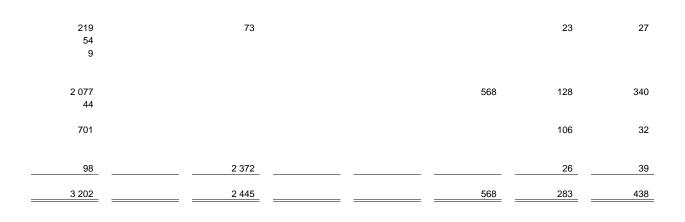
 Secrétariat aux affaires autochtones Permanent ¹ Not requiring appropriations 	161 023 70	39	155 520 70 29	3 539
	161 093	39	155 619	3 539

1 Executive Power Act, (R.S.Q., c. E-18).

2-56

	DOUBTFUL				UNEXPENDED APPROPRIATIONS		
	ACCOUNTS		ALLOCATIONS				
	AND OTHER		TO A SPECIAL	DEBT	Suspension of		
OPERATING	PROVISIONS	TRANSFER	FUND	SERVICE	right to commit	Carry-overs	Other

The objective of this program is to ensure coordination of the relations of the government of Québec with the federal government and with the governments of the other provinces of Canada.



The objective of this program is to ensure the coordination and development of government policies and activities regarding native affairs.

2 618 70	149 363		374	130	4 960
29		;			
2 717	149 363		374	130	4 960

CONSEIL EXÉCUTIF

(in thousands of dollars)

			CHARGES		
PROGRAMS Elements	AUTHORIZED APPROPRIATIONS	Loans, investments, advances & others	Fixed assets	Expenditure	REMUNERATION
PROGRAM 5 Summary: page 1-24		YOUTH			
 Secrétariat à la jeunesse Not requiring appropriations 	8 626		4	7 755 5	1 246
 Conseil permanent de la jeunesse Not requiring appropriations 	767			733 4	554
TOTAL	9 393		4	8 497	1 800
PROGRAM 6 Summary: page 1-24		REFORM OF DEN ACCESS TO INFO	IOCRATIC INSTITU ORMATION	TIONS AND	
1. Reform of Democratic Institutions	1 219			1 030	917
 Commission d'accès à l'information Not requiring appropriations 	4 114		65	3 881 18	3 122
 Support for Acces to Information and Protection of Personal Information 	475			453	359
TOTAL	5 808		65	5 382	4 398
TOTAL FOR THE PORTFOLIO					
Voted Permanent Not requiring appropriations	250 481 4 193	6	555	228 631 4 193 443	52 648 1 766
TOTAL	254 674	6	555	233 267	54 414

1 Including 13 141 for 118 executives (deputy ministers, chief executive officers of agencies, managerial staff and personnel of equivalent standing).

2-58

	DOUBTFUL				UNEXPENDED APPROPRIATIONS		
	ACCOUNTS		ALLOCATIONS				
	AND OTHER		TO A SPECIAL	DEBT	Suspension of		
OPERATING	PROVISIONS	TRANSFER	FUND	SERVICE	right to commit	Carry-overs	Other

The objective of this program is to assure the coherence of policies and initiatives concerning youth and to coordinate interdepartmental dossiers, notably the implementation of the Québec youth policy. A defined-purpose account of \$42.0 million will be used in particular to finance the new Youth Action Strategy of the Gouvernement du Québec.

597 5	5 912		376	108	383
179 4	 	 			34
785	 5 912	 	376	108	417

The objective of this program is to improve the representativeness of Parliament and democratic life in Québec, to promote access to information, and to allow appeals by citizens to the agency mandated to protect their rights concerning protection of personal information.

113			167	22 123	45
759 18				123	45
34	60	 		22	
924	60	 	167	167	45

17 537 2 427	158 446		2 866	2 113	16 310
443		 			
20 407	158 446	 	2 866	2 113	16 310

CONSEIL EXÉCUTIF

TRANSFERS - BY FINANCIAL ASSISTANCE CATEGORY AND CATEGORY OF BENEFICIARY

Fiscal year ended March 31, 2007

	Authorized appropriations	Expenditure	
		<u> </u>	
		ENTER	HSS
Program 1 - Lieutenant-Governor's Office			
Other	10		
Program 2 - Support Services for the Premier and the			
Conseil exécutif			
Governmental Mission at the ENAP	566		
Other	492		
Total for Program 2	1 058		
Program 3 - Canadian Intergovernmental Affairs			
Intergovernmental Co-operation Activities	502		
Francophone Organizations Outside Québec	1 890		
Other	73		
Total for Program 3	2 465		
Program 4 - Native Affairs			
Agreement with the Cree Nation	80 092		
Agreement with the Inuit	16 144		
Overall Financing of the Kativik Regional Administration	32 694		
Overall Funding for Northern Villages	9 964		
Native Development Fund	7 922	158	
Native Organizations	2 037		
Transfer of Oujé-Bougoumou Territories	5 000		
Other	799		
Total for Program 4	154 652	158	
Program 5 - Youth			
Youth Action Plan	5 283	15	
Other	656	10	
Total for Program 5	5 939	15	
Program 6 - Reform of Democratic Institutions and Access to Information			
Support for Access to Information and Protection of Personal Information			
Other	60		
Total Appropriations and Expenditures	164 184	173	

ENTER - Enterprises

HSS - Health and social services EDUC - School boards and educational institutions

MUNI - Municipalities

NPO - Non-profit organizations IND - Individuals

GEA - Government enterprises and agencies

2006	2007	GEA	IND	NPO	MUNI	EDUC
9	10			10		
275	175					175
806	481			451	8	22
1 081	656			451	8	197
261	502		8	483		11
1 993 72	1 870 73			1 870 67		6
2 326	2 445		8	2 420		17
82 037	80 091			80 091		
15 822	16 144			10 883	5 261	
30 175 10 419	32 694 9 963				32 694 9 963	
8 104	7 650		121	7 132	239	
1 571	2 037			2 037		
698	784			739	19	26
148 826	149 363		121	100 882	48 176	26
5 147	5 278			5 263		
413	634			558		76
5 560	5 912			5 821		76
64	60			60		
157 866	158 446		129	109 644	48 184	316

CONSEIL EXÉCUTIF

TRANSFER EXPENDITURE ALLOTMENT BY EXPENDITURE CATEGORY Fiscal year ended March 31, 2007 (in thousands of dollars)

	Authorized appropriations	2007	2006
Capital	10 539	10 469	10 001
Interest	6 620	6 619	7 618
Support	147 025	141 358	140 247
TOTAL FOR THE PORTFOLIO	164 184	158 446	157 866

BREAKDOWN OF REVENUE BY CATEGORY, SUBCATEGORY AND SUB-SUBCATEGORY

Fiscal year ended March 31, 2007

(in thousands of dollars)

	2007	2006
Miscellaneous revenue		
Sales of goods and services		
Photocopies of documents	2	82
Courses	501	391
Technical assistance and support	193	151
Training, partnership and special events organization	1 103	1 408
Application of the policy to integrate arts into the architecture		
and environment of government buildings and sites		
and public buildings and sites	470	447
Financing of independent service units	485	482
Miscellaneous	64	60
	2 818	3 021
Less: Amounts entered in specific purpose accounts		
Training, partnership and special events organization account Account for the application of the policy to integrate arts into the architecture and environment of government buildings and	1 103	1 408
sites and public buildings and sites	470	447
Financing account for independent service units	485	482
	760	
Fines and forfeitures		
Miscellaneous	1	1
Recoveries		
Prior years' expenditures	80	398
Prior years' subsidies	158	165
	238	
	999	1 248
Total own-source revenue	999	1 248
Total revenue	999	1 248

CULTURE ET COMMUNICATIONS

BREAKDOWN OF AUTHORIZED APPROPRIATIONS, EXPENDITURE AND OTHER COSTS BY PROGRAM, ELEMENT AND SUPERCATEGORY Fiscal year ended March 31, 2007

(in thousands of dollars)

			CHARGES			
PROGRAMS Elements	AUTHORIZED APPROPRIATIONS	Loans, investments, advances & others	Fixed assets Expenditure		REMUNERATION	
PROGRAM 1 Summary: page 1-12	INTERNAL MANAGEMENT, NATIONAL INSTITUTIONS AND COMMISSION DES BIENS CULTURELS					
 Internal Management and Support Permanent ¹ Not requiring appropriations 	41 974 10		1 698	40 276 10 1 646	26 606	
Permanent ¹			1 698 54	10	26 606 1 315	

444

63 351

_ _

1 900

_

444

63 132

286

39 814

1 Executive Power Act, (R.S.Q., c. E-18).

TOTAL

4. Commission des biens culturels du Québec

	DOUBTFUL				UNEXPE	NDED APPROPRIA	ATIONS
	ACCOUNTS		ALLOCATIONS				
	AND OTHER		TO A SPECIAL	DEBT	Suspension of		
OPERATING	PROVISIONS	TRANSFER	FUND	SERVICE	right to commit	Carry-overs	Other

The objective of this program is to develop a comprehensive view of the cultural and communications activities in Québec and to formulate and manage policies, orientations and programs in matters of culture and communications. It also seeks to ensure management support services. This program also aims ensure the restoration of cultural property, and provide expertise and promote awareness in this regard. The objective is also to promote the teaching of performing arts through a network of conservatories. Lastly, through the action of the Commission des biens culturels du Québec, this program provides expertise that fosters the protection and enhancement of Québec's heritage.

13 670				
10				
1 646				
802				
35				
0.007				
6 997				
158				
100	 	 ·	 	
23 318				

(in thousands of dollars)

2-66

	-		CHARGES		
PROGRAMS	AUTHORIZED	Loans, investments, advances &			
Elements	APPROPRIATIONS	others	Fixed assets	Expenditure	REMUNERATION

PROGRAM 2 Summary: page 1-12

SUPPORT FOR CULTURE, COMMUNICATIONS AND GOVERNMENT CORPORATIONS

1.	Cultural Action and Communications	149 108	149 108	
2.	National Museums	64 749	64 749	
3.	Société de la Place des Arts de Montréal and Société du Grand Théâtre de Québec Permanent ¹	17 546 840	17 546 840	
4.	Société de développement des entreprises culturelles	60 994	60 994	
5.	Commission de reconnaissance des associations d'artistes et des associations de producteurs	688	688	
6.	Société de télédiffusion du Québec	60 584	60 584	
7.	Conseil des arts et des lettres du Québec	83 710	83 710	
8.	Bibliothèque et Archives nationales du Québec	67 841	67 841	
	TAL	506 060	506 060	
	A standard still a the Ossift for the Disease days Autor de M			

1 Act respecting the Société de la Place des Arts de Montréal, (R.S.Q., c. S-11.03).

	DOUBTFUL				UNEXPE	NDED APPROPRIA	ATIONS
	ACCOUNTS		ALLOCATIONS				
	AND OTHER		TO A SPECIAL	DEBT	Suspension of		
OPERATING	PROVISIONS	TRANSFER	FUND	SERVICE	right to commit	Carry-overs	Other

The objective of this program is to support following activities: ensure support for culture and communications by offering financial assistance to various stakeholders and partners, agencies, institutions, municipalities and enterprises; promote and preserve Québec and international art, history and various components of society and ensure Québec's presence in international museum networks; make available to artists and promoters major performance facilities; foster the development of cultural and communications enterprises; ensure recognition of artists' and producers' associations and oversee labour relations in the sectors concerned; offer educational and cultural television programming; support creativity, skills upgrading and experimentation and artistic production throughout Québec and foster its extension; offer democratic access to culture and knowledge by working with libraries and Québec documentary institutions and also to promote the protection and enhancement of archival heritage.

	149 108			
	64 749			
	17 546 840			
397	60 597			
	688			
	60 584			
	83 710			
 	67 841	 	 	
 397	505 663	 	 	

CULTURE ET COMMUNICATIONS

(in thousands of dollars)

		CHARGES				
PROGRAMS Elements	AUTHORIZED APPROPRIATIONS	Loans, investments, advances & others	Fixed assets	Expenditure	REMUNERATION	
PROGRAM 3 Summary: page 1-12		CHARTER OF TH	E FRENCH LANGU	AGE		
 Language Policy Coordination Not requiring appropriations 	2 144		2	1 814 4	704	
 Office québécois de la langue française Not requiring appropriations 	19 019		190	18 602 230	14 366	
 Conseil supérieur de la langue française Not requiring appropriations 	1 510		9	1 327 9	732	
 Provision to increase, with the approval of the Conseil du trésor, any appropriation to undertake activities to promote the French language 						
TOTAL	22 673		201	21 986	15 802	
TOTAL FOR THE PORTFOLIO						
Voted Permanent Not requiring appropriations	591 234 850		2 101	588 404 850 1 924	55 616	
TOTAL	592 084		2 101	591 178	55 616 ¹	

1 Including 7 363 for 76 executives (deputy ministers, chief executive officers of agencies, managerial staff and personnel of equivalent standing).

	DOUBTFUL				UNEXPENDED APPROPRIATIONS		
	ACCOUNTS		ALLOCATIONS				
	AND OTHER		TO A SPECIAL	DEBT	Suspension of		
OPERATING	PROVISIONS	TRANSFER	FUND	SERVICE	right to commit	Carry-overs	Other

This program ensures the dissemination, development, quality, respect and promotion of French in all sectors of activity and the coordination and development of policies and government activities related to language issues.

161	949		87	150	91
4					
4 007	229			226	1
230					
580	15			173	1
9					
4.004	 4 400	 	07		
4 991	 1 193	 	87	549	93

28 309	397	506 856	 	87	549	93
10 1 924		840	 			
26 375	397	506 016		87	549	93

CULTURE ET COMMUNICATIONS

TRANSFERS - BY FINANCIAL ASSISTANCE CATEGORY AND CATEGORY OF BENEFICIARY

Fiscal year ended March 31, 2007

(in thousands of dollars)

	Authorized appropriations	Expenditure	
		ENTER	HSS
Program 2 - Support for Culture, Communications and Government Corporations			
Operations Assistance	46 682		
Fixes Asset Assistance	70 964	325	93
Assistance for Partnership Initiatives	15 098	75	
Project Assistance	11 006	52	
Other Particular Interventions in Culture and Communications	5 358	13	
Bibliothèque et Archives nationale du Québec - Operations	66 837		
Bibliothèque et Archives nationale du Québec - Assistance Programs	1 004		
Commission de reconnaissance des associations d'artistes			
et des associations de producteurs	688		
Conseil des arts et des lettres du Québec - Operations	6 557		
Conseil des arts et des lettres du Québec - Assistance Programs	77 153		
Musée d'Art contemporain de Montréal	8 850		
Musée de la Civilisation	22 453		
Montréal Museum of Fine Arts	19 088		
Musée national des beaux-arts du Québec	14 358		
Société de développement des entreprises culturelles - Operations	6 780		
Société de développement des entreprises culturelles - Assistance Programs	53 817	42 288	
Société de la Place des Arts de Montréal	13 756		
Société de télédiffusion du Québec	60 584		
Société du Grand Théâtre de Québec	4 630		
Total for Program 2	505 663	42 753	93
Program 3 - Charter of the French Language			
Spread and Promotion of the French Language	1 268		
Other	15		
Total for Program 3	1 283		
Total Appropriations and Expenditures	506 946	42 753	93
	000 040		

ENTER - Enterprises

HSS - Health and social services EDUC - School boards and educational institutions

MUNI - Municipalities

NPO - Non-profit organizations IND - Individuals

GEA - Government enterprises and agencies

EDUC	MUNI	NPO	IND	GEA	2007	2006
973	1 404	44 305			46 682	46 884
873	32 423	34 153	96	3 001	70 964	64 788
1 490	7 756	5 715		62	15 098	12 727
203	4 132	6 596	18	5	11 006	6 233
46	420	4 707	170	2	5 358	5 359
				66 837	66 837	55 972
		1 004			1 004	771
				688	688	679
				6 557	6 557	6 107
		67 911	9 142	100	77 153	67 766
				8 850	8 850	8 592
				22 453	22 453	21 921
		19 088			19 088	18 364
				14 358	14 358	13 415
				6 780	6 780	6 587
		10 095	602	832	53 817	43 894
				13 756	13 756	13 988
				60 584	60 584	56 881
				4 630	4 630	3 739
3 585	46 135	193 574	10 028	209 495	505 663	454 667
704		000	00		4.470	1 000
761		386	30	1	1 178 15	1 203
			15		15	20
761		386	45	1	1 193	1 223
4 346	46 135	193 960	10 073	209 496	506 856	455 890
				·		

CULTURE ET COMMUNICATIONS

TRANSFER EXPENDITURE ALLOTMENT BY EXPENDITURE CATEGORY Fiscal year ended March 31, 2007 (in thousands of dollars)

	Authorized appropriations	2007	2006
Remuneration	101 651	101 650	99 675
Operating	73 197	73 197	67 126
Capital	75 828	75 828	62 605
Interest	46 197	46 114	44 095
Support	210 073	210 067	182 389
TOTAL FOR THE PORTFOLIO	506 946	506 856	455 890

DÉVELOPPEMENT DURABLE, ENVIRONNEMENT ET PARCS

BREAKDOWN OF REVENUE BY CATEGORY, SUBCATEGORY AND SUB-SUBCATEGORY

Fiscal year ended March 31, 2007 (in thousands of dollars)

	2007	2006
Duties and permits		
Water resources		
Certification of private and municipal laboratories	527	441
Water supply	1 405	381
Dam Safety	1 126	848
	3 058	1 670
Other		
Depollution attestations	575	744
Environmental protection fees	1 062	1 049
Miscellaneous	1	2
	1 638	1 795
	1 030	1795
	4 696	3 465
Miscellaneous revenue		
Sales of goods and services		
Form, documentation and information	60	56
Land and buildings	295	157
Rental and concessions	1 101	839
Management of public dams	661	1 474
Training partnership and special events organization	1 986	1 352
Gains on sale immoveables	108	265
Canada Investment Fund for the renewal of legal	100	200
aid	86	78
Financing of independent service units	1 883	2 519
Miscellaneous	30	35
	6 210	6 775
Less: Amounts entered in specific purpose accounts		
Training, partnership and special events organization account	1 986	1 352
Financing account for independent service units	1 883	2 519
	0.044	0.004
	2 341	2 904
Interest Miscellaneous		40
		10
Fines and forfeitures		
Offences under miscellaneous legislation	11	153
Miscellaneous	1	1_
		154
Recoveries		
Prior years' expenditures	654	282
Prior years' subsidies	139	106
	793	388
	3 159	3 486
Total own-source revenue	7 855	6 951

DÉVELOPPEMENT DURABLE, ENVIRONNEMENT ET PARCS

BREAKDOWN OF REVENUE BY CATEGORY, SUBCATEGORY AND SUB-SUBCATEGORY (cont'd)

Fiscal year ended March 31, 2007

(in thousands of dollars)

	2007	2006
Government of Canada transfers		
Other programs		
Surface water surveys		200
Climate networks in Québec		210
James Bay environment and regional water treatment plan		126
Training, partnership and special events organization	694	476
Miscellaneous		4
	694	1 016
Less: Amount entered in specific purpose account		
Training, partnership and special events organization account	694	476
Total Government of Canada transfers		540
Total revenue	7 855	7 491

2-76

DÉVELOPPEMENT DURABLE, ENVIRONNEMENT ET PARCS

BREAKDOWN OF AUTHORIZED APPROPRIATIONS, EXPENDITURE AND OTHER COSTS BY PROGRAM, ELEMENT AND SUPERCATEGORY Fiscal year ended March 31, 2007 (in thousands of dollars)

			CHARGES			REMUNERATION
PROGRAMS Elements		AUTHORIZED APPROPRIATIONS	Loans, investments, advances & others	vestments, advances &		
	ROGRAM 1 Immary: page 1-16		ENVIRONMENTAL PARKS MANAGEI		ID	
1.	Environmental Policies	16 345		330	14 480	11 141
2.	Sustainable Development, Parks Management, Environmental Evaluations and Monitoring	60 872		3 338	56 192	12 291
3.	Regional Analysis and Expertise	30 535		295	29 553	17 437
4.	Centre de contrôle environnemental du Québec	18 374		311	17 922	15 811
5.	Centre d'expertise en analyse environnementale du Québec	5 774		1 074	4 693	4 655
6.	Centre d'expertise hydrique du Québec Permanent ¹	25 474 92	2	8 029	11 994 92	9 166 66
7.	Administration Permanent ²	6 314 9		127	6 105 9	4 495
3.	Management Services Permanent ³ Permanent ⁴ Not requiring appropriations	39 848 107 112	19	3 486	34 907 107 9 378	21 919
тс	DTAL	203 856	21	16 990	185 432	96 981

1 Public Curator Act, (R.S.Q., c. C-81).

2 Executive Power Act, (R.S.Q., c. E-18).

3 Financial Administration Act, (R.S.Q., c. A-6.001).

4 Public Administration Act, (R.S.Q., c. A-6.01).

PROGRAM 2 Summary: page 1-16		BUREAU D'AUDIENCES PUBLIQUES SUR L'ENVIRONNEMENT				
 Bureau d'audiences publiques sur l'environnement Not requiring appropriations 	5 689	61	5 425 51	3 685		
TOTAL	5 689	61	5 476	3 685		

	DOUBTFUL				UNEXPENDED APPROPRIATIONS		
	ACCOUNTS		ALLOCATIONS				
	AND OTHER		TO A SPECIAL	DEBT	Suspension of		
OPERATING	PROVISIONS	TRANSFER	FUND	SERVICE	right to commit	Carry-overs	Other

The objective of this program is to ensure, within a framework of sustainable development, the protection of the environment by formulating and implementing policies and programs aimed at preventing, reducing or eliminating water, soil and air pollution, restoring contaminated sites, and protection of areas and resources. It also ensures the management of parks under the objectives of conservation, education or recreation within a framework of sustainable development.

645		2 418	921
132	115	23.663	20 238
152	115	23 003	20 230
49	510	9 722	2 394
101			2 111
2	2		38
600	890	27	2 801
			26
70	2	264	1 346
			9
346	45		12 988
		107	
			9 378
1 945	1 564	107 36.094	52 250
	132 49 101 2 600 70	115 132 510 49 101 101 2 2 890 600 2 70 45 346	23 663 115 132 9 722 510 49 01 101 101 2 2 2 27 890 600 264 2 70 107 45 346

The Bureau d'audiences publiques sur l'environnement is responsible for the dissemination of information and holding public meetings with regard to the examination process and environmental impact of development projects.

1 740 51	 	 	38	164	1
1 791	 	 	38	164	1

DÉVELOPPEMENT DURABLE, ENVIRONNEMENT ET PARCS

(in thousands of dollars)

			CHARGES		
PROGRAMS	AUTHORIZED	Loans, investments, advances &			
Elements	APPROPRIATIONS	others	Fixed assets	Expenditure	REMUNERATION
TOTAL FOR THE PORTFOLIO					
Voted	209 225	21	17 051	181 271	100 600
Permanent	320			208	66
Not requiring appropriations				9 429	
TOTAL	209 545	21	17 051	190 908	100 666 ¹

1 Including 9 658 for 104 executives (deputy ministers, chief executive officers of agencies, managerial staff and personnel of equivalent standing).

	DOUBTFUL				UNEXPEN		TIONS
OPERATING	ACCOUNTS AND OTHER PROVISIONS	TRANSFER	ALLOCATIONS TO A SPECIAL FUND	DEBT SERVICE	Suspension of right to commit	Carry-overs	Other
44 577 35 9 429	107	36 094			1 602	2 109	7 171 112
54 041	107	36 094			1 602	2 109	7 283

2-80

DÉVELOPPEMENT DURABLE, ENVIRONNEMENT ET PARCS

TRANSFERS - BY FINANCIAL ASSISTANCE CATEGORY AND CATEGORY OF BENEFICIARY

Fiscal year ended March 31, 2007

(in thousands of dollars)

	Authorized appropriations	Expenditure	
		ENTER	HSS
Program 1 - Environmental Protection and Parks Management			
Air Purification	1 200		
Natural Heritage Conservation Program - Private Lands	1 171		
Contaminated Land Rehabilitation Program	8 122		
Province-wide Program for the Development of a private Network of Protected Areas	2 092		
St. Lawrence Community Interaction Programs	213		
Société des établissements de plein air du Québec	9 362		
Société des parcs de sciences naturelles du Québec	10 751		
Support for Environmental Management in Agricultural Areas	98		
Support Watershed Agencies	545		
Support for Environnemental Agencies	1 525		
Subsidies for Environmental Research and Development	60		
Other	1 090		
Total for Program 1	36 229		
Total Appropriations and Expenditures	36 229		

ENTER - Enterprises

HSS - Health and social services EDUC - School boards and educational institutions

MUNI - Municipalities

NPO - Non-profit organizations IND - Individuals

GEA - Government enterprises and agencies

EDUC	MUNI	NPO	IND	GEA	2007	2006
	1 200				1 200	2 319
	5	1 166			1 171	207
	8 122				8 122	5 958
		1 977			1 977	1 718
		213			213	300
				9 362	9 362	3 362
		10 751			10 751	11 049
		98			98	149
		545			545	4 445
		1 525			1 525	1 525
		60			60	269
12	175	877	6		1 070	2 021
12	9 502	17 212	6	9 362	36 094	33 322
12	9 502	17 212	6	9 362	36 094	33 322

2-82

DÉVELOPPEMENT DURABLE, ENVIRONNEMENT ET PARCS

TRANSFER EXPENDITURE ALLOTMENT BY EXPENDITURE CATEGORY Fiscal year ended March 31, 2007 (in thousands of dollars)

	Authorized appropriations	2007	2006
Operating	6 015	6 015	
Capital	13 311	13 197	4 435
Interest	7 072	7 071	7 052
Support	9 831	9 811	21 835
TOTAL FOR THE PORTFOLIO	36 229	36 094	33 322

DÉVELOPPEMENT ÉCONOMIQUE, INNOVATION ET EXPORTATION

BREAKDOWN OF REVENUE BY CATEGORY, SUBCATEGORY AND SUB-SUBCATEGORY

Fiscal year ended March 31, 2007

(in the use of delivers)		
(in thousands of dollars)		
	2007	2006
Duties and permits		
Other		
Upholstering	1 043	985
Miscellaneous	79	67
	1 122	1 052
Miscellaneous revenue		
Sales of goods and services		
Training, partnership and special events organization	194	7 213
Less: Amounts entered in specific purpose account		
Training, partnership and special events organization account	194	7 213
Interest		
Loans	4 914	1
Recoveries		
Prior years' expenditures	1 080	290
Prior years' subsidies	3 017	10 409
	4 097	10 699
	9 011	10 700
Total own-source revenue	10 133	11 752
Total revenue	10 133	11 752

2-84

DÉVELOPPEMENT ÉCONOMIQUE, INNOVATION ET EXPORTATION

BREAKDOWN OF AUTHORIZED APPROPRIATIONS, EXPENDITURE AND OTHER COSTS BY PROGRAM, ELEMENT AND SUPERCATEGORY Fiscal year ended March 31, 2007 (in thousands of dollars)

CHARGES Loans, investments, PROGRAMS AUTHORIZED advances & APPROPRIATIONS Expenditure REMUNERATION Elements others Fixed assets DEPARTMENT ADMINISTRATION PROGRAM 1 Summary: page 1-16 40 032 957 33 874 1. Administration and Management Services 17 211 Permanent¹ 65 65 Not requiring appropriations 2 205 TOTAL 40 097 957 36 144 17 211

1 Executive Power Act, (R.S.Q., c. E-18).

PROGRAM 2

Summary: page 1-16

ECONOMIC DEVELOPMENT AND ASSISTANCE TO ENTERPRISES

1. Development of Policies and Programs	18 990		17 170	6 317
2. Development of Industrial Sectors	8 843		8 728	7 595
3. Market development	8 578	12	8 554	5 170
 Services to Enterprises and Regional Economic Development 	17 524	1	16 389	14 142
 Support for Entrepreneurship and the Development of Enterprises and Industrial Sectors 	47 264		47 264	
 Support Measures for Local and Regional Economic Development Permanent¹ Négative adjustment of provisions 	70 565 13 921	18 014 ²	52 550 13 921 (270)	
 Investissement Québec Négative adjustment of provisions 	485 010	351 000 ³	68 367 (6 130)	
 Provision to increase, with the approval of the Conseil du trésor, any appropriation for realizing projects to increase investments within the framework of the Private Investment and Job Creation Promotion Fund (FAIRE) program 				
 Provision to increase, with the approval of the Conseil du trésor, any appropriation that supports the realization of strategic investment projects 	9 353			
 Provision to increase, with the approval of the Conseil du trésor, any appropriation for the carrying out of regional and local economic development projects 	100			

1 Financial Administration Act, (R.S.Q., c. A-6.001).

2 Including the amount 15 014 posted to the net debt as part of the 2006-2007 accounting reform.

3 Amount related to excess expenditure over credits in 2005-2006.

	DOUBTFUL				UNEXPE	NDED APPROPRI	ATIONS
	ACCOUNTS		ALLOCATIONS				
	AND OTHER		TO A SPECIAL	DEBT	Suspension of		
OPERATING	PROVISIONS	TRANSFER	FUND	SERVICE	right to commit	Carry-overs	Other

The objective of this progam is to assure the administration of the Department and central services concerning management support.

15 840	823		1 013	4 188
65 2 205	 	 	 	
18 110	 823	 	 1 013	4 188

The objective of this program is to offer technical and financial support to enterprises and organizations for industrial, commercial, cooperative development and market development for job creation. It also contains budget allocations for the support of local and regional economic development.

10 853				1	1 567	253
1 133						115
3 384						12
2 247						1 134
		47 264				
	13 921 (270)	52 550				1

68 367	8 631	57 012
(6 130)		

9 353

			 	100		
17 617	7 521	168 181	 	8 731	1 567	67 880

DÉVELOPPEMENT ÉCONOMIQUE, INNOVATION ET EXPORTATION

(in thousands of dollars)

			CHARGES		
PROGRAMS Elements	AUTHORIZED APPROPRIATIONS	Loans, investments, advances & others	Fixed assets	Expenditure	REMUNERATION
PROGRAM 3 Summary: page 1-16		DLOGY			
1. Coordination and Implementation	9 068			8 025	6 935
2. Conseil de la science et de la technologie	1 589			1 589	1 096
3. Fonds de recherche en santé du Québec	70 200			70 200	
 Fonds québécois de la recherche sur la société et la culture 	43 183			43 183	
5. Fonds québécois de la recherche sur la nature et les technologies	35 570			35 570	
6. Support for Research and Innovation	91 497			84 713	
7. Centre de recherche industrielle du Québec	13 250			13 250	
TOTAL	264 357			256 530	8 031
PROGRAM 4 Summary: page 1-24	PROVISION CONCERNING FINANCIAL INTERVENTION GUARANTEED BY THE GOVERNMENT				ONS
 Provision to increase, with the approval of the Conseil du trésor, any appropriation for the adjustment of the provision for losses from the financial interventions of Investissement Québec guaranteed by the government 	1 000				
TOTAL	1 000				

TOTAL FOR THE PORTFOLIO

Négative adjustment of provisions	·			(6 400)	
Not requiring appropriations				2 205	
Permanent	13 986			13 986	
Voted	971 616	369 027	957	509 426	58 466

1 Including 8 545 for 85 executives (deputy ministers, chief executive officers of agencies, managerial staff and personnel of equivalent standing).

	DOUBTFUL				UNEXPE		TIONS
	ACCOUNTS		ALLOCATIONS				
	AND OTHER		TO A SPECIAL	DEBT	Suspension of		
OPERATING	PROVISIONS	TRANSFER	FUND	SERVICE	right to commit	Carry-overs	Other

The objective of this program is to implement and follow up on the Quebec Policy for Science and Innovation and to support research and training researchers, innovation, liaison and transfer, the promotion of scientific and technological careers, the transmission of knowledge and the international promotion of Québec research and innovation.

1 090				300	743
1 090				300	743
493					
	70 200				
	43 183				
	35 570				
	84 713		6 613		171
	13 250	 			
1 583	246 916	 	6 613	300	914

The objective of this program is to allow for the adjustment accruing to previous fiscal years of the provision for losses from the financial interventions of Investissement Québec guaranteed by the government.

 	 	 	 1 000
			1 000

35 040 65	13 921	415 920		15 344	2 880	73 982
2 205						
	(6 400)		 			
37 310	7 521	415 920	 	15 344	2 880	73 982

2-88

DÉVELOPPEMENT ÉCONOMIQUE, INNOVATION ET EXPORTATION

TRANSFERS - BY FINANCIAL ASSISTANCE CATEGORY AND CATEGORY OF BENEFICIARY

Fiscal year ended March 31, 2007

(in thousands of dollars)

	appropriations	Expenditure	
	-	ENTER	HSS
Program 1 - Department Administration			
Other	1 036		
Program 2 - Economic Development and Assistance to Enterprises			
Assistance to Enterprises	9 881	9 649	
Support for Strategic Investment Projects	2 762	4 003	
Private Investment and Job Creation Promotion Fund	50 224	45 608	
Investissement Québec - Assistance to Certain Industrial Projects			
of Economic Interest	18 778		
Support Measures for Local and Regional Economic Development	8 425	4 060	
Support for Entrepreneurship	11 691		
Support for Local Development Centres	43 625		
Support for Partnerships and Industrial Networks	8 394	40	
Other	17 298	11 855	
Provision to increase, with the approval of the Conseil du trésor, any			
apprpriation for the carrying out of regional and local economic			
development projects	100		
Total for Program 2	171 178	75 215	
Program 3 - Research, Science and Technology			
Centre de recherche industrielle du Québec	13 250		
Fonds de la recherche en santé du Québec	70 200		
Fonds québécois de la recherche sur la nature et les technologies	35 570		
Fonds québécois de la recherche sur la société et la culture	43 183		2 692
Research Support Measures - Other	49 879	72	
Support for the Future of the Culture of Science and its Promotion	3 455	65	
Support for the Promotion of Research Results	38 163	212	
Total for Program 3	253 700	349	2 692
Total Appropriations and Expenditures	425 914	75 564	2 692

ENTER - Enterprises

HSS - Health and social services EDUC - School boards and educational institutions

MUNI - Municipalities

NPO - Non-profit organizations

IND - Individuals

GEA - Government enterprises and agencies

EDUC	MUNI	NPO	IND	GEA	2007	2006
22	42	759			823	1 035
		232			9 881	20 051
		500			4 003 46 108	62 49 233
				18 756	18 756	12 873
155	914	3 266 11 691	12	18	8 425 11 691	13 308 10 030
159	43 625 13	8 182			43 625 8 394	43 581 5 922
168		2 126	60	3 089	17 298	11 791
482	44 552	25 997	72	21 863	168 181	166 851
				13 250	13 250	13 500
				70 200	70 200	70 125
23 547			8 231	3 792	35 570	35 530
24 224			12 501	3 766	43 183	43 138
1 960		47 580		144	49 756	45 461
303		2 673	187		3 228	3 764
3 225		26 292		2 000	31 729	16 246
53 259		76 545	20 919	93 152	246 916	227 764
53 763	44 594	103 301	20 991	115 015	415 920	395 650

DÉVELOPPEMENT ÉCONOMIQUE, INNOVATION ET EXPORTATION

TRANSFER EXPENDITURE ALLOTMENT BY EXPENDITURE CATEGORY Fiscal year ended March 31, 2007 (in thousands of dollars)

	Authorized appropriations	2007	2006_
Remuneration	2 928	2 928	7 024
Operating	6 628	6 627	8 214
Capital	7 425	7 413	5 786
Interest	2 793	2 792	2 551
Support	406 140	396 160	372 075
TOTAL FOR THE PORTFOLIO	425 914	415 920	395 650

BREAKDOWN OF REVENUE BY CATEGORY, SUBCATEGORY AND SUB-SUBCATEGORY

Fiscal year ended March 31, 2007

Interest Student loans Recoveries Prior years' expenditures	20 7 593 1 272 8 8 873 1 272 7 601 26 735 1 298 2 242	4 975 765 8 5 748 765 4 983 1 17 407 1 325
Miscellaneous Miscellaneous revenue Sales of goods and services Recoveries from third parties Training partnership and special events organization Miscellaneous Less: Amounts entered in specific purpose account Training, partnership and special events organization account Interest Student loans Recoveries Prior years' expenditures	7 593 1 272 8 8 873 1 272 7 601 26 735 1 298	765 8 5 748 765 4 983 1 17 407
Miscellaneous Miscellaneous revenue Sales of goods and services Recoveries from third parties Training partnership and special events organization Miscellaneous Less: Amounts entered in specific purpose account Training, partnership and special events organization account Interest Student loans Recoveries Prior years' expenditures	7 593 1 272 8 8 873 1 272 7 601 26 735 1 298	765 8 5 748 765 4 983 1 17 407
Sales of goods and services Recoveries from third parties Training partnership and special events organization Miscellaneous Less: Amounts entered in specific purpose account Training, partnership and special events organization account Interest Student loans Recoveries Prior years' expenditures	1 272 8 8 873 1 272 7 601 26 735 1 298	765 8 5 748 765 4 983 1 17 407
Recoveries from third parties Training partnership and special events organization Miscellaneous Less: Amounts entered in specific purpose account Training, partnership and special events organization account Interest Student loans Prior years' expenditures	1 272 8 8 873 1 272 7 601 26 735 1 298	765 8 5 748 765 4 983 1 17 407
Recoveries from third parties Training partnership and special events organization Miscellaneous Less: Amounts entered in specific purpose account Training, partnership and special events organization account Interest Student loans Prior years' expenditures	1 272 8 8 873 1 272 7 601 26 735 1 298	765 8 5 748 765 4 983 1 17 407
Miscellaneous	8 8 873 1 272 7 601 26 735 1 298	8 5 748 765 4 983 1 17 407
Less: Amounts entered in specific purpose account Training, partnership and special events organization account Interest Student loans Recoveries Prior years' expenditures	8 873 1 272 7 601 26 735 1 298	5 748 765 4 983 1 17 407
Training, partnership and special events organization account	<u> </u>	765 4 983 1 17 407
Training, partnership and special events organization account	<u> </u>	765 4 983 1 17 407
Interest Student loans Recoveries Prior years' expenditures	7 601 26 735 1 298	4 983 1 17 407
Interest Student loans Recoveries Prior years' expenditures	<u>26 735</u> 1 298	¹ <u>17 407</u>
Interest Student loans Recoveries Prior years' expenditures	<u>26 735</u> 1 298	¹ <u>17 407</u>
Student loans	1 298	
Prior years' expenditures	1 298	
Prior years' expenditures		1 325
		1 325
	2 242	504
Prior years' subsidies Amounts paid out as indemnities	340	534 84
Scholarships	11 823	8 283
	15 703	10 226
	50 039	32 616
Total own-source revenue	50 059	32 616
Government of Canada transfers		
Other programs		
Teaching of Native children	108 975	101 881
Basic Literacy Program	2 612	2 683
Instruction in the language of the minority and second language instruction	27 650	23 406
Training in federal penitentiaries Financing of Cree and Kativik school board immoveables and the	4 303	4 240
Naskapi school	6 503	
Financing of millennium scholarships	90 890	² 73 609
	240 933	205 819
Less: Amounts entered in specific purpose accounts		
Basic Literacy Program account	2 612	2 683
Instruction in the language of the minority and second language instruction account	27 650	23 406
Training in federal penitentiaries account	4 303	4 240
Account for the Financing of Cree and Kativik school board	- 000 F	- 2 - 1 0
immoveables and the Naskapi school	6 503	
Account for the financing of millennium scholarships	90 890	2 73 609
Total Government of Canada transfers	108 975	101 881
Total revenue	159 034	134 497

The increase is due primarily to the increase in the variable interest rate provided for in the regulation governing financial assistance for studies. The increase is due to the improvements made by the Canada Millennium Scholarships Foundation in order to reduce student indebtedness. 1

2

ÉDUCATION, LOISIR ET SPORT

BREAKDOWN OF AUTHORIZED APPROPRIATIONS, EXPENDITURE AND OTHER COSTS BY PROGRAM, ELEMENT AND SUPERCATEGORY Fiscal year ended March 31, 2007

(in thousands of dollars)

				CHARGES			
PROGRAMS Elements		AUTHORIZED APPROPRIATIONS	Loans, investments, advances & others Fixed assets		Expenditure	REMUNERATION	
	ROGRAM 1 Immary: page 1-14						
1.	Administration Permanent ¹ Not requiring appropriations	10 568 59		62	10 170 59 301	5 973	
2.	Management Services Not requiring appropriations	28 538		1 360	26 821 400	12 886	
3.	Administration of Pre-school, Primary and Secondary Education Not requiring appropriations	32 335		332	30 627 403	24 623	
4.	Higher Education Administration Not requiring appropriations	9 159		73	8 990 65	7 888	
5.	Administration of Professional and Technical Training and of Continuing Education Not requiring appropriations	7 995		96	7 723 74	6 606	
6.	Information and Communications Not requiring appropriations	45 533		16 936	27 617 3 631	15 083	
7.	Conseil supérieur de l'éducation Not requiring appropriations	2 220		15	2 205 19	1 608	
8.	Commission d'évaluation de l'enseignement collégial Not requiring appropriations	1 939		24	1 915 16	1 622	
9.	Administration of Recreation and Sport Not requiring appropriations	5 139		30	4 844 21	3 038	
ТС 1	DTAL Executive Power Act, (R.S.Q., c. E-18).	143 485		18 928	125 901	79 327	

PROGRAM 2

Summary: page 1-14

TOURISM AND HOTEL INDUSTRY TRAINING

 1. Institut de tourisme et d'hôtellerie du Québec
 20 613
 20 613

 TOTAL
 20 613
 20 613

	DOUBTFUL				UNEXPE	NDED APPROPRI	ATIONS
	ACCOUNTS		ALLOCATIONS				
	AND OTHER		TO A SPECIAL	DEBT	Suspension of		
OPERATING	PROVISIONS	TRANSFER	FUND	SERVICE	right to commit	Carry-overs	Other

The objective of this program is to administer all programs of the Department, except for financial assistance for education. It also supports the activities of the education networks by providing the services necessary to carry out their mandates. This program also assures the operation of consulting and evaluation agencies in the education domain.

1 827	2 370		336	
59				
301				
13 935			357	
400			001	
6 004			1 376	
403			1 01 0	
1 102			96	
65				
1 117			176	
74				
12 534			980	
3 631				
597				
19				
293				
16				
1 606	200		265	
21		 		
44 004	2 570		3 586	

The objective of this program is to provide vocational, technical and university training activities in the hotel, restaurant and tourism fields. It also supports research and provides technical assistance and services in these fields.

ÉDUCATION, LOISIR ET SPORT

(in thousands of dollars)

				CHARGES			
PROGRAMS Elements		AUTHORIZED APPROPRIATIONS	Loans, investments, advances & others	Fixed assets	Expenditure	REMUNERATION	
	OGRAM 3 mmary: page 1-14		FINANCIAL ASSISTANCE FOR EDUCATION				
1.	Scholarships Provided with Loans	248 560			248 560		
2.	Interest and Bank Repayments Permanent ¹ Not requiring appropriations Négative adjustment of provisions	163 015 19 883	86 381	972	75 662 19 883 8 357 (15 556)		
3.	Other Scholarships	9 739			9 739		
4.	Administration of Financial Assistance for Education Not requiring appropriations	20 093		287	19 166 329	13 081	
тс	TAL Financial Administration Act, (R.S.Q., c. A-6.001).	461 290	86 381	1 259	366 140	13 081	

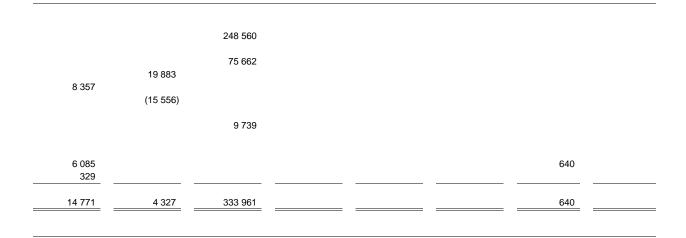
1.	School Boards	5 936 600		5 936 600	
2.	Special Status School Boards	201 887		201 887	
3.	Debt Service of School Boards	580 440	84 200 ¹	580 440	
4.	Private Education	404 742		404 742	
5.	Support for Education Partners	37 031		37 031	
6.	School Transportation Assistance	246 697		246 697	
7.	Provision to increase, with the approval of the Conseil du trésor, any appropriation for the funding of pay equity				
то	TAL	7 407 397	84 200	7 407 397	
	A				

1 Amount posted to the net debt as part of the 2006-2007 accouting reform.

2-94

	DOUBTFUL				UNEXPE	NDED APPROPRI	ATIONS
	ACCOUNTS		ALLOCATIONS				
	AND OTHER		TO A SPECIAL	DEBT	Suspension of		
OPERATING	PROVISIONS	TRANSFER	FUND	SERVICE	right to commit	Carry-overs	Other

This program promotes access to professional training at the secondary level and post-secondary full-time or part-time studies. It provides financial support to persons whose financial resources are judged insufficient.



The objective of this program is to make teaching services available to pupils, both young and adult, by providing financial resources to school boards, subsidized private institutions and other organizations that are necessary for their operation and development. It also includes subsides for school transport.

5 936 600			
201 887			
580 440			(84 200)
404 742			
37 031			
246 697			
7 407 397	 	 	(84 200)

ÉDUCATION, LOISIR ET SPORT

(in thousands of dollars)

Research

TOTAL

PROGRAMS	AUTHORIZED	Loans, investments, advances &	CHARGES		
PROGRAM 5	<u>APPROPRIATIONS</u>	others	Fixed assets	Expenditure	REMUNERATION
Summary: page 1-14					
1. CEGEPs	1 276 244			1 276 244	
2. Universities	2 338 434	295 000 ¹		2 084 854	
3. Private College Education	81 933			81 933	
4. Debt Service of CEGEPs	202 851			202 851	
5. Debt Service of Universities	268 258			268 258	
6. Support for Education Partners	5 176			5 176	
 Provision to increase, with the approval Conseil du trésor, any appropriation for t funding of pay equity 					
TOTAL	4 172 896	295 000		3 919 316	
1 Amount posted to the net debt as part of	the 2006-2007 accouting refo	rm.			
PROGRAM 6 Summary: page 1-14		DEVELOPMENT O	F RECREATION A	ND SPORT	
 Promotion of Recreation and Volunteer Activities 	36 678			36 678	
2. Promotion of Sports and Security and	24.165			24 165	

24 165

60 843 _____ ___ ___ ___

24 165

60 843

2-96

	DOUBTFUL				UNEXPENDED APPROPRIATIONS		
	ACCOUNTS		ALLOCATIONS				
	AND OTHER		TO A SPECIAL	DEBT	Suspension of		
OPERATING	PROVISIONS	TRANSFER	FUND	SERVICE	right to commit	Carry-overs	Other

The objective of this program is to make teaching services available to students of the public and private college sectors as well as the university sector by providing financial resources to institutions that are necessary for their operation and development.

1 276 244			
2 084 854			(41 420)
81 933			
202 851			
268 258			
5 176			
	 	,	
3 919 316	 		 (41 420)

The objective of this program is to promote and encourage recreation and sport by supporting community organizations and specific clienteles. It also seeks to support volunteer activities, with a special focus on safety in recreational and sports activities.

	36 678			
 	24 165	 	 	
 	60 843	 	 	

ÉDUCATION, LOISIR ET SPORT

(in thousands of dollars)

			CHARGES		
PROGRAMS Elements	- AUTHORIZED APPROPRIATIONS	Loans, investments, advances & others Fixed assets		Expenditure	REMUNERATION
PROGRAM 7	ı		ANS		
Summary: page 1-14					
1. Teachers Pension Plan					
Permanent ¹	87 572			87 572	
2. Government and Public Employees					
Retirement Plan					
Permanent ²	577 097			577 097	
B. Pension Plan of Management Personnel					
Permanent ³	80 269			73 072	
TOTAL	744 938			737 741	
Act respecting the Teachers Pension Plan	, (R.S.Q., c. R-11).				
2 Act respecting the Government and Public					
3 Act respecting the Pension Plan of Manag	ement Personnei, (R.S.Q., c. i	κ-12.1).			
TOTAL FOR THE PORTFOLIO					
/oted	12 246 582	465 581	20 187	11 882 208	92 408
Permanent	764 880			757 683	
Not requiring appropriations				13 616 (15 556)	
Négative adjustment of provisions				(15 556)	
TOTAL	13 011 462	465 581	20 187	12 637 951	92 408

1 Including 10 871 for 111 executives (deputy ministers, chief executive officers of agencies, managerial staff and personnel of equivalent standing).

	DOUBTFUL				UNEXPEN	IDED APPROPRIA	TIONS
OPERATING	ACCOUNTS AND OTHER PROVISIONS	TRANSFER	ALLOCATIONS TO A SPECIAL FUND	DEBT SERVICE	Suspension of right to commit	Carry-overs	Other
This program pro	ovides government	contributions to	retirement plans ap	plicable to emplo	yees in the network	s.	
		87 572					
		577 097					
		73 072					7 197
		737 741					7 197
45 100	40.000	11 744 700				4 226	(125 620
59 13 616	19 883 (15 556)	737 741					7 197
58 775	4 327	12 482 441				4 226	(118 423

ÉDUCATION, LOISIR ET SPORT

TRANSFERS - BY FINANCIAL ASSISTANCE CATEGORY AND CATEGORY OF BENEFICIARY

Fiscal year ended March 31, 2007

(in thousands of dollars)

	Authorized appropriations	Expenditure	
		ENTER	HSS
Program 1 - Administration and Consulting			
Other	2 570		
Deserver 0. Teoriers and Heat hadrests. Teologica			
Program 2 - Tourism and Hotel Industry Training Institut de tourisme et d'hôtellerie du Québec	20 613		
Program 3 - Financial Assistance for Education			
Scholarships Provided with Loans	248 560		
Bank Interest and Reimbursement	75 662		
Other	9 739		
Total for Program 3	333 961		
Program 4 - Pre-school, Primary and Secondary Education			
Employer Negotiating Committees Operations	8 230		
Pre-school Education and Public Primary and Secondary Instruction	6 138 487		
Private Primary and Secondary Education	404 742		
Community Action Program Debt Service	13 274		
Pre-school Education and Public Primary and Secondary Instruction	580 440		
School Transportation	246 697		
Other	15 527		
Total for Program 4	7 407 397		
Program 5 - Higher Education			
Operations			
Private College Education	81 933		
Public College Education	1 276 244		
University Education	2 084 854		
Debt Service Public College Education	202 851		
University Education	268 258		
Other	5 176		
Total for Program 5	3 919 316		
Program 6 Development of Program and Crart			
Program 6 - Development of Recreation and Sport Autonomous Community Action	741		
Team Québec	5 079		
Kino-Québec	2 572		
Promotion of Recreational Activities	14 813		
Promotion of Sport Activities	16 212		
Support for Recreation Facilities	1 563		
Support for Multidisciplinary Agencies	19 561		
Other	302		
Total for Program 6	60 843		
Program 7 - Retirement Plans			
Government and Public Employees Retirement Plan	577 097		
Teachers Pension Plan	87 572		
Pension Plan of Management Personnel	80 269		
Total for Program 7	744 938		
Total Appropriations and Expenditures	12 489 638		
· · ·			

ENTER - Enterprises HSS - Health and social services EDUC - School boards and educational institutions

MUNI - Municipalities

NPO - Non-profit organizations IND - Individuals

GEA - Government enterprises and agencies

200	2007	GEA	IND	NPO	MUNI	EDUC
2 538	2 570		184	1 021		1 365
18 789	20 613	20 613				
183 114	248 560		248 560			
89 436	75 662		75 662			
9 642	9 739	1 000	8 739			
282 192	333 961	1 000	332 961			
13 624	8 230			8 230		
E 070 E47	0 400 407					0 400 407
5 976 517 378 676	6 138 487 404 742					6 138 487 404 742
12 970	13 274			13 274		404742
620 774	580 440					580 440
249 780	246 697					246 697
14 863	15 527	1 415		14 112		
7 267 204	7 407 397	1 415		35 616		7 370 366
79 041	81 933					81 933
1 228 390	1 276 244					1 276 244
1 995 454	2 084 854					2 084 854
198 030	202 851					202 851
269 825	268 258					268 258
4 621	5 176	45		1 937		3 194
3 775 361	3 919 316	45		1 937		3 917 334
183	741			741		
4 845	5 079		5 079			
2 572	2 572	55		2 517		
14 868 16 214	14 813 16 212			14 813 15 944	15	253
1 544	1 563			13 944	1 563	255
19 552	19 561			19 561		
294	302					302
60 072	60 843	55	5 079	53 576	1 578	555
548 989	577 097					577 097
94 192	87 572					87 572
70 181	73 072					73 072
713 362	737 741					737 741

ÉDUCATION, LOISIR ET SPORT

TRANSFER EXPENDITURE ALLOTMENT BY EXPENDITURE CATEGORY Fiscal year ended March 31, 2007 (in thousands of dollars)

	Authorized appropriations	2007_	2006
Remuneration	9 215 071	9 207 876	8 924 038
Operating	1 506 604	1 506 602	1 441 664
Capital	529 410	529 410	521 205
Interest	554 663	554 663	594 207
Support	683 890	683 890	638 404
TOTAL FOR THE PORTFOLIO	12 489 638	12 482 441	12 119 518

EMPLOI ET SOLIDARITÉ SOCIALE

BREAKDOWN OF REVENUE BY CATEGORY, SUBCATEGORY AND SUB-SUBCATEGORY

Fiscal year ended March 31, 2007

(in thousands of dollars)

	2007	2006
Miscellaneous revenue		
Sales of goods and services		
Collection charges	2 040	2 487
Training, partnership and special events organization	181	60
Miscellaneous	15	32
	2 236	2 579
Less: Amounts entered in specific purpose account		
Training, partnership and special events organization account	181	60
	2 055	2 519
Interest		
Employment Assistance	25 405	20 338
Fines and forfeitures		
Charges - Cheques without sufficient funds	343	387
Recoveries		
Prior years' expenditures	196	1 010
Prior years' subsidies	7	66
Employment Assistance	53 281	¹ 71 442
Employment Assistance - QPP	2 951	3 249
Employment Assistance - Support payments	21 258	21 756
Employment Assistance - Warrantors in default	2 709	5 184
Miscellaneous	13_	26
	80 415	102 733
	108 218	125 977
Total own-source revenue	108 218	125 977
Government of Canada transfers		
Other programs		
Other programs Labour market agreement	654 658	654 902
Application of Québec Parental Insurance Plan	004 000	² 200 000
Financing of pilot projects for older workers	386	2 393
	655 044	857 295
Less Amounts optored in apositio numbers accounts		
Less: Amounts entered in specific purpose accounts Account for the Application of Québec Parental Insurane Plan		² 200 000
Account for the financing of pilot projects for older workers	386	2 393
Total Government of Canada transfers	654 658	654 902
Total revenue	762 876	780 879
10(0) 16461106	102 010	100 0/9

1 The increase is due to the invoicing of employment-assistance overpayments following the work done.

2 The decrease is due to the non-recurrence of the contribution for implementing the Québec Parental Insurance Plan on January 1, 2006.

EMPLOI ET SOLIDARITÉ SOCIALE

BREAKDOWN OF AUTHORIZED APPROPRIATIONS, EXPENDITURE AND OTHER COSTS BY PROGRAM, ELEMENT AND SUPERCATEGORY Fiscal year ended March 31, 2007 (in thousands of dollars)

CHARGES Loans, investments, PROGRAMS AUTHORIZED advances & Elements APPROPRIATIONS Expenditure REMUNERATION others Fixed assets EMPLOYMENT ASSISTANCE MEASURES PROGRAM 1 Summary: page 1-16 1. Employment Assistance Measures 829 848 829 848 2. Provision to increase, with the approval of the Conseil du trésor, any appropriation for projects promoting employment assistance, insertion and training 3. Provision to increase, with the approval of the Conseil du trésor, any appropriation for carrying out job creation projects for students 17_____ 829 848 829 865 TOTAL

PROGRAM 2 Summary: page 1-20

FINANCIAL ASSISTANCE MEASURES

1.	Employment Assistance	2 725 287	303	2 724 984	
	Permanent ¹	6 136		6 136	
2.	Community Action	9 789		9 789	
3.	Youth Solidarity	18 169		18 169	
4.	Cree Hunters and Trappers Income				
	Security Board	20 710		20 710	
5.	Provision to increase, with the approval of the Conseil du trésor, any appropriation for the creation of projects fostering the conversion of financial assistance benefits into employment				
	assistance measures	1 099			
6.	Support Program for Older Workers	29		29	
тс	TAL	2 781 219	303	2 779 817	
1	Financial Administration Act, (R.S.Q., c. A-6.001).				

	DOUBTFUL				UNEXPE	NDED APPROPRI	ATIONS
	ACCOUNTS		ALLOCATIONS				
	AND OTHER		TO A SPECIAL	DEBT	Suspension of		
OPERATING	PROVISIONS	TRANSFER	FUND	SERVICE	right to commit	Carry-overs	Other

The objective of this program is to provide for the financing of employment assistance measures. Emploi-Québec is Québec's public employment service responsible for labour market information, placement and active employment measures relating to the active labour market policy at the provincial, regional, local and sector levels. It is also responsible for the Act to foster the development of manpower training (R.S.Q., c. D-7.1) and the Act respecting manpower vocational training and qualification (R.S.Q., c. F-5). This program also allows for integration, training and employment assistance and promotes summer employment for students.

 	 829 848	 	
 	 . <u> </u>	 	 17
 	 829 848	 	 17

The objective of this program is to make financial assistance services accessible to all those who demonstrate the need for them, assistance of last resort based on the difference between their resources and essential needs, which are determined through the intervention of the Emploi-Québec network and of the city of Montréal. In addition, the Youth Solidarity Program financially supports individuals under 25, able to work, who make a request for employment assistance, by offering to undertake steps to promote their financial independence. Moreover, this program contributes to the financing of community organizations corresponding with their overall mission and it provides the Cree Hunters and Trappers Income Security Board with the amounts required to support the traditional activities of members of that community. It also provides appropriations to finance the Fonds Québécois d'initiatives sociales and allows for the conversion of financial assistance benefits into employment assistance measures.

6 136	2 719 328	5 656		
	2 396	7 393		
	18 169			
	20 710			
				1 099
 	29		 	
6 136	2 760 632	13 049		1 099

EMPLOI ET SOLIDARITÉ SOCIALE

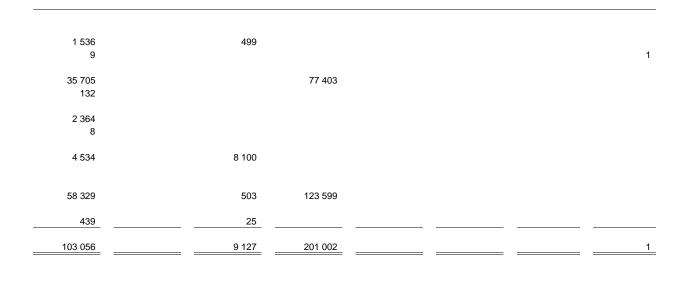
(in thousands of dollars)

PROGRAMS Elements PROGRAM 3		AUTHORIZED APPROPRIATIONS	Loans, investments, advances & others	Fixed assets	Expenditure	REMUNERATION
	mmary: page 1-20		ADMINISTRATION			
1.	Administration Permanent ¹	11 806 10		5	11 801 9	9 766
2.	Management Services Not requiring appropriations	137 855	1	51	137 803 132	24 695
3.	Collection Centre Permanent ²	12 058 8		10	12 048 8	9 684
4.	Government Affairs and Citizen Relations	22 398		7	22 391	9 757
5.	Administration of Employment Assistance Measures and Financial Assistance measures	285 307	1	121	285 185	102 754
6.	Policies	5 696		35	5 661	5 197
ТО 1 2	TAL Executive Power Act, (R.S.Q., c. E-18). Financial Administration Act, (R.S.Q., c. A-6.001).	475 138	2 =	229	475 038	161 853
то	TAL FOR THE PORTFOLIO					
	ted rmanent t requiring appropriations	4 080 068 6 154	305	229	4 078 418 6 153 132	161 853
то	TAL	4 086 222		229	4 084 703	161 853

1 Including 29 240 for 333 executives (deputy ministers, chief executive officers of agencies, managerial staff and personnel of equivalent standing).

	DOUBTFUL	UL			UNEXPE	NDED APPROPRI	ATIONS
	ACCOUNTS		ALLOCATIONS				
	AND OTHER		TO A SPECIAL	DEBT	Suspension of		
OPERATING	PROVISIONS	TRANSFER	FUND	SERVICE	right to commit	Carry-overs	Other

The objective of this program is to administer employment assistance measures, the Commission des partenaires du marché du travail, financial assistance measures as well as the development of employment policies, income security and parental insurance. It also aims to direct and coordinate human, information, material and financial resources essential to the management of programs. Moreover, it allows payments to the Tribunal administratif du Québec in order to support causes related to the Department. This program also provides financing for planning activities and departmental coordination, and for public services.



102 907 17	6 136	2 769 759	1 043 899	1 116 1
132				
103 056	6 136	2 769 759	1 043 899 ¹	 1 117

EMPLOI ET SOLIDARITÉ SOCIALE

TRANSFERS - BY FINANCIAL ASSISTANCE CATEGORY AND CATEGORY OF BENEFICIARY

Fiscal year ended March 31, 2007

(in thousands of dollars)

	Authorized appropriations	Expenditure	
		ENTER	HSS
Program 2 - Financial Assistance Measures			
Community Action Action emploi	2 396		
Employment Insurance	2 719 328		
Cree Hunters and Trappers Income Security Board	20 710		
Youth Solidarity	18 169	5	
Support for Older Workers	29		
Provision to increase, with the approval of the Conseil du trésor, any appropriation for the creation of projects fostering the conversion of			
financial assistance benefits into employment assistance measures	1 099		
Total for Program 2	2 761 731	5	
Program 3 - Administration			
Tribunal administratif du Québec	8 100		
Other	1 027	21	
Total for Program 3	9 127	21	
Total Appropriations and Expenditures	2 770 858	26	

ENTER - Enterprises

HSS - Health and social services

EDUC - School boards and educational institutions

MUNI - Municipalities

NPO - Non-profit organizations

IND - Individuals

GEA - Government enterprises and agencies

EDUC	MUNI	NPO	IND	GEA	2007	2006
		2 396			2 396	
		894	2 718 434 18 678	2 032	2 719 328 20 710	1 548 2 687 482 19 340
		9 267	8 897 29	2 002	18 169 29	20 128
		12 557	2 746 038	2 032	2 760 632	2 728 498
	116	890		8 100	8 100 1 027	8 479 1 567
	116	890		8 100	9 127	10 046
	116	13 447	2 746 038	10 132	2 769 759	2 738 544

EMPLOI ET SOLIDARITÉ SOCIALE

TRANSFER EXPENDITURE ALLOTMENT BY EXPENDITURE CATEGORY Fiscal year ended March 31, 2007 (in thousands of dollars)

	Authorized appropriations	2007	2006
Remuneration	6 943	6 943	7 081
Operating	2 682	2 682	3 077
Capital	486	486	498
Interest	21	21	20
Support	2 760 726	2 759 627	2 727 868
TOTAL FOR THE PORTFOLIO	2 770 858	2 769 759	2 738 544

ALLOCATIONS TO A SPECIAL FUND ALLOTMENT BY EXPENDITURE CATEGORY Fiscal year ended March 31, 2007 (in thousands of dollars)

	Authorized appropriations	2007	2006
Remuneration	121 680	121 680	144 138
Operating	47 836	47 836	40 613
Capital	28 727	28 727	29 404
Interest	2 759	2 759	2 200
Support	842 897	842 897	808 595
TOTAL FOR THE PORTFOLIO	1 043 899	1 043 899	1 024 950

BREAKDOWN OF REVENUE BY CATEGORY, SUBCATEGORY AND SUB-SUBCATEGORY

Fiscal year ended March 31, 2007 (in thousands of dollars)

	2007	2006
Duties and permits		
Other		
Case studies	54	68
Fees - Public files	9 198	7 868
Miscellaneous	26	19
	9 278	7 955
Miscellaneous revenue		
Sales of goods and services		
Training, partnership and special events organization		46
Miscellaneous	2	2
	2	48
Less: Amount entered in specific purpose account		
Training, partnership and special events organization account		46
	2	2
Interest		
Advances to administered accounts	69	160
Recoveries Prior years' expenditures	1 436	73
Prior years' subsidies	2 075	4 333
Unclaimed property filed with the State	104	1 000
	3 615	4 406
	3 686	4 568
Total own-source revenue	12 964	12 523
Total revenue	12 964	12 523

FAMILLE, AÎNÉS ET CONDITION FÉMININE

BREAKDOWN OF AUTHORIZED APPROPRIATIONS, EXPENDITURE AND OTHER COSTS BY PROGRAM, ELEMENT AND SUPERCATEGORY Fiscal year ended March 31, 2007 (in thousands of dollars)

			CHARGES			
PROGRAMS Elements	AUTHORIZED APPROPRIATIONS	Loans, investments, advances & others Fixed asse		sets Expenditure	REMUNERATION	
PROGRAM 1 Summary: page 1-20		PLANNING, RESEARCH AND ADMINISTRATION				
 Planning, Research and Administration Permanent ¹ Not requiring appropriations 	29 702 48		2 084	20 300 48 777	11 386	
TOTAL 1 Executive Power Act, (R.S.Q., c. E-18).	29 750		2 084	21 125	11 386	

PROGRAM 2 Summary: page 1-20

ASSISTANCE MEASURES FOR FAMILIES

1. Management of Family Services	21 385		52	20 632	13 243
2. Financial Support for Childcare Centres					
and Other Childcare Services	1 554 414	86		1 525 546	
		00			
Permanent ¹	100			19	
3. Debt Service for Childcare Centres	8 230			5 772	
4. Pension Plan for Employees Working					
in Childcare Services	46 937			46 937	
5. Support for Children	32 283			31 658	
Permanent ¹	1 000				
6. Community Organizations	14 226			14 226	
7. Conseil de la famille et de l'enfance	1 188		1	1 053	766
TOTAL	1 679 763	86	53	1 645 843	14 009

1 Financial Administration Act, (R.S.Q., c. A-6.001).

	DOUBTFUL	L UNEXPENDED AP			NDED APPROPRI	ATIONS	
	ACCOUNTS		ALLOCATIONS				
	AND OTHER		TO A SPECIAL	DEBT	Suspension of		
OPERATING	PROVISIONS	TRANSFER	FUND	SERVICE	right to commit	Carry-overs	Other

The objective of this program is to ensure research, as well as elaboration and evaluation of policies promoting families and children, in concerted action with government departments and agencies. It also has an additional objective to plan, direct and coordinate administrative activities essential to program management.

7 198 48 777	1 716		528	599	6 191
8 023	 1 716	 	528	599	6 191

The objective of this program is to ensure the financing of management of services to families and children. It allows for developing and promoting access to quality educational childcare services as well as ensuring their financial support. It also provides financing for debt service of early childcare centres as well as the Pension Plan for Employees Working in Childcare Services. It allows for the financing of the administration of child support allowances and financing of community organizations, and it ensures the operation of the Conseil de la famille et de l'enfance.

343 257 101	343	6 257		1 132
8 438 20 344 81	8 438	1 525 546	19	
2 458		5 772		
		46 937		
625 1 000		31 658		
		14 226		
32 101 1	32_	. <u> </u>		287
8 813 358 24 610	8 813	1 630 396	19	1 419

FAMILLE, AÎNÉS ET CONDITION FÉMININE

(in thousands of dollars)

			CHARGES		
PROGRAMS Elements	AUTHORIZED APPROPRIATIONS	Loans, investments, advances & others	Fixed assets	Expenditure	REMUNERATION
PROGRAM 3 Summary: page 1-20		CONDITION OF T	HE ELDERLY		
1. Conseil des aînés	747			676	542
2. Secrétariat aux aînés	2 233			2 199	555
TOTAL	2 980			2 875	1 097
PROGRAM 4 Summary: page 1-20	Ş	STATUS OF WOME	N		
 Conseil du statut de la femme Not requiring appropriations 	4 519		10	4 239 10	3 037
2. Secrétariat à la condition féminine	2 518			2 414	1 078
TOTAL	7 037	:	10	6 663	4 115
PROGRAM 5 Summary: page 1-20		PUBLIC CURATO	R		
1. Public Curator Permanent ¹ Permanent ² Not requiring appropriations	44 858 8 901 3	1	2 980	33 981 8 901 3 5 542	24 711 7 284
 TOTAL The Public Curator Act, (R.S.Q., c. C-81). Financial Administration Act, (R.S.Q., c. A-6.001). 	53 762	1	2 980	48 427	31 995
TOTAL FOR THE PORTFOLIO					
Voted Permanent Not requiring appropriations	1 763 240 10 052	87	5 127	1 709 633 8 971 6 329	55 318 7 284
TOTAL	1 773 292	87	5 127	1 724 933	62 602 ¹

1 Including 6 164 for 66 executives (deputy ministers, chief executive officers of agencies, managerial staff and personnel of equivalent standing).

2-114

	DOUBTFUL				UNEXPE	NDED APPROPRI	ATIONS
	ACCOUNTS		ALLOCATIONS				
	AND OTHER		TO A SPECIAL	DEBT	Suspension of		
OPERATING	PROVISIONS	TRANSFER	FUND	SERVICE	right to commit	Carry-overs	Other

The objective of this program is to ensure the financing of the Conseil des aînés and the Secrétariat aux aînés to support the promotion of participation by the elderly in Québec society in order to encourage an equitable Québec for all générations.

134			6	44	21
122	 1 522	 	6		28
256	 1 522	 	12	44	49

The objective of this program is to promote equality and respect for the rights of women. Its objective is also to ensure the coordination and development of government policies and activities with respect to the status of women.

1 202 10		170	84	16
297	1 039	45	59	
1 509	1 039	215	143	16

The objective of this program is to assure the protection of citizens declared to be incapacitated and to represent their rights and property.

9 270				250	78	7 568
1 617						
	3					
5 542		<u> </u>	 			
16 429	3			250	78	7 568

19 642 1 665 6 329	22	1 634 673		9 818	1 222	37 353 1 081
27 636	22	1 634 673	 	9 818	1 222	38 434

FAMILLE, AÎNÉS ET CONDITION FÉMININE

TRANSFERS - BY FINANCIAL ASSISTANCE CATEGORY AND CATEGORY OF BENEFICIARY

Fiscal year ended March 31, 2007

(in thousands of dollars)

	Authorized appropriations	Expenditure	
		ENTER	HSS
Program 1 - Planning, Research and Administration			
Other	2 796		
Program 2 - Assistance Measures for Families			
Administration of Support for Child by the Régie des rentes du Québec	30 625		
Family Allowance and Allowance for Handicapped Children	1 658		
Community-Family Agencies	14 226		
Retirement Plan for Employees Working in the Childcare	14 220		
Services	46 937		
Debt Service for Early Childcare Centres	8 230		
Annual Subsidy for Day Care Centres	291 433	289 288	
Subsidies for Childcare Centres and Home	201 100	200 200	
Childcare	1 246 081		
Development and Investment Subsidies	1 300		
Other	6 359	41	
Total for Program 2	1 646 849	289 329	
lota for Flogram 2		200 020	
Program 3 - Condition of the elderly			
Community Organizations - Elderly	1 507		
Other	41		
Total for Program 3	1 548		
December 4. Obstance of Manager			
Program 4 - Status of Women	1 000		
"À égalité pour décider" Program Other	1 000		
Other	40		
Total for Program 4	1 040		
Total Appropriations and Expenditures	1 652 233	289 329	

ENTER - Enterprises

HSS - Health and social services EDUC - School boards and educational institutions

MUNI - Municipalities

NPO - Non-profit organizations IND - Individuals

GEA - Government enterprises and agencies

EDUC	MUNI	NPO	IND	GEA	2007	2006
39_	776	751		150	1 716	1 798
	25	14 201	1 561	30 097	30 097 1 561 14 226	26 267 3 909 14 320
		5 772	46 937	208	46 937 5 772 289 496	40 867 391 256 288
	2	1 235 239 743 6 206		66	1 235 307 743 6 257	1 172 908 1 398 2 991
	37	1 262 161	48 498	30 371	1 630 396	1 519 339
		1 482 40			1 482 40	900 471
		1 522			1 522	1 371
		1 000			1 000 39	1 000 40
		1 039			1 039	1 040
39	813	1 265 473	48 498	30 521	1 634 673	1 523 548

FAMILLE, AÎNÉS ET CONDITION FÉMININE

TRANSFER EXPENDITURE ALLOTMENT BY EXPENDITURE CATEGORY Fiscal year ended March 31, 2007 (in thousands of dollars)

	Authorized	2007	2006
Operating	30 625	30 097	26 267
Capital	6 433	4 403	1 264
Interest	2 797	1 962	53
Support	1 612 378	1 598 211	1 495 964
TOTAL FOR THE PORTFOLIO	1 652 233	1 634 673	1 523 548

FINANCES

BREAKDOWN OF REVENUE BY CATEGORY, SUBCATEGORY AND SUB-SUBCATEGORY

Fiscal year ended March 31, 2007

(in thousands of dollars)

	2007		2006
Income and property taxes			
Contributions to the Health Services Fund			
Employer contributions	4 943 383	4 848	
Personal contributions	109 157	198	3 303
	5 052 540	5 046	6 956
Miscellaneous revenue			
Sales of goods and services			
Recoveries from third parties	15		50
Loan guarantees - Government corporations Application of the agreement governing the transfer of revenue of a	173 431	165	5 005
portion of the federal gasoline excise tax and additional amount			
provided for under Bill C-66	138 118	2	
	311 564	165	5 055
Less: Amounts entered in specific purpose accounts Account for the application of the agreement governing the transfer of a revenue of a portion of the federal gasoline excise tax and additional amount provided for under Bill C-66	138 118	2	
	173 446	165	5 055
Interest			
Bank accounts	7 833		365
Government of Canada account Survivors pension plan fund	123 23 523	3 33	20 3 229
	31 479	33	3 614
Fines and forfeitures			
Legal deposits	483	1	1 085
Recoveries			
Prior years' expenditures	11 695		3 308
	217 103	218	8 062

1 The decrease is due primarily to adjustments related to the breakdown of tax instalments and encashments on production.

2 The increase is subsequent to a new agreement between the government and the Société de financement des infrastructures locales du Québec (O.C. 211-2006).

3 The increase is due in part to the amortization of added or lost values and to the rise in the 2006-2007 investment yield rate.

FINANCES

BREAKDOWN OF REVENUE BY CATEGORY, SUBCATEGORY AND SUB-SUBCATEGORY (cont'd)

Fiscal year ended March 31, 2007

(in thousands of dollars)			
	2007		2006
Revenue from Government enterprises			
Société des alcools du Québec	709 000	4	657 000
Loto-Québec	1 391 000	4	1 537 000
Hydro-Québec Other	2 342 000	4, 5 4	1 126 000
	4 442 000		3 320 000
Total own-source revenue	9 711 643		8 585 018
Government of Canada transfers			
Equalization payments	5 539 306	В	4 798 070
Health transfers	3 639 136	С	3 148 713
Post-secondary education and other social program transfers	1 069 781	D	1 033 973
Other programs	(309 194)	E	(96 088)
Total Government of Canada transfers	9 939 029		8 884 668
Total revenue	19 650 672	_	17 469 686
4 Balance of the Government's share in the results:			
Société des alcools du Québec	1 097		(51)
Loto-Québec	306	5	(76)
Hydro-Québec	1 701 000	A	1 196 641
Other	84 183		37 321
	1 786 586		1 233 835
Dividends declared	4 442 000		3 320 000
Revenues allocated to the Generations Fund	(500 000)		
	5 728 586		4 553 835

5 Under O.C. 110-2007, the government declared a dividend of 2 342 000 in 2007 (500 000 of which was paid to the Generations Fund under O.C. 111-2007) compared to 1 126 000 in 2006. This increase is due primarily to gains on the transfer of foreign shares and the a non-recurring exchange gain in June 2006 on debts and swaps in US dollars. As a result, the government's share in Hydro-Québec's performance for 2007 increased.

FINANCES

BREAKDOWN OF REVENUE BY CATEGORY, SUBCATEGORY AND SUB-SUBCATEGORY (cont'd)

Fiscal year ended March 31, 2007

(in thousands of dollars)	

	2007	2006
A) Other		
Capital financière agricole inc.	(760)	(261)
Corporation d'hébergement du Québec	6	11 544
Financement-Québec	6	13 567
Fonds d'indemnisation du courtage immobilier	(3 249)	765
Immobilière SHQ	11 870	14 489
IQ FIER inc.	(2 769)	(1 029)
IQ Immigrants Investisseurs inc.	11 590	13 415
Société de développement de la Baie James	6	(3 530)
Société de l'assurance automobile du Québec	6	(41 074)
Société des établissements de plein air du Québec	6	(3 200)
Société générale de financement du Québec	75 373 ⁷	43 517
Société Innovatech du Grand Montréal	62	541
Société Innovatech du Sud du Québec	4 250 8	(9 272)
Société Innovatech Québec et Chaudière-Appalaches	(12 757) ⁹	1 852
Société Innovatech Régions Ressources	573	(4 003)
	84 183	37 321
B) Equalization payments		
2006-2007	5 539 306	
2005-2006		4 798 070
	5 539 306	4 798 070
		4100010
C) Health transfers		4100010
C) Health transfers Total entitlements		
	7 618 447	4100 010
Total entitlements		7 132 050
Total entitlements 2006-2007	7 618 447	
Total entitlements 2006-2007 2005-2006	7 618 447 131 421	
Total entitlements 2006-2007 2005-2006 2004-2005 2003-2004	7 618 447 131 421 41 203	
Total entitlements 2006-2007 2005-2006 2004-2005 2003-2004 Tax transfer	7 618 447 131 421 41 203 27 050 7 818 121	7 132 050
Total entitlements 2006-2007 2005-2006 2004-2005 2003-2004 Tax transfer 2006-2007	7 618 447 131 421 41 203 27 050 7 818 121 (2 637 011)	7 132 050 7 132 050
Total entitlements 2006-2007 2005-2006 2004-2005 2003-2004 Tax transfer 2006-2007 2005-2006	7 618 447 131 421 41 203 27 050 7 818 121 (2 637 011) (95 299)	7 132 050
Total entitlements 2006-2007 2005-2006 2004-2005 2003-2004 Tax transfer 2006-2007	7 618 447 131 421 41 203 27 050 7 818 121 (2 637 011)	7 132 050 7 132 050
Total entitlements 2006-2007 2005-2006 2004-2005 2003-2004 Tax transfer 2006-2007 2005-2006 2004-2005	7 618 447 131 421 41 203 27 050 7 818 121 (2 637 011) (95 299) (31 482)	7 132 050 7 132 050
Total entitlements 2006-2007 2005-2006 2004-2005 2003-2004 Tax transfer 2006-2007 2005-2006 2004-2005	7 618 447 131 421 41 203 27 050 7 818 121 (2 637 011) (95 299) (31 482) (1 833)	7 132 050 7 132 050 (2 424 590)
Total entitlements 2006-2007 2005-2006 2004-2005 2003-2004 Tax transfer 2006-2007 2005-2006 2004-2005 2003-2004	7 618 447 131 421 41 203 27 050 7 818 121 (2 637 011) (95 299) (31 482) (1 833)	7 132 050 7 132 050 (2 424 590)
Total entitlements 2006-2007 2005-2006 2004-2005 2003-2004 Tax transfer 2006-2007 2005-2006 2004-2005 2004-2005 2003-2004	7 618 447 131 421 41 203 27 050 7 818 121 (2 637 011) (95 299) (31 482) (1 833)	7 132 050 7 132 050 (2 424 590)
Total entitlements 2006-2007 2005-2006 2004-2005 2003-2004 Tax transfer 2006-2007 2005-2006 2004-2005 2003-2004 Special abatements (13.5 personal income tax points)	7 618 447 131 421 41 203 27 050 7 818 121 (2 637 011) (95 299) (31 482) (1 833) (2 765 625)	7 132 050 7 132 050 (2 424 590)
Total entitlements 2006-2007 2005-2006 2004-2005 2003-2004 Tax transfer 2006-2007 2005-2006 2004-2005 2003-2004 Special abatements (13.5 personal income tax points) 2006-2007	7 618 447 131 421 41 203 27 050 7 818 121 (2 637 011) (95 299) (31 482) (1 833) (2 765 625) (1 806 188) (26 214)	7 132 050 7 132 050 (2 424 590) (2 424 590)
Total entitlements 2006-2007 2005-2006 2004-2005 2003-2004 Tax transfer 2006-2007 2005-2006 2004-2005 2003-2004 Special abatements (13.5 personal income tax points) 2006-2007 2006-2007	7 618 447 131 421 41 203 27 050 7 818 121 (2 637 011) (95 299) (31 482) (1 833) (2 765 625) (1 806 188)	7 132 050 7 132 050 (2 424 590) (2 424 590)
Total entitlements 2006-2007 2005-2006 2004-2005 2003-2004 Tax transfer 2006-2007 2005-2006 2004-2005 2003-2004 Special abatements (13.5 personal income tax points) 2006-2007 2005-2006 2004-2005 2004-2005 2004-2005 2004-2005 2004-2005 2004-2005 2004-2005 2004-2005 2004-2005 2004-2005 2004-2005 2004-2005 2004-2005 2004-2005 2004-2005 2004-2005 2005-2006 2004-2005 2004-2005 2005-2006 2004-2005 2005-2006 2004-2005 2005-2006 2004-2005 2005-2006 2004-2005 2005-2006 2004-2005 2005-2006 2004-2005 2005-2006 2004-2005 2005-2006 2004-2005 2005-2006 2004-2005 2005-2006 2004-2005 2005-2006 2004-2005 2005-2006 2004-2005 2005-2006 2004-2005 2005-2006 2004-2005 2005-2005	7 618 447 131 421 41 203 27 050 7 818 121 (2 637 011) (95 299) (31 482) (1 833) (2 765 625) (1 806 188) (26 214) (3 554)	7 132 050 7 132 050 (2 424 590) (2 424 590)

6 In 2006-2007, the status of these bodies was modified from government enterprise to government agency, given the change in their operating activities and financial position.

7 The increase is due primarily to a gain on the realization of investments.

8 The increase is due primarily to variations in unmaterialized added values and value losses related to the fair market value of investments.

9 The decrease is due primarily to variations in the unmaterialized added values and value losses related to the fair market value of investments and to variations in materialized gains and losses on the disposal of investments.

BREAKDOWN OF REVENUE BY CATEGORY, SUBCATEGORY AND SUB-SUBCATEGORY (cont'd)

Fiscal year ended March 31, 2007

(in thousands of dollars)

C) Health transfers (cont'd)	2007_	2006
Trust fund for waiting time reduction	422 450	147 259
	3 639 136	3 148 713
D) Post-secondary education and other social program transfers		
Total fees		
2006-2007 2005-2006 2004-2005 2003-2004	3 767 477 80 548 25 412 16 579	3 565 629
	3 890 016	3 565 629
Tax transfers 2006-2007 2005-2006 2004-2005 2003-2004	(1 616 232) (58 409) (19 296) (1 124)	(1 486 039)
	(1 695 061)	(1 486 039)
Special abatements (13.5 personal income tax points) 2006-2007 2005-2006 2004-2005 2003-2004	(1 107 018) (16 067) (2 178) 	(1 045 617)
	(1 125 174)	(1 045 617)
	1 069 781	1 033 973
E) Other programs		
Early childhood education and daycare trust	152 741	165 040
Fiscal transfer youth allowances (tax abatement reimbursement)		
(3 personal income tax points) 2006-2007 2005-2006	(653 386)	(606 651)
	(653 386)	(606 651)
Bilingualism 2006-2007 2005-2006	38 524	38 524
	38 524	38 524
Canada Student Loans program	116 287	159 462
Medical equipment		112 000
Share in special tax on preferred share dividends	31 287	30 184
Population-based subsidy	5 353	5 353
	(309 194)	(96 088)

FINANCES

BREAKDOWN OF AUTHORIZED APPROPRIATIONS, EXPENDITURE AND OTHER COSTS BY PROGRAM, ELEMENT AND SUPERCATEGORY Fiscal year ended March 31, 2007

(in thousands of dollars)

			CHARGES			
PROGRAMS Elements	AUTHORIZED APPROPRIATIONS	Loans, investments, advances & others	Fixed assets	Expenditure	REMUNERATION	
PROGRAM 1 Summary: page 1-26		DEPARTMENT ADMINISTRATION				
 Administration and Management Services Permanent¹ Not requiring appropriations 	31 153 10	23	1 891	23 227 9 922	11 955	
2. Institut de la statistique du Québec	14 290			14 189		
TOTAL 1 Executive Power Act, (R.S.Q., c. E-18).	45 453	23	1 891	38 347	11 955	
PROGRAM 2		BUDGET AND TA	XATION POLICY, E	CONOMIC ANA	LYSIS	
Summary: page 1-26 1. Budgetary and Fiscal Policies, Analysis of	2E 441		ATION OF GOVERN	IMENT FINANCI	AL AND	
 PROGRAM 2 Summary: page 1-26 1. Budgetary and Fiscal Policies, Analysis of Economic Policies and Financial Institutions Not requiring appropriations 	25 441	AND ADMINISTRA	ATION OF GOVERN			
Summary: page 1-26 I. Budgetary and Fiscal Policies, Analysis of Economic Policies and Financial Institutions Not requiring appropriations	25 441 7 504	AND ADMINISTRA	ATION OF GOVERN	IMENT FINANCI	AL AND	
 Budgetary and Fiscal Policies, Analysis of Economic Policies and Financial Institutions Not requiring appropriations Financing, Debt Management and Financial Operations 		AND ADMINISTRA	ATION OF GOVERN	12 637 75	AL AND 11 797	
 Budgetary and Fiscal Policies, Analysis of Economic Policies and Financial Institutions Not requiring appropriations Financing, Debt Management and Financial Operations Bank Service Fees Permanent ¹ 	7 504	AND ADMINISTRA	ATION OF GOVERN	12 637 75 6 127	AL AND 11 797	
 Budgetary and Fiscal Policies, Analysis of Economic Policies and Financial Institutions Not requiring appropriations Financing, Debt Management and Financial Operations Bank Service Fees Permanent ¹ Comptroller of Finance and Government Accounting Not requiring appropriations 	7 504 11 333	AND ADMINISTRA	ATION OF GOVERN TIVITIES	12 637 75 6 127 8 046 14 204	AL AND 11 797 5 961	
 Budgetary and Fiscal Policies, Analysis of Economic Policies and Financial Institutions Not requiring appropriations Financing, Debt Management and Financial Operations Bank Service Fees Permanent ¹ Comptroller of Finance and Government Accounting Not requiring appropriations Financial and Taxation Affairs and 	7 504 11 333 18 287	AND ADMINISTRA	ATION OF GOVERN TIVITIES	12 637 75 6 127 8 046 14 204 204	AL AND 11 797 5 961	

2-124

	DOUBTFUL				UNEXPE	NDED APPROPRI	ATIONS
	ACCOUNTS		ALLOCATIONS				
	AND OTHER		TO A SPECIAL	DEBT	Suspension of		
OPERATING	PROVISIONS	TRANSFER	FUND	SERVICE	right to commit	Carry-overs	Other

The objective of this program is to assure the administration of the Department and central services concerning planning, coordination, public affairs and management support. It is also to provide statistical information on the situation of Québec.

11 076 9 922	196		2 392	850	2 770 1
12 007	 <u> </u>	 	<u> </u>	850	<u> </u>

The objective of this program is to assure the administration of the financial and accounting activities of the government, develop orientations concerning taxation and budgetary matters and perform economic analyses.

840 75			3 163	1 579	8 062
166			409		791
8 046					3 287
1 151 204			450		2 725
3 148	3 36	4 450			3 362
			 500		4 632
13 630	336	4 450	 4 522	1 579	22 859

FINANCES

(in thousands of dollars)

PROGRAMS Elements	AUTHORIZED APPROPRIATIONS	Loans, investments, advances & others	Fixed assets	Expenditure	REMUNERATION	
PROGRAM 3 Summary: page 1-30		DEBT SERVICE AND INTEREST ON THE RETIREMENT PLANS ACCOUNT				
1. Direct Debt Service Permanent ¹	5 064 616	707 489 ³		4 357 127		
2. Interest on the Retirement Plans Account Permanent ²	2 768 623	125 600 ³		2 643 023		
TOTAL 1 Financial Administration Act, (R.S.Q., c. A-6.	7 833 239	833 089		7 000 150		

2 Permanent appropriations refer to the following acts: Act respecting the Civil Service Superannuation Plan, (R.S.Q., c. R-12), Act respecting the Pension Plan of Certain Teachers, (R.S.Q., c. R-9.1), Act respecting the Teachers Pension Plan, (R.S.Q., c. R-11), Act respecting the Government and Public Employees Retirement Plan, (R.S.Q., c. R-10), Act respecting the conditions of employment and the pension plan of the Members of the National Assembly, (R.S.Q., c. C-52.1), Act respecting the Pension Plan of Peace Officers in Correctional Services, (R.S.Q., c. R-9.2), Courts of Justice Act, (R.S.Q., c. T-16), Police Act, (R.S.Q., c. P-13.1) and Act respecting the Pension Plan of Management Personnel, (R.S.Q., c. R-12.1).

3 Amount posted to the net debt as part of the 2006-2007 accouting reform.

TOTAL FOR THE PORTFOLIO

TOTAL	7 956 713	833 112	2 976	7 086 752	42 766 ¹
Not requiring appropriations				1 201	
Permanent	7 844 582	833 089		7 008 205	
Voted	112 131	23	2 976	77 346	42 766

1 Including 9 215 for 84 executives (deputy ministers, chief executive officers of agencies, managerial staff and personnel of equivalent standing).

	DOUBTFUL				UNEXPEN	DED APPROPRI	ATIONS
OPERATING	ACCOUNTS AND OTHER PROVISIONS	TRANSFER	ALLOCATIONS TO A SPECIAL FUND	DEBT SERVICE	Suspension of right to commit	Carry-overs	Other
The objective of	this program is to f	und the payment	of interest on the	direct debt and the	retirement plans a	ccount.	
				4 357 127			
				2 643 023			
				7 000 150			

=

- -

=

=

=

16 381 8 055 1 201	17 749	450	7 000 150	7 014	2 429	22 343 3 288
25 637	 17 749	450	7 000 150	7 014	2 429	25 631

FINANCES

TRANSFERS - BY FINANCIAL ASSISTANCE CATEGORY AND CATEGORY OF BENEFICIARY

Fiscal year ended March 31, 2007 (in thousands of dollars)

	Authorized appropriations	Expenditure	
		ENTER	HSS
Program 1 - Department Administration			
Institut de la statistique du Québec	14 290		
Other	199		
Total Program 1	14 489		
Program 2 - Budget and Taxation Policy, Economic Analysis and Administration of Government Financial and Accounting Activities			
Montréal Institute of Financial Mathematics	4 745		
Other	43		
Total Program 2	4 788		
Total Appropriations and Expenditures	19 277		

ENTER - Enterprises HSS - Health and social services

EDUC - School boards and educational institutions

MUNI - Municipalities NPO - Non-profit organizations

IND - Individuals

GEA - Government enterprises and agencies

2-128

EDUC	MUNI	NPO	IND	GEA	2007	2006
				14 189	14 189	13 394
		196			196	200
		196		14 189	14 385	13 594
		2 575	40	746	3 321	2 550
			43		43	31
		2 575	43	746	3 364	2 581
		0.774	42	44.025	47 740	46 475
=		2 771	43	14 935	17 749	16 175

FINANCES

TRANSFER EXPENDITURE ALLOTMENT BY EXPENDITURE CATEGORY Fiscal year ended March 31, 2007 (in thousands of dollars)

	Authorized appropriations	2007	2006
Remuneration	11 959	11 858	11 112
Operating	2 327	2 327	2 282
Support	4 991	3 564	2 781
TOTAL FOR THE PORTFOLIO	19 277	17 749	16 175

ALLOCATIONS TO A SPECIAL FUND ALLOTMENT BY EXPENDITURE CATEGORY Fiscal year ended March 31, 2007 (in thousands of dollars)

	Authorized appropriations	2007	2006
Operating	450	450	450
TOTAL FOR THE PORTFOLIO	450	450	450

IMMIGRATION ET COMMUNAUTÉS CULTURELLES

BREAKDOWN OF REVENUE BY CATEGORY, SUBCATEGORY AND SUB-SUBCATEGORY

Fiscal year ended March 31, 2007

(in thousands of dollars)

	2007	2006
Duties and permits		
Other		
Sponsorship application - Foreign nationals	2 518	2 657
Employer's request regarding temporary employment	1 155	1 078
Certificate of selection - Foreign nationals	24 072	21 018
Certificate of acceptance - Foreign nationals	4 258	3 903
	32 003	28 656
Miscellaneous revenue		
Sales of goods and services		
Comparative assesment of studies conducted outside Québec	1 538	1 431
Training, partnership and special events organization	119	47
Miscellaneous	6	13
	1 663	1 491
Less: Amounts entered in specific purpose account		
Training, partnership and special events organization account	119	47
Recoveries	1 544	1 444
Miscellaneous	51	
	1 595	1 495
Total own-source revenue	33 598	30 151
Government of Canada transfers		
Other programs		
Integration of immigrants	199 570	¹ 172 622
Total Government of Canada transfers	199 570	172 622
Total revenue	233 168	202 773

1 The increase is due primarily to the indexation of an amount provided for in the agreement with the federal government.

TOTAL

IMMIGRATION ET COMMUNAUTÉS CULTURELLES

BREAKDOWN OF AUTHORIZED APPROPRIATIONS, EXPENDITURE AND OTHER COSTS BY PROGRAM, ELEMENT AND SUPERCATEGORY Fiscal year ended March 31, 2007 (in thousands of dollars)

			CHARGES		
PROGRAMS Elements	AUTHORIZED	Loans, investments, advances & others Fixed assets		Expenditure	REMUNERATION
PROGRAM 1 Summary: page 1-14		IMMIGRATION, IN CULTURAL COMI			
1. Immigration	15 312	3	117	15 191	12 714
2. Francisation	47 659		1 146	46 511	23 142
 Integration, Regionalization and Intercultural Relations 	35 030	3		35 027	14 846
 Management, Information and Central Support Services Permanent ¹ Not requiring appropriations 	29 954 16	17	4 117	25 812 16 1 740	12 664
TOTAL 1 Executive Power Act, (R.S.Q., c. E-18).	127 971	23	5 380	124 297	63 366
PROGRAM 2 Summary: page 1-26		ORGANIZATION F	REPORTING TO TH	E	
 Conseil des relations interculturelles Not requiring appropriations 	721		3	703 5	471
TOTAL	721		3	708	471
TOTAL FOR THE PORTFOLIO					
Voted Permanent Not requiring appropriations	128 676 16	23	5 383	123 244 16 1 745	63 837

1 Including 4 740 for 52 executives (deputy ministers, chief executive officers of agencies, managerial staff and personnel of equivalent standing).

23

5 383

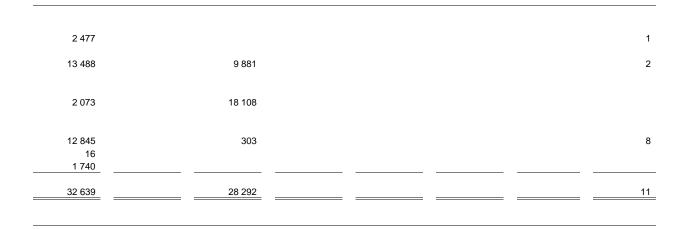
125 005

63 837 ¹

128 692

	DOUBTFUL				UNEXPE	NDED APPROPRIA	ATIONS
	ACCOUNTS		ALLOCATIONS				
	AND OTHER		TO A SPECIAL	DEBT	Suspension of		
OPERATING	PROVISIONS	TRANSFER	FUND	SERVICE	right to commit	Carry-overs	Other

The objective of this program is to recruit and select immigrants and ensure their linguistic, cultural and economic integration. In addition it seeks to promote a society open to pluralism and intercultural reconciliation.



The objective of this program is to give the Department a better understanding of the particular problems of integration and intercultural relations.

232 5			15	
237	 	 	 15	

31 115	28 292		15	11
16				
1 745		 	 	
32 876	28 292	 	 15	11

IMMIGRATION ET COMMUNAUTÉS CULTURELLES

TRANSFERS - BY FINANCIAL ASSISTANCE CATEGORY AND CATEGORY OF BENEFICIARY

Fiscal year ended March 31, 2007

(in thousands of dollars)

	Authorized appropriations	Expenditure	
		ENTER	HSS
Program 1 - Immigration, Integration and Cultural Communities			
Exercising Citizenship	372		
New Arrivals Support Program	8 368		
Refugee Reception and Establishment Program	2 081		
Financial Assistance Program for the Linguistic Integration of Immigrants	9 881		
Civic and Intercultural Relations Support Program	1 865		
Recognition and Support Program for Autonomous Community Organizations			
Working in Areas Related to the Mission of the Department	954		
Support Program for Projects to Facilitate Admission into			
Professional Orders	761		
Reginal Integration Program	3 707		
Other	303	5	
Total for Program 1	28 292	5	
Total Appropriations and Expenditures	28 292	5	

ENTER - Enterprises

HSS - Health and social services

EDUC - School boards and educational institutions

MUNI - Municipalities

NPO - Non-profit organizations

IND - Individuals

GEA - Government enterprises and agencies

EDUC	MUNI	NPO	IND	GEA	2007	2006
_						
2		368	2		372	383
		8 368			8 368	6 179
			2 081		2 081	2 384
			9 881		9 881	9 489
		1 865			1 865	1 210
		954			954	440
46		715			761	170
4	2 088	1 615			3 707	2 675
4		292	2		303	330
56	2 088	14 177	11 966		28 292	23 260
56	2 088	14 177	11 966		28 292	23 260

IMMIGRATION ET COMMUNAUTÉS CULTURELLES

TRANSFER EXPENDITURE ALLOTMENT BY EXPENDITURE CATEGORY Fiscal year ended March 31, 2007 (in thousands of dollars)

	Authorized appropriations	2007	2006_
Support	28 292	28 292	23 260
TOTAL FOR THE PORTFOLIO	28 292	28 292	23 260

JUSTICE

BREAKDOWN OF REVENUE BY CATEGORY, SUBCATEGORY AND SUB-SUBCATEGORY

Fiscal year ended March 31, 2007

	2007	2006
Duties and permits		
Other		
Legal of enterprises advertising	169	29
Travelling salesmen	229	193
Health spa	92	80
Travel agents	700	732
Exemption certificate	51	52
Miscellaneous	33	36
	1 274	1 122
Miscellaneous revenue		
Sales of goods and services		
Forms and documents	520	363
Room and board	97	97
Canada Investment Fund for the renewal of legal aid	3 400	3 430
Recoveries from third parties	1 323	162
Training partnership and special events organization	107	203
Judicial documents	30 924	32 107
Legal transactions	20 187	27 171
Miscellaneous	2	8_
	56 560	63 541
Less: Amounts entered in specific purpose accounts	00000	00011
Canada Investment Fund for the renewal of legal aid account	3 400	3 430
Training, partnership and special events organization account	107	203
	53 053	59 908
Interest		
Loans	258	796
Miscellaneous	25	
	283	796
Fines and forfeitures		
Deposits and bonds	82	127
Offences under the Highway Safety Code	30 424	40 503
Offences under the Criminal Code	7 923	7 223
Offences under miscellaneous legislation	16 075	21 107
Assistance for victims of criminal acts	12 660	11 478
Miscellaneous	8	8
	67 172	80 446
Recoveries		
Prior years' expenditures	1 057	2 133
Surplus - Special funds and agencies	1 236	561
	2 293	2 694
	122 801	143 844
Total own-source revenue	124 075	144 966

1 The decrease results from the temporary hiring of judges of the peace in 2005-2006 in order to offset the delay accumulated in processing files.

JUSTICE

BREAKDOWN OF REVENUE BY CATEGORY, SUBCATEGORY AND SUB-SUBCATEGORY (cont'd)

Fiscal year ended March 31, 2007

(in thousands of dollars)

	2007	2006
Government of Canada transfers		
Other programs		
Application of the Accord governing the Contraventions Act	461	455
Legal aid	22 750	22 776
Legal counsel to Native people	479	491
Québec family law measures	2 843	2 843
Miscellaneous	82	84
	26 615	26 649
Less: Amounts entered in specific purpose account		
Account for the application of the Accord governing the		
Contraventions Act	461	455
Total Government of Canada transfers	26 154	26 194
Total revenue	150 229	171 160

JUSTICE

BREAKDOWN OF AUTHORIZED APPROPRIATIONS, EXPENDITURE AND OTHER COSTS BY PROGRAM, ELEMENT AND SUPERCATEGORY Fiscal year ended March 31, 2007 (in thousands of dollars)

CHARGES Loans, investments, PROGRAMS AUTHORIZED advances & APPROPRIATIONS Expenditure REMUNERATION Elements others Fixed assets JUDICIAL ACTIVITY PROGRAM 1 Summary: page 1-26 1. Magistrature 2 291 190 2 101 1 684 Permanent¹ 120 614 120 614 106 518 2. Judiciary Ethics and Advanced Courses for Judges Permanent¹ 2 095 331 2 139 3. Support for Magistrature 27 073 750 26 323 24 517 4. Committee on Judges' Remuneration Permanent¹ 200 1 TOTAL 152 317 940 151 134 133 050 1 Courts of Justice Act, (R.S.Q., c. T-16).

PROGRAM 2

Summary: page 1-26

ADMINISTRATION OF JUSTICE

1. Administrative Support for Judicial Activity	79 255	30	319	78 902	52 662
Permanent ¹	2				
Permanent ²	13			13	
2. Legal and Legislative Affairs	34 586		3	34 583	32 552
3. Management, Planning and Organizational					
Services	131 119	1	5 171	125 947	26 781
Permanent ²	5 500			5 333	
Permanent ³	8 746			8 746	8 746
Permanent ⁴	28			28	
Not requiring appropriations				14 284	
4. Processing of Violations and Collection					
of Fines	10 574		1 477	9 097	6 610
5. Justice Integrated Information System	2 289		2 289		
TOTAL	272 112	31	9 259	276 933	127 351
1 Dublic Administration Act (D.C.O. o. A.C.O.I	\				

Public Administration Act, (R.S.Q., c. A-6.01).
 Financial Administration Act, (R.S.Q., c. A-6.001).

3 Courts of Justice Act, (R.S.Q., c. T-16).

4 Executive Power Act, (R.S.Q., c. E-18).

	DOUBTFUL				UNEXPE		TIONS
	ACCOUNTS		ALLOCATIONS				
	AND OTHER		TO A SPECIAL	DEBT	Suspension of		
OPERATING	PROVISIONS	TRANSFER	FUND	SERVICE	right to commit	Carry-overs	Other

The objective of this program is to allow the courts of various jurisdictions to exercise judiciary authority and jurisdictional functions associated with it, i.e. to grant judgment or promote resolution of litigation through judicial mediation. It includes activities associated with the rules of ethics that apply to the Bench, further training of judges, and necessary administrative support. The program also includes the committee responsible for evaluating the compensation, the retirement plan, and other employee benefits of judges of the Court of Québec, judges of the municipal courts, and presiding justices of the peace as well as formulating recommendations to the government.

417 14 096				
1 764				44
1 806				
1_	 	 	 	199
18 084	 	 	 	243

The objective of this program is to provide administrative support necessary for the operation of the courts of justice and promoting awareness of rights, to provide legal, legislative and regulatory support for all government activities.

23 451		1 465	1 324	4	2
13					2
2 031					
86 263	5 333	327	12 576		167
28 14 284					
2 487					
128 557	5 333	1 792	13 900	4	169

JUSTICE

(in thousands of dollars)

PROGRAMS Elements PROGRAM 3	AUTHORIZED APPROPRIATIONS	Loans, investments, advances & others ADMINISTRATIVE	CHARGES Fixed assets	Expenditure	REMUNERATION	
Summary: page 1-26						
 Contribution of the Ministère de la Justice 						
to the Tribunal administratif du Québec	9 774			9 617		
2. Conseil de la justice administrative	414			373	166	
TOTAL	10 188		=	9 990	166	
PROGRAM 4 Summary: page 1-20		ASSISTANCE TO PERSONS BROUGHT BEFORE THE COURTS				
1. Commission des services juridiques	130 762			125 428		
2. Fonds d'aide aux recours collectifs	719			695		
 Crime Victims Compensation Permanent ¹ 	79 728			79 728		
4. Act to promote good citizenship Permanent ²	882			846		
 Commission des droits de la personne et des droits de la jeunesse Not requiring appropriations 	14 449		221	13 755 188	10 702	

2 An Act to promote good citizenship, (R.S.Q., c. C-20).

	DOUBTFUL				UNEXPE		TIONS
	ACCOUNTS		ALLOCATIONS				
	AND OTHER		TO A SPECIAL	DEBT	Suspension of		
OPERATING	PROVISIONS	TRANSFER	FUND	SERVICE	right to commit	Carry-overs	Other

The objective of this program is to ensure the Department's share in the financing of the Tribunal administratif du Québec, whose function, in cases provided for by the Act respecting Administrative Justice, (R.S.Q., c. J-3), is to rule on proceedings instituted concerning decisions rendered by an administrative or decentralized authority. This program also includes the Conseil de la justice administrative, an agency concerned with professional ethics, intervening with respect to the members of the different administrative courts.

	9 6	17	157	
207			 38_	 3_
207	96	17	 195	 3

The objective of this program is to assure legal, financial and social assistance to persons with low incomes and who are economically disadvantaged and to children and families faced with social problems related to justice. It is also to ensure financial compensation to crime victims or to individuals injured as a result of an act of good citizenship. Assistance offered is in the form of legal aid, assistance for class actions, assistance for acts of good citizenship, and compensation to crime victims. Moreover, this program monitors respect for the Québec Charter of Human Rights and Freedoms through the Commission des droits de la personne et des droits de la jeunesse.

	5 334	125 428	
	24	695	
		69 745	9 983
36		705	141
456	17		3 053 188
402	 5 375	196 573	10.005
492	 5375	196.573	13 365

JUSTICE

(in thousands of dollars)

			CHARGES		
PROGRAMS Elements	AUTHORIZED APPROPRIATIONS	Loans, investments, advances & others	Fixed assets	Expenditure	REMUNERATION
PROGRAM 5 Summary: page 1-26		PROTECTION OR TO THE MINISTER	GANIZATIONS RE २	PORTING	
 Office de la protection du consommateur Not requiring appropriations 	7 685		44	7 437 63	5 630
TOTAL	7 685		44	7 500	5 630
PROGRAM 6 Summary: page 1-26		CRIMINAL AND P	ENAL PROSECUT	IONS	
 Director of Criminal and Penal Prosecutions Not requiring appropriations 	61 914		710	61 204 17	49 739
TOTAL	61 914		710	61 221	49 739
TOTAL FOR THE PORTFOLIO					
Voted Permanent Not requiring appropriations	512 904 217 852	31	11 174	495 462 217 404 14 552	211 043 115 595
TOTAL	730 756	31	11 174	727 418	326 638 ¹

1 Including 11 024 for 126 executives (deputy ministers, chief executive officers of agencies, managerial staff and personnel of equivalent standing).

	DOUBTFUL				UNEXPE		TIONS
	ACCOUNTS		ALLOCATIONS				
	AND OTHER		TO A SPECIAL	DEBT	Suspension of		
OPERATING	PROVISIONS	TRANSFER	FUND	SERVICE	right to commit	Carry-overs	Other

The objective of this program, which is managed by the Office de la protection du consommateur, is to ensure the protection of the rights of citizens in regard to the application of the Consumer Protection Act (R.S.Q., c. P-40.1).

1 807			200	4
63	 	 		 . <u></u>
1 870	 	 	200	 4

This program, which is managed by the Director of Criminal and Penal Prosecutions, allows this individual to act as plaintiff in criminal and penal matters.

11 465 17	 	 	 	
11 482	 	 	 	;

132 987 26 026	5 333	137 532 70 450	13 900	5 774	463 448
14 552					
173 565	5 333	207 982	13 900	5 774	911

JUSTICE

TRANSFERS - BY FINANCIAL ASSISTANCE CATEGORY AND CATEGORY OF BENEFICIARY

Fiscal year ended March 31, 2007

(in thousands of dollars)

	Authorized appropriations	Expenditure	
		ENTER	HSS
Program 2 - Administration of Justice			
Other	1 795	5	
Program 3 - Administrative Justice			
Contribution of the ministère de la Justice to the Tribunal administratif du Québec	9 774		
Program 4 - Assistance to Persons Brought before the Courts			
Acts of Good Citizenship	743		
Legal Aid	49 976		
Commission des services juridiques	80 786		
Fonds d'aide aux recours collectifs - Assistance for Recipients	298		
Fonds d'aide aux recours collectifs - Operation	420		
Crime Victims Compensation	69 745		
Total for Program 4	201 968		
Total Appropriations and Expenditures	213 537	5	

ENTER - Enterprises

HSS - Health and social services EDUC - School boards and educational institutions

MUNI - Municipalities

NPO - Non-profit organizations IND - Individuals

GEA - Government enterprises and agencies

EDUC	MUNI	NPO	IND	GEA	2007	2006
16	279	1 492			1 792	1 758
				9 617	9 617	10 469
			705		705	689
			46 653		46 653	46 662
				78 775	78 775	88 096
			298		298	298
				397	397	416
			69 745		69 745	65 556
			117 401	79 172	196 573	201 717
16	279	1 492	117 401	88 789	207 982	213 944

JUSTICE

TRANSFER EXPENDITURE ALLOTMENT BY EXPENDITURE CATEGORY Fiscal year ended March 31, 2007 (in thousands of dollars)

	Authorized appropriations	2007	2006
Remuneration	120 640	117 160	128 282
Operating	17 792	17 769	16 834
Capital	2 524	513	527
Support	72 581	72 540	68 301
TOTAL FOR THE PORTFOLIO	213 537	207 982	213 944

ALLOCATIONS TO A SPECIAL FUND ALLOTMENT BY EXPENDITURE CATEGORY Fiscal year ended March 31, 2007

(in thousands of dollars)

	Authorized appropriations	2007	2006
Remuneration	260	260	449
Operating	1 064	1 064	359
Support	12 576	12 576	10 528
TOTAL FOR THE PORTFOLIO	13 900	13 900	11 336

RELATIONS INTERNATIONALES

BREAKDOWN OF REVENUE BY CATEGORY, SUBCATEGORY AND SUB-SUBCATEGORY

Fiscal year ended March 31, 2007

(in thousands of dollars)

	2007	2006
Miscellaneous revenue		
Sales of goods and services Training, partnership and special events organization Miscellaneous	564	1 335 3_
	564	1 338
Less: Amounts entered in specific purpose account Training, partnership and special events organization account	564	1 335
Recoveries Prior years' expenditures Miscellaneous	93 22	<u>3</u> 77 7
Prior years' expenditures	93	77
Prior years' expenditures	93 115	77 7 84
Prior years' expenditures	93 2 115	77 7 84

RELATIONS INTERNATIONALES

BREAKDOWN OF AUTHORIZED APPROPRIATIONS, EXPENDITURE AND OTHER COSTS BY PROGRAM, ELEMENT AND SUPERCATEGORY Fiscal year ended March 31, 2007

(in thousands of dollars)

			CHARGES		
PROGRAMS Elements	AUTHORIZED APPROPRIATIONS	Loans, investments, advances & others	Fixed assets	Expenditure	REMUNERATION
PROGRAM 1 Summary: page 1-18		INTERNATIONAL	AFFAIRS		
 Management, Analysis and Policies Permanent ¹ 	13 079 543	3 3		13 076 540	6 519
 Representation Abroad Not requiring appropriations 	65 268	149	23 409	41 710 1 098	26 453
3. Bilateral Relations and Francophonie	25 964	4		25 960	5 645
 Protocol, Events and Department Services Not requiring appropriations 	20 255	28	1 874	18 353 972	10 022
TOTAL 1 Executive Power Act, (R.S.Q., c. E-18).	125 109	187	25 283	101 709	48 639
TOTAL FOR THE PORTFOLIO					
Voted Permanent Not requiring appropriations	124 566 543	184 3	25 283	99 099 540 2 070	48 639
TOTAL	125 109	187	25 283	101 709	48 639 ¹

1 Including 7 944 for 78 executives (deputy ministers, chief executive officers of agencies, managerial staff and personnel of equivalent standing).

	DOUBTFUL				UNEXPE	NDED APPROPRI	ATIONS
	ACCOUNTS		ALLOCATIONS				
	AND OTHER		TO A SPECIAL	DEBT	Suspension of		
OPERATING	PROVISIONS	TRANSFER	FUND	SERVICE	right to commit	Carry-overs	Other

The objective of this program is to plan, organize and direct the Québec government's action in other countries as well as that of its departments and agencies.

1 028	5 529			
540				
15 257				
1 098				
1 944	18 371			
8 281	50			
972		 	 	
29 120	23 950			

26 510	23 950			
540				
2 070	 	 	 	
29 120	 23 950	 	 	

RELATIONS INTERNATIONALES

TRANSFERS - BY FINANCIAL ASSISTANCE CATEGORY AND CATEGORY OF BENEFICIARY

Fiscal year ended March 31, 2007

(in thousands of dollars)

	Authorized appropriations	Expenditure	
		ENTER	HSS
Program 1 - International Affairs			
Francophonie	7 366	55	
Youth Agencies	2 866		
Office Québec-Amériques pour la jeunesse	2 000		
Cooperation Programs	1 729	31	48
Québec sans frontières and other	3 616		
Support for the Establishment of International Organizations	3 723		
Subsidies for Bilateral Affairs	794	43	
Other	1 856		
Total for Program 1	23 950	129	48
Total Appropriations and Expenditures	23 950	129	48

ENTER - Enterprises

HSS - Health and social services

EDUC - School boards and educational institutions

MUNI - Municipalities

NPO - Non-profit organizations

IND - Individuals GEA - Government enterprises and agencies

EDUC	MUNI	NPO	IND	GEA	2007	2006
13		7 275	8	15	7 366	9 428
		2 866		2 000	2 866 2 000	2 866 2 000
645		500	432	73	1 729	1 569
		3 616			3 616	3 424
		3 723			3 723	3 469
150		398	203		794	843
967		518	371		1 856	1 800
1 775		18 896	1 014	2 088	23 950	25 399
1 775		18 896	1 014	2 088	23 950	25 399

RELATIONS INTERNATIONALES

TRANSFER EXPENDITURE ALLOTMENT BY EXPENDITURE CATEGORY Fiscal year ended March 31, 2007 (in thousands of dollars)

	Authorized appropriations	2007_	2006
Support	23 950	23 950	25 399
TOTAL FOR THE PORTFOLIO	23 950	23 950	25 399

ALLOCATIONS TO A SPECIAL FUND ALLOTMENT BY EXPENDITURE CATEGORY Fiscal year ended March 31, 2007 (in thousands of dollars)

	Authorized appropriations	2007	2006
Remuneration			238
Operating			8 942
Capital			1 008
Interest			562
TOTAL FOR THE PORTFOLIO			10 750

BREAKDOWN OF REVENUE BY CATEGORY, SUBCATEGORY AND SUB-SUBCATEGORY

Fiscal year ended March 31, 2007

(in thousands of dollars)

Duties and permits Forest resources Logging - Domestic use	201 698 258 069 ¹ 1 545	211
	698 258 069 ¹	211
Logging - Domestic use	698 258 069 ¹	211
	258 069 ¹	
Wood processing plants	258 069	711
Forest management permits - Supply of timber from public forests	1 545	388 400
Sugar bushes	1 0 - 0	1 567
Permits - Public utility work	175	214
Permits - Mining operations	87	106
Permits - Wildlife and recreation management	90	76
Other duties related to forest management	23	62
Regular sylvicultural treatments	(145 747)	(152 336)
Forest resource development		, , , , , , , , , , , , , , , , , , ,
program	(6 261)	(8 874)
Contributions to SOPFIM-SOPFEU	(15 935)	(16 936)
Special plans - recovery and production	(33 106)	(27 021)
Transfer to Forestry Fund	(57 006) ²	
Miscellaneous	5	37
	2 838	57 317
Mining resources		
Mining operations	35 575	42 788
Mining concessions	12 379	6 412
Mining lease operations	1 410	1 463
Search for an aquifer	180	145
Exploration		154
Processing - Sand, gravel and other	2 716	1 942
Miscellaneous	37	47
	52 297	52 951
Water resources		
Hydroelectric power	9 908	13 452
Electric power produced	63 535	61 715
Water supply	1 653	1 539
	75 096	76 706
Other		
Exploration for petroleum and natural gas	645	534
Operating leases for underground reservoir	64	66
Licence for the use of high-risk petroleum equipment	1 832	1 798
Hunting, fishing and trapping permits	27 660	26 167
Commercial and private permits	284	239
Fees for commercial operations	1 295	1 270
Miscellaneous	65	32
	31 845	30 106
	162 076	217 080

1

The variation is due to the decrease in the lumber volume invoiced and the drop in the average price of lumber. The variation is due to the decrease in revenues from permits for intervention – timber supply on public-domain lands. Consequently, Forestry 2 Fund operations financing was offset by an increase in expenses of allocating to a special fund.

BREAKDOWN OF REVENUE BY CATEGORY, SUBCATEGORY AND SUB-SUBCATEGORY (cont'd)

Fiscal year ended March 31, 2007

(in	thousands	of	dollars)

	2007	2006
Miscellaneous revenue		
Sales of goods and services		
Forms and documents	211	158
Wood	264	26
Public land	1 341	2 755
Rental of land for the development of hydroelectric power	165	120
Fees for the sale and rental of land	510	444
Rental and concessions	9 942	9 681
Registry of transfers	101	129
Registration fees for draws	246	93
Gains on sale immoveables	369	204
Training, partnership and special events organization	1 983	851
Mining site protection, safety, redevelopment and restoration		
financing measures	(13)	11
Miscellaneous	92	126
	15 211	14 598
Less: Amounts entered in specific purpose accounts		
Training, partnership and special events organization account Account for mining site protection, safety, redevelopment and	1 983	851
restoration financing measures	(13)	11
	13 241	13 736
Interest		
Other revenues receivable	1 279	839
Duties on profits from mining operations	19	125
Payment of hydraulic royalties	1 046	789
Miscellaneous	47	25
	2 391	1 778
Fines and forfeitures		
Offences under wildlife and park - laws and regulations		189
Offences under the Forest Act	258	187
Miscellaneous	78	42
	336	418
Recoveries		
Prior years' expenditures	607	(3 922)
Prior years' subsidies	34 112	
	34 719	(3 036)
	50 687	12 896
Total own-source revenue	212 763	229 976

3 The increase is due primarily to the recovery of unused amounts of a subsidy.

BREAKDOWN OF REVENUE BY CATEGORY, SUBCATEGORY AND SUB-SUBCATEGORY (cont'd)

Fiscal year ended March 31, 2007

(in thousands of dollars)

	2007	2006
Government of Canada transfers		
Other programs Cooperative mining project with Bolivia	407	481
Less: Amounts entered in specific purpose account Account for the cooperative mining project with Bolivia	407	481
Total Government of Canada transfers		
Total revenue	212 763	229 976

RESSOURCES NATURELLES ET FAUNE

BREAKDOWN OF AUTHORIZED APPROPRIATIONS, EXPENDITURE AND OTHER COSTS BY PROGRAM, ELEMENT AND SUPERCATEGORY Fiscal year ended March 31, 2007

(in thousands of dollars)

PROGRAMS Elements	AUTHORIZED APPROPRIATIONS	Loans, investments, advances & others	Fixed assets	Expenditure	REMUNERATION
PROGRAM 1 Summary: page 1-18		MANAGEMENT O	DLIFE		
 Knowledge and Administration of Territory Permanent ¹ Not requiring appropriations 	21 895 4		1 951	19 944 4 1 468	15 035
 Administration of Forestry Resources Permanent¹ Permanent² 	225 532 4 799 12 370			225 532 4 799 12 370	
 Protection and Development of Wildlife Resources Permanent ¹ Permanent ³ Not requiring appropriations 	92 196 75 159	1	11 003	81 192 4 657	51 795
 Development and Management of Energy Mineral Resources Permanent ¹ Not requiring appropriations 	and 55 947 737		810	55 137 737 2 988	18 633
 Department Management and Management Permanent ³ Permanent⁴ Not requiring appropriations 	nt Service 51 839 3 10	11	8 435	43 393 10 5 879	17 079
 Forestry Financing Permanent ⁵ 	1 380 20			1 380 20	
 Forester-in-Chief Not requiring appropriations 	3 680		496	3 184 61	2 028
 Financial Administration Act, (R.S.Q., c. A- Forest Act, (R.S.Q., c. F-4.1). Public Administration Act, (R.S.Q., c. A-6.0) Executive Power Act, (R.S.Q., c. E-18). Forestry Credit Act, (R.S.Q., c. C-78). 		12	22 695	462 755	104 570

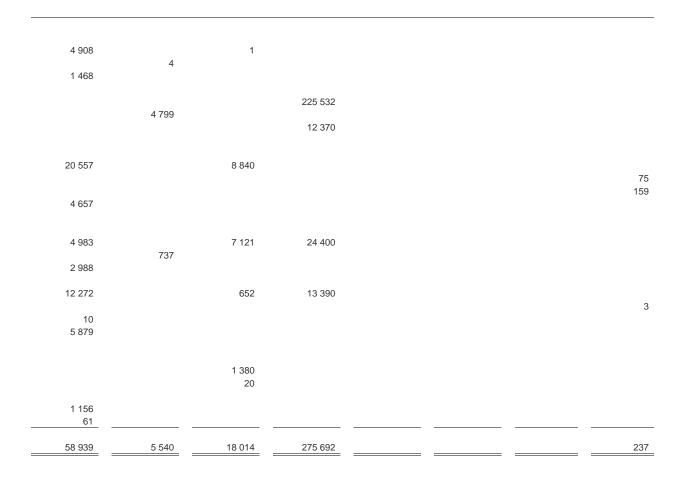
TOTAL FOR THE PORTFOLIO

Voted Permanent Not requiring appropriations	452 469 18 177	12	22 695	429 762 17 940 15 053	104 570
TOTAL	470 646	12	22 695	462 755	104 570 ¹

1 Including 13 366 for 165 executives (deputy ministers, chief executive officers of agencies, managerial staff and personnel of equivalent standing).

	DOUBTFUL				UNEXPE	NDED APPROPRI	ATIONS
	ACCOUNTS		ALLOCATIONS				
	AND OTHER		TO A SPECIAL	DEBT	Suspension of		
OPERATING	PROVISIONS	TRANSFER	FUND	SERVICE	right to commit	Carry-overs	Other

The objective of this program is to assure the development, protection, understanding and improvement of Québec territory as well as wildlife, forestry, mineral and energy resources within a context of sustainable development and integrated management.



43 876		17 994	263 322		
10	5 540	20	12 370		237
15 053				 	
58 939	5 540	18 014	275 692	 	 237

TRANSFERS - BY FINANCIAL ASSISTANCE CATEGORY AND CATEGORY OF BENEFICIARY

Fiscal year ended March 31, 2007

(in thousands of dollars)

	Authorized appropriations	Expenditure	
		ENTER	HSS
Program 1 - Management of Natural Resources and Wildlife			
Agence de l'efficacité énergétique	2 079		
Assistance for Research and Development	13		
Assistance for Mineral Exploration	1 736		
Assistance to the Mining Industry	679	70	
Consortium de recherche minérale (COREM)	1 000		
Power Line Burial	565		
Extension of the Gas Network	1 155	1 155	
Forestry Loans	1 400	1 400	
Support in Native Communities	8 554	376	
Other	833		
Total for Program 1	18 014	3 001	
Total Appropriations and Expenditures	18 014	3 001	

ENTER - Enterprises HSS - Health and social services

EDUC - School boards and educational institutions

MUNI - Municipalities NPO - Non-profit organizations

IND - Individuals

GEA - Government enterprises and agencies

EDUC	MUNI	NPO	IND	GEA	2007	2006
				2 079	2 079	2 094
13					13	788
				1 736	1 736	3 252
160	69	251		129	679	398
		1 000			1 000	1 000
	565				565	275
					1 155	1 155
					1 400	1 400
	6 579	1 571	28		8 554	8 877
		832	1		833	597
173	7 213	3 654	29	3 944	18 014	19 836
173	7 213	3 654	29	3 944	18 014	19 836

RESSOURCES NATURELLES ET FAUNE

TRANSFER EXPENDITURE ALLOTMENT BY EXPENDITURE CATEGORY Fiscal year ended March 31, 2007 (in thousands of dollars)

	Authorized	2007	2006
Remuneration	2 039	2 039	2 069
Capital	1 454	1 454	1 228
Interest	4 856	4 856	4 182
Support	9 665	9 665	12 357
TOTAL FOR THE PORTFOLIO	18 014	18 014	19 836

ALLOCATIONS TO A SPECIAL FUND ALLOTMENT BY EXPENDITURE CATEGORY Fiscal year ended March 31, 2007

(in thousands of dollars)

	Authorized appropriations	2007	2006
Remuneration	92 689	92 689	73 616
Operating	83 748	83 748	85 017
Capital	12 400	12 400	12 400
Interest	12 800	12 800	12 000
Support	74 055	74 055	37 653
TOTAL FOR THE PORTFOLIO	275 692	275 692	220 686

REVENU

BREAKDOWN OF REVENUE BY CATEGORY, SUBCATEGORY AND SUB-SUBCATEGORY

Fiscal year ended March 31, 2007

(in thousand	s of dollars)	
un unousanu	S UI UUIIAISI	

	2007	2006
Income and property taxes		
Personal income tax	18 479 722	¹ 16 449 740
Corporate tax	4 779 027	4 786 461
Succession tax		(90)
	23 258 749	21 236 111
Consumption taxes		
Sales	9 872 935	9 614 140
Fuel	1 678 099	1 657 350
Tobacco	678 439	² 751 591
Alcoholic beverages	421 542	414 453
	12 651 015	12 437 534
Duties and permits		
Alcoholic beverages		
Retail beer sales	(163)	(2)
Miscellaneous		
	(163)	10
Forest resources		
Profits from forestry operations	2 189	³ 21 324
Other		
Fees - Public files	4 427	4 730
Creation of and amendments to corporations	10 854	10 393
Legal of enterprises advertising	29 754	34 431
Registration of tax shelters and flowthrough shares	360	350
International and interprovincial carriers	766	770
Miscellaneous	29	56
	46 190	50 730
	48 216	72 064
Miscellaneous revenue		
Sales of goods and services		
Photocopies of documents	201	171
Collection charges	613	(323) 4 12.802
Collection of contributions for the Québec Pension Plan	20 100	13 603
Recoveries from third parties	124	125
Judicial documents	197 135	145 134
Advance rulings Administration of the Goods and Services Tax	127 470	124 664
Miscellaneous	29	23
	154 929	138 742
Less: Amounts entered in specific purpose account		
Administration of the Goods and Services Tax account	127 470	124 664
	27 459	14 078

1 The increase is due primarily to the growth in economic.

The decrease is due primarily to the growth in contentio.
 The decrease is due primarily to a decrease in tobacco product consumption.
 The variation is due primarily to the decrease in forest sector activities.

4 The increase is due primarily to adjustments to the agreement with the Régie des rentes du Québec.

BREAKDOWN OF REVENUE BY CATEGORY, SUBCATEGORY AND SUB-SUBCATEGORY (cont'd)

Fiscal year ended March 31, 2007

	2007	2006
Miscellaneous revenue (cont'd)		
Interest		
Personal income tax receivable	224 351	170 543
Corporate tax receivable	159 413	158 944
Sales tax collectable	82 679	58 802
Fuel tax collectable	(796)	(316)
Tobacco tax collectable	4 740	650
Other revenues receivable	1 125	(643)
Miscellaneous	(1)	
	471 511	387 980
Fines and forfeitures		
Legal deposits	629	(34)
Penalties	214 032	209 576
Charges - Cheques without sufficient funds	1 879	2 388
Offences under fiscal laws	1 279	810
Miscellaneous	11	5
	217 830	212 745
Recoveries		
Prior years' expenditures	1 510	462
Unclaimed property filed with the State	7 849	25 006
	9 359	25 468
	726 159	640 271
Total own-source revenue	36 684 139	34 385 980
Total revenue	36 684 139	34 385 980

Notes

	2007	2006
The following refunds were subtracted from revenue:		
Personal income tax	6 038 212	5 957 709
Corporate tax	2 073 289	1 637 290
Sales	5 446 662	5 175 060
Fuel	87 303	83 551
Tobacco	18 966	41 070
Profits from forestry operations	11 026	1 339
Miscellaneous	164	444

2-166 **REVENU**

BREAKDOWN OF AUTHORIZED APPROPRIATIONS, EXPENDITURE AND OTHER COSTS BY PROGRAM, ELEMENT AND SUPERCATEGORY Fiscal year ended March 31, 2007

(in thousands of dollars)

			CHARGES			
PROGRAMS Elements	AUTHORIZED APPROPRIATIONS	Loans, investments, advances & others	Fixed assets	Expenditure	REMUNERATION	
PROGRAM 1 Summary: page 1-26		TAX ADMINISTRATION				
1. Regional operations	131 122	14	22	130 791	127 534	
	131 122	14	22	130 791	127 554	
2. Concentrated operations	51 755	26	920	47 551	39 142	
Permanent ¹	35 215			35 215		
3. Information Technologies	62 151		8	59 270	30 457	
4. Administration and Support	124 616		3 083	105 813	41 329	
Permanent ²	9			9		
Permanent ³	32					
Not requiring appropriations				500		
5. Tax Collection	34 495			34 495		
Permanent ⁴	610 776	63 059 ⁶		547 717		
6. Alimony and Support Payments	37 881			37 435		
7. Research and development to counter						
tax evasion	66 703	7		66 479	51 858	
8. Provisional Administration of						
Unclaimed Assets	1 171					
Permanent ⁵	6 863		2	6 861	4 305	
TOTAL	1 162 789	63 106	4 035	1 072 136	294 625	
10 TAL	1 102 709	03 100	4 033	1012130	234 023	

1 Act respecting the Ministère du Revenu, (R.S.Q., c. M-31) (Interest and refunds).

2 Executive Power Act, (R.S.Q., c. E-18).

3 Public Administration Act, (R.S.Q., c. A-6.01).


4 Financial Administration Act, (R.S.Q., c. A-6.001).

5 The Public Curator Act, (R.S.Q., c. C-81).

6 Amount posted to the net debt as part of the 2006-2007 accouting reform.

	DOUBTFUL				UNEXPE		ATIONS
	ACCOUNTS		ALLOCATIONS				
	AND OTHER		TO A SPECIAL	DEBT	Suspension of		
OPERATING	PROVISIONS	TRANSFER	FUND	SERVICE	right to commit	Carry-overs	Other

The objective of this program is to collect taxes and administer social programs of a fiscal nature, as well as any other collection program assigned to it by the government. It is also to manage unclaimed property and return it to those having the right to it or to the government.



REVENU

Fiscal year ended March 31, 2007

(in thousands of dollars)

PROGRAMS Elements	AUTHORIZED APPROPRIATIONS	Loans, investments, advances & others	CHARGES Fixed assets	Expenditure	REMUNERATION
PROGRAM 2 Summary: page 1-26					
 Enterprise Registrar Permanent ¹ Not requiring appropriations 	20 104 3		144	12 958 3 565	9 890
TOTAL 1 Financial Administration Act, (R.S.Q., c. A-6.001).	20 107		144	13 526	9 890
TOTAL FOR THE PORTFOLIO					
Voted Permanent Not requiring appropriations	529 998 652 898	47 63 059	4 177 2	494 792 589 805 1 065	300 210 4 305
TOTAL	1 182 896	63 106	4 179	1 085 662	304 515

1 Including 33 884 for 387 executives (deputy ministers, chief executive officers of agencies, managerial staff and personnel of equivalent standing).

	DOUBTFUL		UNEXPENDED APPROPRIATIONS			ATIONS	
	ACCOUNTS		ALLOCATIONS				
	AND OTHER		TO A SPECIAL	DEBT	Suspension of		
OPERATING	PROVISIONS	TRANSFER	FUND	SERVICE	right to commit	Carry-overs	Other

The objective of this program is the administration of a government registry of proprietorships, corporations and moral persons.

3 068	3			436	6 566
565		 	 		
3 633	3	 	 	436	6 566

79 697 37 260 1 065	547 720	123	114 762 520	15 145	4 747	11 090 32
118 022	547 720	123	115 282	15 145	4 747	11 122

REVENU

TRANSFERS - BY FINANCIAL ASSISTANCE CATEGORY AND CATEGORY OF BENEFICIARY

Fiscal year ended March 31, 2007 (in thousands of dollars)

	Authorized appropriations	Expenditure	
		ENTER	HSS
Program 1 - Tax Administration Subsidies to Organizations	124		
Total Appropriations and Expenditures	124		

ENTER - Enterprises

HSS - Health and social services EDUC - School boards and educational institutions

MUNI - Municipalities

NPO - Non-profit organizations IND - Individuals

GEA - Government enterprises and agencies

EDUC	MUNI	NPO	IND	GEA	2007	2006
		123			123	124
		123			123	124

REVENU

2-172

TRANSFER EXPENDITURE ALLOTMENT BY EXPENDITURE CATEGORY Fiscal year ended March 31, 2007 (in thousands of dollars)

	Authorized	2007	2006
Support	124	123	124
TOTAL FOR THE PORTFOLIO	124	123	124

ALLOCATIONS TO A SPECIAL FUND ALLOTMENT BY EXPENDITURE CATEGORY Fiscal year ended March 31, 2007 (in thousands of dollars)

	Authorized appropriations	2007	2006
Remuneration	53 134	52 284	57 099
Operating	20 292	19 951	20 201
Capital	41 170	40 446	27 439
Interest	2 698	2 601	4 773
TOTAL FOR THE PORTFOLIO	117 294	115 282	109 512

BREAKDOWN OF REVENUE BY CATEGORY, SUBCATEGORY AND SUB-SUBCATEGORY

Fiscal year ended March 31, 2007

(in thousands of dollars)

	2007	2006
Duties and permits		
Other		
Private hospitals and other institutions	1 580	1 549
Miscellaneous revenue		
Sales of goods and services		
Third party liability insurance - Internal	6 631	3 953
Third party liability insurance - External	1 119	753
Hospitalization insurance - Foreigners	168	121
Third party liability insurance - Fonds d'assurance automobile du Québec	88 654	88 654
Training, partnership and special events organization	629	1 248
Implementation of the health and social services network		
automation plan	1 493	1 273
Financing of services to less autonomous		
seniors	30 000	30 000
Financing of the assistance program for pathological gamblers	22 000	22 000
Miscellaneous	20	21
	150 714	148 023
Less: Amounts entered in specific purpose accounts		
Training, partnership and special events organization account Account for the implementation of the health and social services	629	1 248
network automation plan	1 493	1 273
Account for the financing of services to less autonomous		
seniors	30 000	30 000
Account for the financing of the assistance program for pathological gamblers	22 000	22 000
	96 592	93 502
Recoveries		
Prior years' expenditures	1 957	230
Prior years' subsidies	436	(95)
	2 393	135
	98 985	93 637
Total own-source revenue	100 565	95 186
Government of Canada transfers		
Canadian health and social programs transfer		
Adaptation of primary health care	9 738	36 644
Other programs		
Young Offenders Act	36 783	38 738
Handicapped persons' participation in the labour force	45 893	45 893
Treatment and rehabilitation services	(5 500)	3 071
Services to persons infected with Hepatitis C virus		2 016
	77 176	89 718
Total Government of Canada transfers	86 914	126 362
Total revenue	187 479	221 548

1 The decrease is due to the end of the agreement with the federal government.

SANTÉ ET SERVICES SOCIAUX

BREAKDOWN OF AUTHORIZED APPROPRIATIONS, EXPENDITURE AND OTHER COSTS BY PROGRAM, ELEMENT AND SUPERCATEGORY Fiscal year ended March 31, 2007 (in thousands of dollars)

CHARGES Loans, investments, PROGRAMS AUTHORIZED advances & APPROPRIATIONS Expenditure REMUNERATION Elements others Fixed assets PROGRAM 1 NATIONAL OPERATIONS Summary: page 1-12 1. Administration and Departmental 95 026 2 1 228 93 796 48 707 Management Permanent¹ 41 41 Not requiring appropriations 1 411 2. Advisory Bodies 5 498 5 498 2 835 3. National Activities 186 654 186 654 Permanent² 152 418 TOTAL 287 637 2 1 228 287 552 51 542 Executive Power Act, (R.S.Q., c. E-18). 1 Public Health Protection Act, (R.S.Q., c. P-35). 2

PROGRAM 2

Summary: page 1-12

1.	Health and Social Services		
	Agencies	91 376	91 376
2.	Health and Social Services		
	Establishments	10 700 385	10 919 242
	Permanent ¹	2 665 500 °	2 526 270 °
3.	Community Organizations and Other		
	Organizations	364 259	364 259
4.	Related Activities	1 301 775	1 301 775
	Permanent ²	610 271	610 271
	Permanent ³	88 792	88 792
5.	Debt Service	581 138	581 138
6.	Provision to increase, with the approval of the Conseil du trésor, any appropriation for the funding of pay equity		
то	TAL	16 403 496	16 483 123

REGIONAL OPERATIONS

1 Act respecting the Régie de l'assurance maladie du Québec, (R.S.Q., c. R-5).

2 Act respecting the Government and Public Employees Retirement Plan, (R.S.Q., c. R-10).

3 Act respecting the Pension Plan of Management Personnel, (R.S.Q., c. R-12.1).

a Including 2 665 500 representing the portion, attributed to the Ministère de la Santé et des Services sociaux, of projected contributions from employers and individuals to the Health Services Fund for an expenditure of 2 526 270.

	DOUBTFUL				UNEXPE	NDED APPROPRI	ATIONS
	ACCOUNTS		ALLOCATIONS				
	AND OTHER		TO A SPECIAL	DEBT	Suspension of		
OPERATING	PROVISIONS	TRANSFER	FUND	SERVICE	right to commit	Carry-overs	Other

This program provides the Department and its advisory bodies with the resources and services necessary to establish, implement and monitor their health and social services programs. It also enables the general public to voice its needs, it ensures national coordination of the development and delivery of health and social services, and it funds national projects.

45 089				
41				
1 411				
2 563	100			
5 534	181 120			
	152	 	 	266
54 638	181 372	 	 	266

This program provides public services that meet the objectives defined in the policy on health and well-being with regard to social adaptation, physical and mental health, public health and social integration.

	91 376			
	10 919 242 2 526 270			(218 857) 139 230
	364 259			
20 771	1 281 004 610 271 88 792			
	581 138			
20 771	 16 462 352	 	 	(79 627)

SANTÉ ET SERVICES SOCIAUX

(in thousands of dollars)

			CHARGES			
PROGRAMS Elements	AUTHORIZED APPROPRIATIONS	Loans, investments, advances & others	Fixed assets	Expenditure	REMUNERATION	
PROGRAM 3 Summary: page 1-12	OFFICE DES PERSONNES HANDICAPÉES DU QUÉBEC					
 Administration and support for the integration of handicapped persons Not requiring appropriations 	11 815		32	11 536 117	8 102	
TOTAL	11 815		32	11 653	8 102	
PROGRAM 4		RÉGIE DE L'ASSU	IRANCE MALADIE	DU QUÉBEC		
Summary: page 1-12						
Summary: page 1-12	3 353 954			3 353 954		
Summary: page 1-12 1. Medical Care Permanent ¹	3 353 954 34 752			3 353 954 33 940		
Summary: page 1-12 1. Medical Care Permanent ¹ 2. Optometric Care Permanent ¹						
Summary: page 1-12 I. Medical Care Permanent ¹ 2. Optometric Care Permanent ¹ 3. Dental Care Permanent ¹	34 752			33 940		
Summary: page 1-12 1. Medical Care Permanent ¹ 2. Optometric Care Permanent ¹ 3. Dental Care Permanent ¹ 4. Pharmaceutical Services and Drugs Permanent ¹	34 752 107 609			33 940 92 597		
 Summary: page 1-12 Medical Care Permanent ¹ Optometric Care Permanent ¹ Dental Care Permanent ¹ Pharmaceutical Services and Drugs Permanent ¹ Other Services 	34 752 107 609 1 945 587			33 940 92 597 1 945 587		

1 Act respecting the Régie de l'assurance maladie du Québec, (R.S.Q., c. R-5).

a Including 2 665 500 representing the portion, attributed to the Régie de l'assurance maladie du Québec, of projected contributions from employers and individuals to the Health Services Fund for expenditures of 2 526 270 and the projected contribution of 2 873 110 of the Consolidated Revenue Fund for an expenditure of 3 143 907.

TOTAL FOR THE PORTFOLIO

Voted Permanent	13 337 926 9 051 023	2	1 260	13 555 274 8 895 703	59 644
Not requiring appropriations				1 528	
	22 388 949	2	1 260	22 452 505	59 644 ¹

1 Including 7 589 for 78 executives (deputy ministers, chief executive officers of agencies, managerial staff and personnel of equivalent standing).

2-176

	DOUBTFUL				UNEXPENDED APPROPRIATIONS		
OPERATING	ACCOUNTS AND OTHER PROVISIONS	TRANSFER	ALLOCATIONS TO A SPECIAL FUND	DEBT SERVICE	Suspension of right to commit	Carry-overs	Other
The objective of	this program is to e	nsure the rights	of handicapped pers	ons.			
2 540		894				247	
117							

The objective of this program is to defray the cost of insured services under the health insurance, health assistance, and drug insurance plans and the associated administrative expenses.

=

= =

894

=

=

2 657

3 353 954			
33 940			812
92 597			15 012
1 945 587			
145 834			
98 265	 	 	
5 670 177	 	 	15 824

76 497 41 1 528	13 419 133 8 895 662		247	(218 857) 155 320
78 066	 22 314 795	 	 247	(63 537)

247

- -

SANTÉ ET SERVICES SOCIAUX

TRANSFERS - BY FINANCIAL ASSISTANCE CATEGORY AND CATEGORY OF BENEFICIARY

Fiscal year ended March 31, 2007

(in thousands of dollars)

appropriations Experimente Program 1 - National Operations 1 425 1 338 Intervention Program - Hepatitis C 1 425 1 338 Hesphal Services Outside Québec 0 197 2 740 Other 60 197 2 740 Total for Program 1 181 638 4078 Program 2 - Regional Operations 60 236 59 790 Purchuse of Vacones and Bioglical Products 81 675 59 790 Proteite of Vacones and Bioglical Products 81 675 60 236 20 675 Purbus Institutions 12 789 835 ' 12 874 413 807 753 145 970 Public Institutions 14 5970 145 970 145 970 145 970 Community Organizations 64 259 610 271 610 271 87 72 Rent - Network Establishments 12 86 429 88 792 88 792 88 792 88 792 88 792 88 792 88 792 88 792 88 792 88 792 88 792 88 792 88 792 88 792 88 792 88 792 88 792 88 792 88 792 88 79		Authorized	Evenediture	
Program 1 - National Operations Intervention Program 1 - Hepatitis C Hospital Services Outside Ouebec Other 1 425 1 338 1 338 Other 60 197 2 740 Total for Program 1 181 638 4 078 Program 2 - Regional Operations Purchase of Vaccines and Biological Products Financial Assistance to Handicapped Persons for Various Special Needs Operations 60 236 59 790 Purchase of Vaccines and Biological Products Financial Assistance to Handicapped Persons for Various Special Needs Operations 91 376 20 675 Public Health Directorates 91 376 20 675 12 783 385 12 773 33 Rent - Network Establishments 14 9 970 14 9 970 14 9 970 Community Organizations 364 259 60 0271 610 271 Financial Exemption Program for Home Assistance Services 47 859 610 271 Government and Public Employees Retirement Plan 610 271 610 271 Persion Plan diverse 138 3619 138 3619 138 3619 Deta Services 27 863 133 581 138 581 138 Blood System 270 618 200 154 15 469 487 Other 16 322 725 200 154 15 469 487 Program 3 894		appropriations	Expenditure	
Intervention Progam 11338Hospital Services Outside Québec120 016Other60 197Total for Program 1181 638Program 2 - Regional OperationsPurchase Of Vaccines and Biological ProductsPurchase Of Vaccines and Biological ProductsPubic Health DirectoratesPubic InstitutionsPubic InstitutionsRett - Network Establishments12 798 386Pinancial Assistance ServicesPrimate InstitutionsRett - Network Establishments14 5870Community OrganizationsPinancial Exervices Retirement Plan610 271Government and Public Employees Retirement PlanBiolod System270 618271 853200 154Total for Program 2Poigarin 3Program 3Program 3Program 3Program 4Program 4Stellad CareOptor Program 4Stellad CareOptor Program 4Stellad CareOptor Program 4Stellad ServicesStellad ServicesStellad ServicesProgram 3Program 4Stellad Dire Administration of the Health Insuranceand Prescription Drug Insuranceand Prescription Drug Insurance </td <td></td> <td>-</td> <td>ENTER</td> <td>HSS</td>		-	ENTER	HSS
Hospital Sarvices Outside Québec 120 016 Other 60 197 Total for Program 1 181 638 Program 2 - Regional Operations 60 236 Purchase of Vaccines and Biological Products 60 236 Financial Assistance to Handicapped Persons for Various Special Needs 61 75 Operations 91 375 Health and Social Services Agencies 91 375 Public Health Directorates 68 260 20 000 20 675 Private Institutions 12 7783 385 ⁻¹ 12 7783 385 ⁻¹ 12 874373 Rent - Network Establishments 145 970 Community Organizations 364 259 Financial Exemption Program for Home Assistance Services 47 859 Government and Public Emptyleves Retirement Plan 610 271 Bestores 128 610 128 510 Francial Exemption of Interns and Residents 138 619 138 619 Blood System 270 813 200 154 12 869 487 Other 163 42725 200 154 12 469 488 Arbulance Services 138 619 138 619 Dett Service 138 448 249 848 Arbulance Services 16 382 725 200 154 15 469 487 Program 3 - Office des personnes handicapées du Québec 1	Program 1 - National Operations			
Other60 1972 740Total for Program 1181 6384078Program 2 - Regional Operations60 23659 790Financial Assistance to Handicapped Persons for Various Special Needs61 23659 790Financial Assistance to Handicapped Persons for Various Special Needs61 23659 790Health and Social Services Agencies91 37620 675Public Health Directorates68 26020 675Public Institutions12 798 38612 674 313Rent - Network Establishments145 970407 757Public Institutions12 798 38612 674 313Rent - Network Establishments145 970610 271Government and Public Employees Retirement Plan610 271610 271Bernureration of Interns and Residents126 510126 510Financial Exervices276 618248 848Ambulance Services271 853200 154Other184 146121 804Total for Program 3194 63 2725200 154Program 3 - Office des personnes handicapées du Québec136 442Organ 3 - Office des personnes handicapées du Québec98 265Organ 4 - Régie de fassurance maladie du Québec136 442Tetal for Program 4184 6587136 442Program 4 - Régie de fassurance maladie du Québec136 442Tetal for Program 4586 001149 6587Derina Care33 353 95400 prometric CareOptometric Care33 53 95400 prometric CareOptometric Care353 95400 prometric Car				1 338
Total for Program 1 181 638 4078 Program 2 - Regional Operations Purchase of Vaccines and Biological Products 60 236 59 790 Financial Assistance to Handicapped Persons for Various Special Needs 61 675 59 790 Operations 81 675 68 260 20 675 Private Institutions 12 798 385 12 8274 313 Rent - Network Establishments 145 970 Community Organizations 364 259 145 970 145 970 Community Organizations 364 259 610 271 610 271 Government and Public Employees Retirement Plan 610 1271 610 271 610 271 Pension Plan of Management Personnel 88 792 88 792 88 792 Remuneration of Interns and Residents 126 510 128 510 128 510 Financial Exemption Program for Home Assistance 270 618 581 138 581 138 Blood System 270 618 200 154 121 804 Total for Program 2 16 382 725 200 154 15 469 487 Program 3 - Office des personnes handicapées du Québec 136 442 121 804 Other 124 146 121 804 121 804 Tota				
Program 2 - Regional Operations 60 236 59 790 Purchase of Vaccines and Biological Products 60 236 59 790 Financial Assistance to Handicapped Persons for Various Special Needs 81 675 62 200 20 675 Operations 91 376 82 200 20 675 778 407 757 Public Health Directorates 68 260 20 675 778 407 757 14 5970 14 5970 Community Organizations 145 970 145 970 145 970 145 970 145 970 Community Organizations 145 970 145 970 610 271 610 271 610 271 Pension Phoritogram for Home Assistance Services 47 859 68 792 88 792 88 792 88 792 Remuneration of Interns and Residents 126 510 12 86 10 12 86 10 12 86 10 12 86 10 12 86 11 Debt Service 581 138 200 154 15 48 48 48 581 138 581 138 138 619 138 619 148 446 121 804 Other 18 4146 121 804 15 469 487 70 618 248 488 248 48 248 48 248 265 20 154 15 469 487 </td <td>Other</td> <td>60 197</td> <td></td> <td>2 740</td>	Other	60 197		2 740
Purchase of Vaccines and Biological Products 60 236 59 790 Financial Assistance to Handicapped Persons for Various Special Needs 81 675 20 675 Operations 91 376 20 675 Public Health Directorates 68 260 20 675 Private Institutions 12 798 385 12 874 313 Rent - Network Establishments 145 970 145 970 Community Organizations 364 259 16 10 271 Financial Exemption Program for Home Assistance Services 47 859 610 271 Government and Public Employees Retirement Plan 610 271 610 271 Parally Descurces 138 619 138 619 138 619 Blood System 2270 618 248 848 Ambulance Services 271 853 200 154 Other 16 382 725 200 154 15 469 487 Program 3 - Office des personnes handicapées du Québec 16 382 725 200 154 15 469 487 Other 16 382 725 200 154 15 469 487 Program 3 - Office des personnes handicapées du Québec 136 482 353 354 Other 136 482 353 359 448 Total for Program 3 894	Total for Program 1	181 638		4 078
Purchase of Vaccines and Biological Products 60 236 59 790 Financial Assistance to Handicapped Persons for Various Special Needs 81 675 20 675 Operations 91 376 20 675 Public Health Directorates 68 260 20 675 Private Institutions 12 798 385 12 874 313 Rent - Network Establishments 145 970 145 970 Community Organizations 364 259 16 10 271 Financial Exemption Program for Home Assistance Services 47 859 610 271 Government and Public Employees Retirement Plan 610 271 610 271 Parally Descurces 138 619 138 619 138 619 Blood System 2270 618 248 848 Ambulance Services 271 853 200 154 Other 16 382 725 200 154 15 469 487 Program 3 - Office des personnes handicapées du Québec 16 382 725 200 154 15 469 487 Other 16 382 725 200 154 15 469 487 Program 3 - Office des personnes handicapées du Québec 136 482 353 354 Other 136 482 353 359 448 Total for Program 3 894	Program 2 - Regional Operations			
Operations91 376Health and Social Services Agencies91 376Pubic Health Directorates68 26020 67591 376Pubic Health Directorates68 260Private Institutions12 798 385Pubic Institutions12 798 385Rent - Network Establishments145 970Community Organizations364 259Financial Exemption Program for Home Assistance Services47 859Government and Public Employees Retirement Plan610 271Government and Public Employees Retirement Plan610 271Galo System126 510Family Resources183 619Debt Service581 138Blood System277 618Ambulance Services271 853Cher184 146Total for Program 216 382 725Program 3 - Office des personnes handicapées du Québec136 482Other136 482Study and Research Grants9 352Expenses Related to the Administration of the Health Insurance and Prescription Drug Insurance98 265Dental Care137 6482Study and Research Grants9 352Expenses Related to the Administration of the Health Insurance and Prescription Drug Insurance98 265Dental Care3 353 354Optometric Care3 47 52Pharmaceutical Services and Drugs1 945 587Total for Program 45 686 001		60 236		59 790
Health and Social Services Agencies91 376Public Health Directorates68 26020 675Private Institutions107 758407 757Public Institutions12 798 385 112 874 313Rent - Network Establishments145 5970145 970Community Organizations364 259571Financial Exemption Program for Home Assistance Services47 859Government and Public Employees Retirement Plan610 271610 271Pension Plan of Management Personnel88 79288 792Remuneration of Interns and Residents126 510126 510Family Resources681 138581 138Blood System270 618248 848Ambulance Services271 863200 154Other184 146121 804Total for Program 3894	Financial Assistance to Handicapped Persons for Various Special Needs	81 675		
Public Health Directorates68 26020 675Private Institutions407 758407 757Public Institutions12 798 385 '12 874 313Rent - Network Establishments145 970145 970Community Organizations364 259145 970Financial Exemption Program for Home Assistance Services47 859610 271Government and Public Employees Retirement Plan610 271610 271Pension Plan of Management Personnel88 79288 792Remuneration of Interns and Residents126 510126 510Framily Resources581 138581 138Blood System270 618248 848Ambulance Services271 853200 154Other184 146121 804Other184 146121 804Total for Program 3Office des personnes handicapées du Québec136 482Other448448Program 4 - Régie de l'assurance maladie du Québec136 482Study and Research Grants9 352Expenses Related to the Administration of the Health Insurance and Prescription Drug Insurance98 265Dental Care3 353 354Optionetric Care3 34 53 354Optionetric Care3 34 58Dental Care3 34 58Dental Care3 34 58Dental Care3 353 954Optionetric Care3 47 52Pharmaceutical Services and Drugs1945 587Total for Program 45 686 001	•			
Private Institutions407 758407 757Public Institutions12 798 38512 874 313Rent - Network Establishments12 879 385145 970Community Organizations364 259145 970Financial Exemption Program for Home Assistance Services47 859Government and Public Employees Retirement Plan610 271610 271Pension Plan of Management Personnel88 79288 792Remuneration of Interns and Residents126 510126 510Family Resources581 138581 138Blood System270 618248 648Ambulance Services271 853200 154Other184 146121 804Total for Program 3 - Office des personnes handicapées du Québec136 482Organizations Promoting the Rights of Handicapped Persons446Other448	6			
Public Institutions12 798 385 '12 874 313Rent - Network Establishments145 970145 970Community Organizations364 259Financial Exemption Program for Home Assistance Services47 859Government and Public Employees Relivement Plan610 271Pension Plan of Management Personnel88 792Remuneration of Interns and Residents126 510Family Resources133 619Blood System270 618Ambulance Services271 853Blood System270 618Other184 146Other184 146Other184 146Total for Program 3894Program 4 - Régie de l'assurance maladie du Québec136 482Study and Research Grants9 352Expenses Related to the Administration of the Health Insurance136 482and Prescription Drug Insurance107 609Medical Care107 609Medical Care3 35 954Optionetic Care3 36 600Di				
Rent - Network Establishments145 970145 970Community Organizations364 259364 259Financial Exemption Program for Home Assistance Services47 859Government and Public Employees Retirement Plan610 271610 271Pension Plan of Management Personnel88 79288 792Remuneration of Interns and Residents126 510126 510Family Resources581 138581 138Blood System270 618248 848Ambulance Services271 853200 154Other184 146121 804Total for Program 3Office des personnes handicapées du Québec136 482Organizations Promoting the Rights of Handicapped Persons446				
Community Organizations364 259Financial Exemption Program for Home Assistance Services47 859Government and Public Employees Retirement Plan610 271Pension Plan of Management Personnel88 792Remuneration of Interns and Residents126 510Family Resources183 619Blood System270 618Armbulance Services271 853Core of the resources271 853Cher163 82 725Other163 82 725Program 216 382 725Program 3 - Office des personnes handicapées du QuébecOrganizations Promoting the Rights of Handicapped PersonsOther448Total for Program 3894Program 4 - Régie de l'assurance maladie du QuébecTechnical Assistance136 482Study and Research Grants9 352Expenses Related to the Administration of the Health Insurance98 265and Prescription Drug Insurance34 353 954And Research Grants93 353 954Core of Care33 353 954Optionetric Care34 752Pharmaceutical Services and Drugs1945 587Total for Program 4568 001				
Financial Exemption Program for Home Assistance Services47 859Government and Public Employees Retirement Plan610 271Pension Plan of Management Personnel88 792Remuneration of Interns and Residents126 510Family Resources183 619Debt Service581 138Blood System270 618Ambulance Services271 853Other184 146Total for Program 216 382 725Program 3446Other4448Total for Program 3894Program 4Research GrantsStudy and Research Grants9 352Expenses Related to the Administration of the Health Insurance98 265Dentical Care3 353 954Optionetric Care3 445 587Optionetric Care3 4552Program 45686 001				145 970
Government and Public Employees Retirement Plan610 271610 271Pension Plan of Management Personnel88 79288 792Remuneration of Interns and Residents126 510126 510Family Resources183 619183 619Debt Service581 138581 138Blood System270 618248 648Ambulance Services271 853200 154Other16 382 725200 15415 469 487Program 216 382 725200 15415 469 487Program 3 - Office des personnes handicapées du Québec446				
Pension Plan of Management Personnel88 79288 792Remuneration of Interns and Residents126 510126 510Family Resources138 619183 619Debt Service581 138581 138Blood System270 618248 848Ambulance Services271 853200 154Other16 382 725200 154Total for Program 216 382 725200 154Program 3 - Office des personnes handicapées du Québec446Other448Program 3 - Office des personnes handicapées du QuébecOther448Other448Total for Program 3894Program 4 - Régie de l'assurance maladie du Québec136 482Study and Research Grants9 352Expenses Related to the Administration of the Health Insurance and Prescription Drug Insurance9 82 265Dental Care107 609Medical Care3 353 954Optometric Care19 45 587Pharmaceutical Services and Drugs1 9 45 587Total for Program 45 686 001				610 071
Remuneration of Interns and Residents126 510126 510Family Resources183 619183 619Detb Service581 138581 138Blood System270 618248 848Ambulance Services271 853200 154Other184 146121 804Total for Program 216 382 725200 154Program 3 - Office des personnes handicapées du Québec446Organizations Promoting the Rights of Handicapped Persons446Other448Total for Program 3894Program 4 - Régie de l'assurance maladie du Québec9 352Technical Assistance136 482Study and Research Grants9 352Expenses Related to the Administration of the Health Insurance9 352and Prescription Drug Insurance9 8 265Dental Care3 353 954Optometric Care3 4 752Pharmaceutical Services and Drugs1 9 45 587Total for Program 45 686 001				
Family Resources183 619183 619Debt Service581 138581 138Blood System270 618248 848Ambulance Services271 853200 154Other184 146121 804Total for Program 216 382 725200 15415 469 487Program 3 - Office des personnes handicapées du Québec0rganizations Promoting the Rights of Handicapped Persons446121 804Other16 382 725200 15415 469 487Program 3 - Office des personnes handicapped Persons446121 804Other448148121 804Total for Program 389416 382 72515 469 487Program 4 - Régie de l'assurance maladie du Québec136 482136 482Study and Research Grants9 3529 352136 482Study and Research Grants9 3529 352107 609Medical Care107 6093 353 954107 609Medical Care3 353 9541945 5871194 5587Optometric Care3 47521945 5871194 5587Total for Program 45 686 0011194 55871194 5587				
Debt Service581 138581 138Blood System248 848Ambulance Services271 853200 154Other184 146121 804Total for Program 216 382 725200 154Program 3 - Office des personnes handicapées du Québec446Organizations Promoting the Rights of Handicapped Persons446Other448Total for Program 3894Program 4 - Régie de l'assurance maladie du Québec136 482Study and Research Grants9 352Expenses Related to the Administration of the Health Insurance98 265Dental Care107 609Medical Care3 353 954Optometric Care3 4 752Pharmaceutical Services and Drugs1 945 587Total for Program 45 686 001				
Blood System270 618248 848Ambulance Services271 853200 154121 804Other184 146121 804121 804Total for Program 216 382 725200 15415 469 487Program 3 - Office des personnes handicapées du Québec0rganizations Promoting the Rights of Handicapped Persons446Other448	,			
Ambulance Services271 853200 154Other184 146121 804Total for Program 216 382 725200 154Program 3 - Office des personnes handicapées du Québec446Organizations Promoting the Rights of Handicapped Persons446Other448Total for Program 3894Program 4 - Régie de l'assurance maladie du Québec136 482Study and Research Grants9 352Expenses Related to the Administration of the Health Insurance98 265Dental Care107 609Medical Care3 353 954Optometric Care3 4752Pharmaceutical Services and Drugs1 945 587Total for Program 45 686 001				
Other184 146121 804Total for Program 216 382 725200 15415 469 487Program 3 - Office des personnes handicapées du Québec Organizations Promoting the Rights of Handicapped Persons446 448			200 154	210010
Program 3 - Office des personnes handicapées du Québec Organizations Promoting the Rights of Handicapped Persons446 448Other448Total for Program 3894Program 4 - Régie de l'assurance maladie du Québec Technical Assistance136 482 9 352Study and Research Grants9 352 8 265Expenses Related to the Administration of the Health Insurance and Prescription Drug Insurance98 265 107 609Dental Care Optometric Care Pharmaceutical Services and Drugs1 945 587Total for Program 45 686 001				121 804
Organizations Promoting the Rights of Handicapped Persons446Other448Total for Program 3894Program 4 - Régie de l'assurance maladie du Québec136 482Technical Assistance136 482Study and Research Grants9 352Expenses Related to the Administration of the Health Insurance98 265Dental Care107 609Medical Care3 353 954Optometric Care34 752Pharmaceutical Services and Drugs1 945 587Total for Program 45 686 001	Total for Program 2	16 382 725	200 154	15 469 487
Organizations Promoting the Rights of Handicapped Persons446Other448Total for Program 3894Program 4 - Régie de l'assurance maladie du Québec136 482Technical Assistance136 482Study and Research Grants9 352Expenses Related to the Administration of the Health Insurance98 265Dental Care107 609Medical Care3 353 954Optometric Care34 752Pharmaceutical Services and Drugs1 945 587Total for Program 45 686 001	Program 3 - Office des personnes bandicapées du Québec			
Other448Total for Program 3894Program 4 - Régie de l'assurance maladie du Québec Technical Assistance136 482Study and Research Grants9 352Expenses Related to the Administration of the Health Insurance and Prescription Drug Insurance98 265Dental Care107 609Medical Care3 353 954Optometric Care34 752Pharmaceutical Services and Drugs1 945 587Total for Program 45 686 001		446		
Program 4 - Régie de l'assurance maladie du QuébecTechnical Assistance136 482Study and Research Grants9 352Expenses Related to the Administration of the Health Insurance98 265Dental Care107 609Medical Care3 353 954Optometric Care34 752Pharmaceutical Services and Drugs1 945 587Total for Program 45 686 001				
Technical Assistance136 482Study and Research Grants9 352Expenses Related to the Administration of the Health Insurance and Prescription Drug Insurance98 265Dental Care107 609Medical Care3 353 954Optometric Care34 752Pharmaceutical Services and Drugs1 945 587Total for Program 45 686 001	Total for Program 3	894		
Technical Assistance136 482Study and Research Grants9 352Expenses Related to the Administration of the Health Insurance and Prescription Drug Insurance98 265Dental Care107 609Medical Care3 353 954Optometric Care34 752Pharmaceutical Services and Drugs1 945 587Total for Program 45 686 001				
Study and Research Grants9 352Expenses Related to the Administration of the Health Insurance98 265and Prescription Drug Insurance98 265Dental Care107 609Medical Care3 353 954Optometric Care34 752Pharmaceutical Services and Drugs1 945 587Total for Program 45 686 001				
Expenses Related to the Administration of the Health Insurance and Prescription Drug Insurance98 265Dental Care107 609Medical Care3 353 954Optometric Care34 752Pharmaceutical Services and Drugs1 945 587Total for Program 45 686 001				
and Prescription Drug Insurance98 265Dental Care107 609Medical Care3 353 954Optometric Care34 752Pharmaceutical Services and Drugs1 945 587Total for Program 45 686 001		9 352		
Dental Care107 609Medical Care3 353 954Optometric Care34 752Pharmaceutical Services and Drugs1 945 587Total for Program 45 686 001	•	00.005		
Medical Care3 353 954Optometric Care34 752Pharmaceutical Services and Drugs1 945 587Total for Program 45 686 001				
Optometric Care 34 752 Pharmaceutical Services and Drugs 1 945 587 Total for Program 4 5 686 001				
Pharmaceutical Services and Drugs 1 945 587 Total for Program 4 5 686 001				
Total for Program 4 5 686 001				
	-			
Total Appropriations and Expenditures 22 251 258 200 154 15 473 565	Lotal for Program 4	5 686 001		
	Total Appropriations and Expenditures	22 251 258	200 154	15 473 565

1 See over expenditure at "Breakdown of authorized appropriations expenditure and other costs by program, element and supercategory" page 2-175.

ENTER - Enterprises

HSS - Health and social services EDUC - School boards and educational institutions

MUNI - Municipalities

NPO - Non-profit organizations IND - Individuals

GEA - Government enterprises and agencies

2006	2007	GEA	IND	NPO	MUNI	EDUC
4 000	4 405			40		
1 020	1 425 120 016	44	120 016	43		
108 942 42 278	59 931	6 144	33 040	17 644	6	357
152 240	181 372	6 188	153 056	17 687	6	357
49 383	60 236	446				
78 379	81 675		81 675			
86 651	91 376			91 376		
64 858	68 260	378		47 207		
367 215	407 757					
12 183 119	12 878 014 ¹	3 695	6			
145 199	145 970					
343 514	364 259			364 259		
47 123	47 859		47 859			
536 764	610 271					
80 247	88 792					
119 996	126 510					
173 919	183 619					
560 753	581 138					
246 499	270 618	18 815	2 955			
259 683	271 853	57 928	13 771			
178 386	184 145	31 934		29 853		554
15 521 688	16 462 352	113 196	146 266	532 695		554
430	446			446		
401	448	115		312		21
831	894	115		758		21
119 723	136 482		136 482			
9 720	9 352		9 352			
98 802	98 265	98 265				
92 016	92 597		92 597			
3 210 037	3 353 954		3 353 954			
33 842	33 940		33 940			
1 782 185	1 945 587		1 945 587			
5 346 325	5 670 177	98 265	5 571 912			
21 021 084	22 314 795	217 764	5 871 234	551 140	6	932

SANTÉ ET SERVICES SOCIAUX

TRANSFER EXPENDITURE ALLOTMENT BY EXPENDITURE CATEGORY Fiscal year ended March 31, 2007 (in thousands of dollars)

	Authorized appropriations	2007	2006
Remuneration	14 852 102 ¹	14 915 904 ¹	14 077 434
Operating	4 020 694	4 020 691	3 829 827
Capital	345 808	345 808	336 134
Interest	271 207	271 207	257 138
Support	2 761 447	2 761 185	2 520 551
TOTAL FOR THE PORTFOLIO	22 251 258	22 314 795	21 021 084

1 See over expenditure at "Breakdown of authorized appropriations expenditure and other costs by program, element and supercategory" page 2-175.

SÉCURITÉ PUBLIQUE

BREAKDOWN OF REVENUE BY CATEGORY, SUBCATEGORY AND SUB-SUBCATEGORY

Fiscal year ended March 31, 2007

	2007	2006
Duties and permits		
Alcoholic beverages		
Retailers	20 930	20 332
Industrial beverage production	587	592
	21 517	20 924
Publicity contests and amusement machines		
Publicity contests	4 507	4 412
Amusement machines	2 901	3 427
Bingo	1 493	1 584
Lotteries	2 722	2 703
Races	182	191
	11 805	12 317
Other		
Case studies	977	945
Security and detective agencies	1 329	1 397
Organization - Combat sports events	176	202
Permits for the possession of explosives	265	243
Miscellaneous	32	38
	2 779	2 825
	36 101	36 066
Miscellaneous revenue		
Sales of goods and services		
Auditing fees - past convictions	172	
Room and board	2 953	3 105
Reconciliation and investigation - Police conduct and ethics	743	653
Training, partnership and special events organization	1 860	1 063
Financing of the assistance program for pathological gamblers	3 000	3 000
Financing of independent service units	3 371	3 300
Miscellaneous	54	64
	12 153	11 185
Less: Amounts entered in specific purpose accounts		
Training, partnership and special events organization account	1 860	1 063
Account for the financing of the assistance program for pathological gamblers	3 000	3 000
Financing account for independent service units	3 371	3 300
	3 922	3 822
Interest Accounts receivable	05	52
	25	
Fines and forfeitures		
Fines and forfeitures Alco-frein	2524	1 072
Alco-frein	24	1 072

BREAKDOWN OF REVENUE BY CATEGORY, SUBCATEGORY AND SUB-SUBCATEGORY (cont'd)

Fiscal year ended March 31, 2007

(in thousands of dollars)

	2007	2006
Miscellaneous revenue (cont'd)		
Recoveries		
Prior years' expenditures	3 475	848
Prior years' subsidies	84	60
CARRA cost recovery	396	158
Miscellaneous	4	1
	3 959	1 067
	9 048	7 090
Total own-source revenue	45 149	43 156
Government of Canada transfers		
Other programs		
Administration of the Firearms Act	4 201	4 487
Third Summit of the Americas	(43)	
Financial assistance - Disasters		(103)
Financing of the Joint Emergency Preparedness Program	656	360
Miscellaneous	8	8_
	4 822	4 752
Less: Amounts entered in specific purpose accounts		
Administration of the Firearms Act account	4 201	4 487
Account related to the Third Summit of the Americas	(43)	
Financing of the Joint Emergency Preparedness Program		
account	656	360
Total Government of Canada transfers	8_	(95)
Total revenue	45 157	43 061

SÉCURITÉ PUBLIQUE

BREAKDOWN OF AUTHORIZED APPROPRIATIONS, EXPENDITURE AND OTHER COSTS BY PROGRAM, ELEMENT AND SUPERCATEGORY Fiscal year ended March 31, 2007 (in thousands of dollars)

CHARGES Loans, investments, PROGRAMS AUTHORIZED advances & APPROPRIATIONS Expenditure REMUNERATION Elements others Fixed assets SECURITY, PREVENTION AND INTERNAL MANAGEMENT PROGRAM 1

Summary: page 1-28

1.	Administration and Management Support					
	Services	19 956		378	19 578	16 790
	Permanent ¹	10			10	
2.	Correctional Services	220 650	6	40	220 604	168 474
3.	Forensic Examinations	6 296		10	6 286	4 689
0.		0 200		10	0 200	1000
4.	Police, Security and Protection	76 209	2		76 207	19 260
5.	Public Safety and Fire Prevention	14 221	2	110	14 109	9 280
	Permanent ²	15 196		9	15 187	1 952
6.	Central Management Items	105 318		2 930	102 388	26 108
	Permanent ³	33			33	
	Not requiring appropriations				5 047	
тс	TAL	457 889	10	3 477	459 449	246 553

Executive Power Act, (R.S.Q., c. E-18). 1

Act respecting the protection of persons and property in the event of disaster, (R.S.Q., c. P-38.1). 2

Financial Administration Act, (R.S.Q., c. A-6.001). 3

PROGRAM 2 Summary: page 1-28	SÛ				
1. Protection of Society, People and					
their Property Permanent ¹	308 699 1 062	439		308 260 1 062	163 062 1 062
 Internal Management and Support Not requiring appropriations 	191 360	40	13 586	177 734 11 553	35 048
TOTAL 1 Act respecting the Ministère de la Justice. (R.S	<u>501 121</u>	479	13 586	498 609	199 172

Act respecting the Ministère de la Justice, (R.S.Q., c. M-19).

2-184

	DOUBTFUL					NDED APPROPRI	ATIONS
	ACCOUNTS		ALLOCATIONS				
	AND OTHER		TO A SPECIAL	DEBT	Suspension of		
OPERATING	PROVISIONS	TRANSFER	FUND	SERVICE	right to commit	Carry-overs	Other

The objective of this program is to plan, administer and coordinate the resources required for program management. Its objective is also to protect society by encouraging it to participate in the administration of justice and by ensuring services for adults on probation, in custody and on parole, which will facilitate their reintegration, to provide a variety of expert advice of a legal nature, ensure the security of persons and their property as well as certain government buildings, inspect police forces and fund native police services. It includes a central management system in which expenses for elements of this program and certain other programs sponsored by the Department are recorded.

2 586		202			
10					
51 915		215			
1 597					
7 972		48 975			
1 889		2 940			
1 172		12 063			
76 280					
	33				
5 047			. <u> </u>	 	
148 468	33	64 395		 	

The objective of this program is to protect society, people and their property.

14 256		130 942		
77 530 11 553	 	65 156	 	
103 339	 	196 098	 	

SÉCURITÉ PUBLIQUE

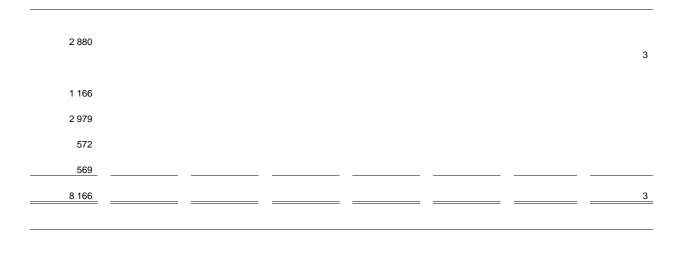
(in thousands of dollars)

			CHARGES			
PROGRAMS Elements	AUTHORIZED APPROPRIATIONS	Loans, investments, advances & others	Fixed assets	Expenditure	REMUNERATION	
PROGRAM 3 Summary: page 1-28		AGENCIES REPO	RTING TO THE MII	NISTER		
1 - Dázia des slassla, des sources et des isour	42.550		199	12.200	40.480	
 Régie des alcools, des courses et des jeux Permanent¹ 	13 559 3		199	13 360	10 480	
2. Commission québécoise des libérations conditionnelles	3 319		144	3 175	2 009	
3. Coroner's Office	6 668		156	6 512	3 533	
4. Police Ethics Commissioner	2 719		6	2 713	2 141	
5. Comité de déontologie policière	1 848		2	1 846	1 277	
TOTAL 1 Act respecting lotteries, publicity contests and	<u>28 116</u>		507	27 606	19 440	
	anusement machines, (K.O.Q., C. L-0).				
TOTAL FOR THE PORTFOLIO						
Voted	970 822	489	17 561	952 772	462 151	
Permanent Not requiring appropriations	16 304		9	16 292 16 600	3 014	
TOTAL	987 126	489	17 570	985 664	465 165	

1 Including 71 237 for 841 executives (deputy ministers, chief executive officers of agencies, managerial staff and personnel of equivalent standing).

	DOUBTFUL				UNEXPE	NDED APPROPRI	ATIONS
	ACCOUNTS		ALLOCATIONS				
	AND OTHER		TO A SPECIAL	DEBT	Suspension of		
OPERATING	PROVISIONS	TRANSFER	FUND	SERVICE	right to commit	Carry-overs	Other

The objective of this program is to fund activities with regard to monitoring the sale and production of alcohol, gambling and amusement machines, horse racing, and combat sports. The program also seeks to protect society while encouraging the social reintegration of the detainee, act in the event of death occurring in obscure or violent circumstances, and process complaints against police officers relating to their duties.



242 191 1 182	33	52 332 12 063	196 098		3
16 600				 	
259 973	33	64 395	196 098	 	 3

SÉCURITÉ PUBLIQUE

TRANSFERS - BY FINANCIAL ASSISTANCE CATEGORY AND CATEGORY OF BENEFICIARY

Fiscal year ended March 31, 2007

(in thousands of dollars)

	Authorized appropriations	Expenditure	
		Experioliture	
	-	ENTER	HSS
Program 1 - Security, Prevention and Internal Management			
Police and Firefighter Training	7 996		
Combatting Illegal Trade in Tobacco Products	2 458		
Public Safety	13 039	917	
Fire Prevention	1 030		
Police Services for Natives	19 054		
Crime Prevention Subsidies	18 393		
Street Gangs	2 000		
Other	425		
Total for Program 1	64 395	917	
Total Appropriations and Expenditures	64 395	917	

ENTER - Enterprises

HSS - Health and social services

EDUC - School boards and educational institutions

MUNI - Municipalities

NPO - Non-profit organizations

IND - Individuals GEA - Government enterprises and agencies

EDUC	MUNI	NPO	IND	GEA	2007	2006
				7 996	7 996	8 196
	2 208			250	2 458	1 090
	6 140	38	5 944		13 039	15 017
	980	50			1 030	660
	19 009	45			19 054	19 227
	18 222	139		32	18 393	3 419
	2 000				2 000	
	13	404		8	425	551
	48 572	676	5 944	8 286	64 395	48 160
	48 572	676	5 944	8 286	64 395	48 160

SÉCURITÉ PUBLIQUE

TRANSFER EXPENDITURE ALLOTMENT BY EXPENDITURE CATEGORY Fiscal year ended March 31, 2007 (in thousands of dollars)

	Authorized appropriations	2007	2006
Operating	7 996	7 996	7 996
Capital			37
Support	56 399	56 399	40 127
TOTAL FOR THE PORTFOLIO	64 395	64 395	48 160

ALLOCATIONS TO A SPECIAL FUND ALLOTMENT BY EXPENDITURE CATEGORY Fiscal year ended March 31, 2007 (in thousands of dollars)

	Authorized appropriations	2007	2006
Remuneration	153 361	153 361	159 747
Operating	37 803	37 803	35 124
Capital	4 934	4 934	4 674
TOTAL FOR THE PORTFOLIO	196 098	196 098	199 545

BREAKDOWN OF REVENUE BY CATEGORY, SUBCATEGORY AND SUB-SUBCATEGORY

Fiscal year ended March 31, 2007 (in thousands of dollars)

	2007	2006
Miscellaneous revenue		
Sales of goods and services Disposal of surplus Training, partnership and special events organization		671 178
		849
Less: Amount entered in specific purpose account Training, partnership and special events organization account		178
		671
Recoveries Prior years' expenditures	742	(15)
	742	656
Total own-source revenue	742	656
Total revenue	742	656

SERVICES GOUVERNEMENTAUX

BREAKDOWN OF AUTHORIZED APPROPRIATIONS, EXPENDITURE AND OTHER COSTS BY PROGRAM, ELEMENT AND SUPERCATEGORY Fiscal year ended March 31, 2007 (in thousands of dollars)

CHARGES Loans, investments, PROGRAMS AUTHORIZED advances & APPROPRIATIONS Expenditure REMUNERATION Elements others Fixed assets **GOVERNMENT SERVICES** PROGRAM 1 Summary: page 1-28

1. The Direction and Services of the Department Portf Permanent ¹	c 101 463 10	1	109	101 353 9	5 920
Not requiring appropriations				4 075	
2. e-Government	18 771		7 577	11 194	3 494
 Provision to increase, with the approval of the Conseil du trésor, any appropriation for the realization of projects pertaining to 					
e-government	19 365				
TOTAL	139 609	1	7 686	116 631	9 414
1 Executive Power Act, (R.S.Q., c. E-18).					
TOTAL FOR THE PORTFOLIO					
Voted	139 599	1	7 686	112 547	9 414
Permanent	10			9	
Not requiring appropriations				4 075	
TOTAL	139 609	1	7 686	116 631	9 414 ¹

1 Including 1 772 for 16 executives (deputy ministers, chief executive officers of agencies, managerial staff and personnel of equivalent standing).

	DOUBTFUL				UNEXPE		ATIONS
	ACCOUNTS		ALLOCATIONS				
	AND OTHER		TO A SPECIAL	DEBT	Suspension of		
OPERATING	PROVISIONS	TRANSFER	FUND	SERVICE	right to commit	Carry-overs	Other

This program includes expenditures for services offered to the public and enterprises, as well as for administration and government networks. It also includes amounts pertaining to support for e-government and a provision for the realization of projects in this area.

58 146 9 4 075 7 700	37 287			1
69 930	 37 287	 	<u> </u>	 18 561 18 562
65 846 9 4 075	 37 287	 	804	 18 561 1
69 930	 37 287	 	804	 18 562

SERVICES GOUVERNEMENTAUX

TRANSFERS - BY FINANCIAL ASSISTANCE CATEGORY AND CATEGORY OF BENEFICIARY

Fiscal year ended March 31, 2007

(in thousands of dollars)

	Authorized appropriations	Expenditure	
		ENTER	HSS
Program 1 - Government Services Centre de services partagés du Québec			
Information Society Fund Information Society Fund	155 36 821		
Other	312	7_	1_
Total for Program 1	37 288	7_	1_
Total Appropriations and Expenditures	37 288	7	1

ENTER - Enterprises

HSS - Health and social services EDUC - School boards and educational institutions

MUNI - Municipalities

NPO - Non-profit organizations IND - Individuals

GEA - Government enterprises and agencies

EDUC	MUNI	NPO	IND	GEA	2007	2006
						2 372
		155			155	445
				36 821	36 821	19 702
24	5_	274			311	310
24	5_	429		36 821	37 287	22 829
24	5	429		36 821	37 287	22 829

SERVICES GOUVERNEMENTAUX

TRANSFER EXPENDITURE ALLOTMENT BY EXPENDITURE CATEGORY Fiscal year ended March 31, 2007 (in thousands of dollars)

	Authorized appropriations	2007	2006
Operating			5
Capital			21
Support	37 288	37 287	22 803
TOTAL FOR THE PORTFOLIO	37 288	37 287	22 829

ALLOCATIONS TO A SPECIAL FUND ALLOTMENT BY EXPENDITURE CATEGORY Fiscal year ended March 31, 2007 (in thousands of dollars)

	Authorized appropriations	2007	2006
Support			44 200
TOTAL FOR THE PORTFOLIO			44 200

TOURISME

BREAKDOWN OF AUTHORIZED APPROPRIATIONS, EXPENDITURE AND OTHER COSTS BY PROGRAM, ELEMENT AND SUPERCATEGORY Fiscal year ended March 31, 2007 (in thousands of dollars)

_____CHARGES

PROGRAMS Elements	AUTHORIZED APPROPRIATIONS	investments, advances & others	Fixed assets	Expenditure	REMUNERATION
PROGRAM 1 Summary: page 1-18		PROMOTION AND	DEVELOPMENT (DF TOURISM	
1. Tourisme Québec Permanent ¹	58 910 10			58 909 10	
2. Société du Centre des congrès de Québec	15 900			15 900	
3. Société du Palais des congrès de Montréal	38 559			38 559	
4. Régie des installations olympiques	30 040			30 040	
TOTAL	143 419			143 418	
1 Executive Power Act, (R.S.Q., c. E-18).					

TOTAL FOR THE PORTFOLIO

Voted	143 409	143 408	
Permanent	10	10	
TOTAL	143 419	143 418	

2-198

	DOUBTFUL				UNEXPE	NDED APPROPRI	ATIONS
	ACCOUNTS		ALLOCATIONS				
	AND OTHER		TO A SPECIAL	DEBT	Suspension of		
OPERATING	PROVISIONS	TRANSFER	FUND	SERVICE	right to commit	Carry-overs	Other

This program promotes the tourism industry in Québec by guiding and coordinating government and private tourism initiatives, by stimulating and supporting the development of tourism offerings, by assuring the promotion of Québec and its tourism experiences as well as by operating and developing public facilities which are tourist attractions.

		58 909 10			1
	15 900				
	38 559				
 	30 040		 	 	
 	84 499	58 919	 	 	1
	84 499	58 909			1

 	10	 	
 84 499	58 919	 	 1

2-200

TOURISME

TRANSFERS - BY FINANCIAL ASSISTANCE CATEGORY AND CATEGORY OF BENEFICIARY

Fiscal year ended March 31, 2007

(in thousands of dollars)

	Authorized appropriations	Expenditure	
		ENTER	HSS
Program 1 - Promotion and Development of Tourism			
Régie des installations olympiques	30 040		
Société du Centre des congrès de Québec	15 900		
Société du Palais des congrès de Montréal	38 559		
Total for Program 1	84 499		
Total Appropriations and Expenditures	84 499		

ENTER - Enterprises HSS - Health and social services

EDUC - School boards and educational institutions

MUNI - Municipalities NPO - Non-profit organizations IND - Individuals

GEA - Government enterprises and agencies

EDUC	MUNI	NPO	IND	GEA	2007	2006
				30 040	30 040	30 000
				15 900	15 900	14 740
				38 559	38 559	39 599
				84 499	84 499	84 339
				84 499	84 499	84 339

TOURISME

TRANSFER EXPENDITURE ALLOTMENT BY EXPENDITURE CATEGORY Fiscal year ended March 31, 2007 (in thousands of dollars)

	Authorized appropriations	2007	2006
Remuneration	22 269	22 269	18 818
Operating	26 105	26 105	30 528
Capital	16 421	16 421	14 735
Interest	19 704	19 704	20 258
TOTAL FOR THE PORTFOLIO	84 499	84 499	84 339

ALLOCATIONS TO A SPECIAL FUND ALLOTMENT BY EXPENDITURE CATEGORY Fiscal year ended March 31, 2007

(in thousands of dollars)

	Authorized appropriations	2007	2006
Remuneration	15 607	15 606	10 660
Operating	13 636	13 636	31 521
Support	29 677	29 677	32 095
TOTAL FOR THE PORTFOLIO	58 920	58 919	74 276

BREAKDOWN OF REVENUE BY CATEGORY, SUBCATEGORY AND SUB-SUBCATEGORY

Fiscal year ended March 31, 2007

thousands of dollars)	
-----------------------	--

	2007	2006
Duties and permits		
Motor vehicles		
Motor vehicle registration fees	654 462	639 993
Operators and drivers	81 413	80 380
Public commercial transport	694	712
Inspection and updating fees - Category A1	2 085	2 186
Inspection and updating fees - Category A2	1 909	2 011
Inspection and renewal fees - Transportation		
services intermediary	122	118
	740 685	725 400
Other		
Transfer of licences	802	798
Miscellaneous	25	27
		825
	741 512	726 225
Miscellaneous revenue	741.512	720223
Sales of goods and services		
Gas and oil	56	1
Disposal of surplus	572	683
Rest area management	(42)	1 266
Land and buildings	4 930	8 846
Rental of land and buildings	1 648	1 997
Technical assistance and support	74	42
Gains on sale immoveables	154	523
Publication fees - licence applications	101	107
Laboratory analysis	48	50
Landing fees	63	60
Unloading fees	341	389
Deferred revenue amortization - third parties	201	
Training, partnership and special events organization	182	37
Miscellaneous	71	60
	8 399	14 061
Less: Amounts entered in specific purpose account		
Training, partnership and special events organization account	182	37
	8 217	14 024
Interest		
Accounts receivable	486	157
Miscellaneous	2	4
	488	
Fines and forfeitures		
Deposits and bonds	60	113
Alco-frein	1 120	
Miscellaneous	3_	4
	1 183	

BREAKDOWN OF REVENUE BY CATEGORY, SUBCATEGORY AND SUB-SUBCATEGORY (cont'd)

Fiscal year ended March 31, 2007

(in thousands of dollars)

	2007	2006
Miscellaneous revenue (cont'd)		
Recoveries		
Prior years' expenditures	969	(1 944)
Prior years' subsidies	(73)	417
Amounts paid out as indemnities	4 811	5 701
	5 707	4 174
	15 595	18 476
Total own-source revenue	757 107	744 701
Government of Canada transfers		
Other programs		
Canadian Safety Code		1 183
Railway grade crossing Fund		54
Maintenance of federal roads	131	128
Airport development		201
Infrastructures program	38 210	37 529
Financing for the upgrading of municipal roads in the Outaouais		
region of Québec	1	22
Training, partnership and special events organization	723	1 446
Airport immoveables assistance program	3 992	2 098
	43 057	42 661
Less: Amounts entered in specific purpose accounts		
Account related to the Infrastructures program Financing account for the upgrading of municipal roads in the Outaouais	38 210	37 529
region of Québec	1	22
Training, partnership and special events organization account	723	1 446
		2 098
Airport immoveables assistance program account	3 992	2 098
Total Government of Canada transfers	131	1 566
Total revenue	757 238	746 267

BREAKDOWN OF AUTHORIZED APPROPRIATIONS, EXPENDITURE AND OTHER COSTS BY PROGRAM, ELEMENT AND SUPERCATEGORY Fiscal year ended March 31, 2007

(in thousands of dollars)

			CHARGES			
PROGRAMS Elements	AUTHORIZED APPROPRIATIONS	Loans, investments, advances & others	Fixed assets	Expenditure	REMUNERATION	
PROGRAM 1 TRANSPORTATION INFRASTRUCTURES Summary: page 1-18						
 Transportation Infrastructures Construction Permanent ¹ 	777 881 5 108		8 086	769 795 5 108		
Not requiring appropriations (depreciation)				105 682		
 Transportation Infrastructures Maintenance Permanent ¹ Not requiring appropriations (inventories) 	446 013 273	67 245 ²	18 080	360 688 272 60 793	104 778	
 Financial Assistance for the Local Road System 	151 714			151 714		
TOTAL	1 380 989	67 245	26 166	1 454 052	104 778	
1 Public Administration Act, (R.S.Q., c. A-6.01).						

2 Including 60 793 for inventories acquisitions and 6 448 posted to the net debt.

PROGRAM 2

Summary: page 1-18


TRANSPORTATION SYSTEMS

1. Land Transportation	321 450	45	321 405	6 010
2. Maritime Transportation	63 986		63 986	775
3. Air Transportation	3 951		3 951	643
 Commission des transports du Québec Not requiring appropriations (depreciation) 	13 561	2 324	10 503 1 354	7 923
TOTAL	402 948	2 369	401 199	15 351

2-206

	DOUBTFUL				UNEXPE	NDED APPROPRI	ATIONS
	ACCOUNTS		ALLOCATIONS				
	AND OTHER		TO A SPECIAL	DEBT	Suspension of		
OPERATING	PROVISIONS	TRANSFER	FUND	SERVICE	right to commit	Carry-overs	Other

This program ensures that improvements, repairs and maintenance of land, maritime and air transportation infrastructures are carried out.



The objective of this program is to formulate policies and regulations affecting transportation systems for persons and goods, to provide funding for agencies that offer transportation services and issue transportation or leasing permits for various modes of transportation, and to manage the Register of Owners and Operators of Heavy Vehicles.

2 951	312 444			
9 925	53 286			
1 079	2 229			
2 580				734
1 354		 	 	
17 889	367 959	 	 	734

2-208

TRANSPORTS


(in thousands of dollars)

			CHARGES		
PROGRAMS Elements	AUTHORIZED APPROPRIATIONS	Loans, investments, advances & others	Fixed assets	Expenditure	REMUNERATION
PROGRAM 3 Summary: page 1-18		ADMINISTRATION			
 Departmental Management Permanent¹ 	6 816 19		12	6 804 19	5 777
 Administrative Services Permanent² Not requiring appropriations (depreciation) 	66 238 97	3	5 533	60 702 97 15 518	43 554
3. Planning, Research and Development	14 210	1	110	14 099	10 751
 TOTAL Executive Power Act, (R.S.Q., c. E-18). Financial Administration Act, (R.S.Q., c. A-6.001). 	87 380	4	5 655	97 239	60 082
PROGRAM 4 Summary: page 1-18		PROMOTION ANE CAPITALE-NATIO	DEVELOPMENT (NALE REGION	OF THE	
 Development of the Capitale-Nationale Region Permanent ¹ Not requiring appropriations (depreciation) 	52 368 373	1 524 ²	17	50 826 373 7	1 532
 TOTAL 1 Financial Administration Act, (R.S.Q., c. A-6.001). 2 Amount posted to the net debt as part of the 2006- 	52 741 2007 accouting refo	<u> </u>	17	51 206	1 532
TOTAL FOR THE PORTFOLIO					
Voted Permanent Not requiring appropriations (depreciation) Not requiring appropriations (inventories)	1 918 188 5 870	68 773	34 207	1 814 473 5 869 122 561 60 793	181 743
TOTAL	1 924 058	68 773	34 207	2 003 696	181 743 ¹

1 Including 20 340 for 242 executives (deputy ministers, chief executive officers of agencies, managerial staff and personnel of equivalent standing).

	DOUBTFUL				UNEXPE	NDED APPROPRI	ATIONS
	ACCOUNTS		ALLOCATIONS				
	AND OTHER		TO A SPECIAL	DEBT	Suspension of		
OPERATING	PROVISIONS	TRANSFER	FUND	SERVICE	right to commit	Carry-overs	Other

This program provides various management support services for activities of the department and ensures the formulation of plans for the transportation of persons and goods. The objective is also to promote expertise by supporting research and development activities.



This program's objective is to support and promote the Capitale-Nationale region by reinforcing the role of Québec City as capital city, by contributing to the enhancement of its sites, monuments and activities, by empowering local and regional divisions to take control of their development, and by supporting development and diversification of its economic base.

298		47 452	1 544		1
	373				
7	·	<u> </u>		 	
305	373	47 452	1 544	 	 1
285 858		572 161	774 711		735
203 050	470	572 101	5 108		1
122 561			0 100		·
60 793				 	
469 503	470	572 161	779 819	 	 736

TRANSFERS - BY FINANCIAL ASSISTANCE CATEGORY AND CATEGORY OF BENEFICIARY

Fiscal year ended March 31, 2007

(in thousands of dollars)

	Authorizedappropriations	Expenditure	
		ENTER	HSS
Program 1 - Transportation Infrastructures			
Financial Assistance for the Local Road System	151 039		
Land Transportation	4 311	1 087	
Total for Program 1	155 350	1 087	
Program 2 - Transportation Systems			
Assistance for Adapting Vehicules to Handicapped Persons	8 675		
Société des Traversiers du Québec	43 202		
Air Transportation	2 229	625	
Public Transportation			
Agence métropolitaine de transport	71 429		
Operations	22 754		
Fixed Assets and Debt Service	124 826	000	
Adapted Transportation for Handicapped Persons	64 842 10 084	209 7 663	112
Maritime Transportation Land Transportation	4 745	1 729	112
Other	4 745 15 173	657	25
Ould	10 17 0		25
Total for Program 2	367 959	10 883	137
Program 3 - Administration and Corporate Services			
Other	1 400		
Program 4 - Promotion and Development of the Capitale-Nationale Region			
Local Development Centres of the Capitale-Nationale Region	5 340		
Commission de la capitale nationale du Québec	19 474		
Celebration of the 400th Anniversary of Québec City	9 981		
Economic and Tourism Development Funds	12 657	212	
Total for Program 4	47 452	212	
Total Appropriations and Expenditures	572 161	12 182	137

ENTER - Enterprises

HSS - Health and social services EDUC - School boards and educational institutions

MUNI - Municipalities

NPO - Non-profit organizations

IND - Individuals

GEA - Government enterprises and agencies

EDUC	MUNI	NPO	IND	GEA	2007	2006
	151 039	211			151 039	114 108
<u> </u>	3 013	211			4 311	4 897
	154 052	211			155 350	119 005
			8 675		8 675	6 857
				43 202	43 202	41 450
	892	185	527		2 229	3 914
				71 429	71 429	55 273
	22 754				22 754	29 451
	124 826				124 826	135 130
	63 519	38	626	450	64 842	60 134
	1 873	436			10 084	10 584
	1 398	1 618			4 745	5 391
28	2 713	11 710		40	15 173	13 029
28	217 975	13 987	9 828	115 121	367 959	361 213
505		895			1 400	1 345
	5 340				5 340	5 474
				19 474	19 474	13 869
		6 400		3 581	9 981	2 000
	7 549	4 896			12 657	12 118
	12 889	11 296		23 055	47 452	33 461
533	384 916	26 389	9 828	138 176	572 161	515 024

TRANSFER EXPENDITURE ALLOTMENT BY EXPENDITURE CATEGORY Fiscal year ended March 31, 2007 (in thousands of dollars)

	Authorized appropriations	2007	2 006
Remuneration	24 438	24 438	38 916
Operating	9 993	9 993	
Capital	175 932	175 932	148 778
Interest	82 547	82 547	82 186
Support	279 251	279 251	245 144
TOTAL FOR THE PORTFOLIO	572 161	572 161	515 024

ALLOCATIONS TO A SPECIAL FUND ALLOTMENT BY EXPENDITURE CATEGORY Fiscal year ended March 31, 2007 (in thousands of dollars)

	Authorized appropriations	2007	2 006
Remuneration	64 838	64 838	66 783
Operating	33 266	33 266	34 051
Capital	400 755	400 755	324 813
Interest	279 416	279 416	247 356
Support	1 544	1 544	
TOTAL FOR THE PORTFOLIO	779 819	779 819	673 003

TRAVAIL

BREAKDOWN OF REVENUE BY CATEGORY, SUBCATEGORY AND SUB-SUBCATEGORY

Fiscal year ended March 31, 2007

(in thousands of dollars)

	2007	2006
Duties and permits		
Other Sales of liquefied petroleum gas		283
Registration - Use of liquefied petroleum gas		203 167
Inspection fees - gas distribution		1 029
Installation of electrical equipment		8 164
Installation of stationary machinery		1 682
Plumbing contractors		3 212
Building contractors		13 884
Lifting devices		738
Miscellaneous		2
		29 161
Miscellaneous revenue		
Sales of goods and services		
Forms and documents	68	83
Bureau d'évaluation médicale financing Training, partnership and special events organization	2 146	2 037 168
Miscellaneous	2	3
	2 216	2 291
Less: Amounts entered in specific purpose accounts		
Bureau d'évaluation médicale financing account	2 146	2 037
Training, partnership and special events organization account		168
	70	
Interest Miscellaneous		4
Miscellaneous		4
Recoveries	(4.260)	223
Prior years' expenditures Miscellaneous	(4 260)	223
	(4 260)	224
	(4 190)	314
Total own-source revenue	(4 190)	29 475
Total revenue	(4 190)	29 475

1 The decrease is due to the Régie du bâtiment du Québec, which became a non-budgetary agency on December 1, 2005.

TRAVAIL

BREAKDOWN OF AUTHORIZED APPROPRIATIONS, EXPENDITURE AND OTHER COSTS BY PROGRAM, ELEMENT AND SUPERCATEGORY Fiscal year ended March 31, 2007 (in thousands of dollars)

			CHARGES		
PROGRAMS Elements	AUTHORIZED APPROPRIATIONS	Loans, investments, advances & others	Fixed assets	Expenditure	REMUNERATION
PROGRAM 1 Summary: page 1-28		LABOUR			
 Labour Relations Permanent ¹ Permanent ² Permanent ³ 	22 044 9 1 1	3	204	18 308 9	8 721
Not requiring appropriations				752	
 Conseil consultatif du travail et de la main-d'oeuvre Not requiring appropriations 	459		1	413 2	258
 Commission de l'équité salariale Not requiring appropriations 	6 155		129	5 239 94	3 860
 Conseil des services essentiels Permanent ² Permanent ⁴ Not requiring appropriations 	1 3 010		11	2 698 15	1 946
 Financial Contribution of the Ministère du Travail to the Commission des relations du travail 	7 898			7 898	
TOTAL	39 578	3	345	35 428	14 785
 Executive Power Act, (R.S.Q., c. E-18). Financial Administration Act, (R.S.Q., c. A-6.001). Public Administration Act, (R.S.Q., c. A-6.01). Labour Code, (R.S.Q., c. C-27). 					
TOTAL FOR THE PORTFOLIO					
Voted Permanent Not requiring appropriations	36 556 3 022	3	334 11	31 858 2 707 863	12 839 1 946
TOTAL	39 578	3	345	35 428	14 785

1 Including 3 268 for 28 executives (deputy ministers, chief executive officers of agencies, managerial staff and personnel of equivalent standing).

2-214

	DOUBTFUL				UNEXPE	NDED APPROPRI	ATIONS
	ACCOUNTS		ALLOCATIONS				
	AND OTHER		TO A SPECIAL	DEBT	Suspension of		
OPERATING	PROVISIONS	TRANSFER	FUND	SERVICE	right to commit	Carry-overs	Other

The objective of this program is to develop, implement, supervise the application and coordinate the execution of policies and measures regarding minimum working conditions, labour relations, pay equity, the quality of buildings and security of users of public buildings and of technical installations. It is also designed to plan, administer and coordinate the human, physical, financial and informational resources necessary to the management of the portfolio of the ministère du Travail.

2 877 9	6 710		1 136	460	1 933 1 1
752 155					45
2 1 379 94			153	128	506
752 15					1 301
6 035	 7 898 14 608	 	1 289	588	2 788
4 411 761 863	 14 608	 	1 289	588	2 484 304
6 035	 14 608	 	1 289	588	2 788

2-216

TRAVAIL

TRANSFERS - BY FINANCIAL ASSISTANCE CATEGORY AND CATEGORY OF BENEFICIARY

Fiscal year ended March 31, 2007 (in thousands of dollars)

	Authorized appropriations	Expenditure	
		ENTER	HSS
Program 1 - Labour			
Commission des relations du travail	7 898		
Fight against moonlighting and tax evasion in the construction industry	6 479		
Other	231		
Total for Program 1	14 608		
Total Appropriations and Expenditures	14 608		

ENTER - Enterprises

HSS - Health and social services

EDUC - School boards and educational institutions

MUNI - Municipalities

NPO - Non-profit organizations

IND - Individuals

GEA - Government enterprises and agencies

EDUC	MUNI	NPO	IND	GEA	2007	2006
				7 898	7 898	7 451
		121		6 479 110	6 479 231	8 856 176
		121		14 487	14 608	16 483
		121		14 487	14 608	16 483

TRAVAIL

2-218

TRANSFER EXPENDITURE ALLOTMENT BY EXPENDITURE CATEGORY Fiscal year ended March 31, 2007 (in thousands of dollars)

	Authorized	2007_	2006
Support	14 608	14 608	16 483
TOTAL FOR THE PORTFOLIO	14 608	14 608	16 483



SUMMARY FINANCIAL INFORMATION ON THE SPECIAL FUNDS

SECTION 3

SUMMARY FINANCIAL INFORMATION ON THE SPECIAL FUNDS

TABLE OF CONTENTS

PAGE

Summary financial statements of the special funds	3-2
---	-----

SUMMARY FINANCIAL STATEMENTS OF THE SPECIAL FUNDS

Fiscal year ended March 31, 2007

(in thousands of dollars)

	2007
	5
	Revenue
Assistance Fund for Independent Community Action Assistance Fund for Victims of Crime	23 521 16 278
Sinking Fund relating to Borrowings by General and Vocational Colleges in Québec	8 967
Sinking Fund relating to Borrowings by Québec School Boards	10 606
Sinking Fund relating to Borrowings by Québec University Establishments	12 373
Sinking Fund relating to Borrowings by Québec Health	
and Social Services Agencies Sinking Fund relating to Government Borrowings	11 450
(Debt Sinking Fund) Sinking Fund of Société québécoise	
d'assainissement des eaux	
Sinking Fund of Pension Plans	1 481 267
Sinking Fund of Government Air Service Fund Financial Assistance Fund for Certain Disaster Areas	8 075
Road Network Preservation and Improvement Fund	798 481
Labour Market Development Fund	1 013 207
Regional Development Fund	31 800
Financing Fund	17 333
Fonds de fourniture de biens ou de services du ministère	
de l'Emploi et de la Solidarité sociale	13 080
Fonds de fourniture de biens ou de services du ministère du Revenu	15 038
Rolling Stock Management Fund	82 437
Fund for the Management of Québec Immovables on Foreign Soil	02 437
Prescription Drug Insurance Fund	2 694 610
Civil Status Fund	18 799
Horse-Racing Industry Fund	11 574
Government Information Fund	
Tourism Partnership Fund	125 632
Collection Fund	87 346
Fund for the Contributions of Motorists to Public Transit	69 044
Support Payments Fund (excluding fiduciary section)	39 786
Register Fund of the Ministère de la Justice Police Services Fund	30 207 435 899
Health Services Fund	6 240 477
Government Services Fund	• - • • • • •
Information Technology Fund of the Conseil du trésor	795
Information Technology Fund of the Ministère de l'Emploi et	
de la Solidarité sociale	39 615
Information Technology Fund of the Ministère du Revenu	42 099
Land Information Fund	122 798
Geographic Information Fund Fonds du Centre financier de Montréal	4 921 1 375
Fonds du patrimoine culturel québécois	5 050
Government Air Service Fund	61 441
Forestry Fund	340 508
Fund for the Sale of Goods and Services of the Ministère des Transports	9 770
Sports and Physical Activity Development Fund	15 147
Fonds québécois d'initiatives sociales	5 659
Ice Storm Fund	26 589
Special Olympic Fund	60 114
Green Fund	37 887

1 Including \$136 million (\$138 million in 2006), of which \$77 million (\$68 million in 2006) is for the Sinking Fund for Government Borrowings contracted to finance the health and social services and education networks and government enterprises.

200 (Restated			2007		
Fun	Fund balance	Liabilities	Assets	Excess of revenue over expenditure	Expenditure
2 48 14 09	2 292 19 197	1 159 932	3 451 20 129	(189) 5 104	23 710 11 174
154 59	120 784	2 105	122 889	6 857	2 110
253 23	246 111		246 111	10 596	10
254 00	204 702	832	205 534	11 533	840
147 74	141 460	4 025	145 485	7 419	4 031
3 919 45	4 267 098 ¹		4 267 098		
69 54	58 902		58 902		
22 562 63	27 043 901		27 043 901	1 481 267	
44 67	53 066		53 066		
		123 489	123 489		8 075
		7 137 638	7 137 638		798 481
20 64	40 602	76 046	116 648	19 958	993 249
		35 383	35 383		31 800
128 46	144 152	16 487 905	16 632 057	15 692	1 641
	933	2 626	3 559	933	12 147
		14 512	14 512		15 038
22 98	394	156 263	156 657	166	82 271
		724 906	724 906		2 694 610
5 83	5 276	1 317	6 593	(563)	19 362
		864	864	. ,	11 574
1 59		00.450	00 70 4	000	404.000
3 93	4 574	29 150	33 724	636	124 996
18 30	21 200	8 108	29 308	2 894	84 452
		16 289	16 289		69 044
04.54	04.004	39 026	39 026	0.040	39 786
24 56	34 204	1 450	35 654	9 643	20 564
		111 535 362 472	111 535		435 899
36 02		302 472	362 472		6 240 477
		2 220	2 220		795
		87 116	87 116		39 615
		231 444	231 444		42 099
378 66	418 642	21 467	440 109	39 982	82 816
1 79	2 140	2 843	4 983	341	4 580
1 91	2 393		2 393	475	900
	4 933	39	4 972	4 933	117
48 10	52 426	170 026	222 452	4 321	57 120
40 97	37 631	56 610	94 241	(3 341)	343 849
1 54	1 810	17 829	19 639	263	9 507
	14 577	1	14 578	14 577	570
2 19	2 495	104	2 599	302	5 357
210					00 500
213					26 589
(3 36	25 925		25 925	29 292	26 589 30 822

