



Ministry of Management Services Anne Kittredge (250) 387–0327 Anne.Kittredge@gov.bc.ca May 6, 2005 Issue: 05–04

-0.8

Nfld

Man

Que

Earnings & Employment Trends April 2005

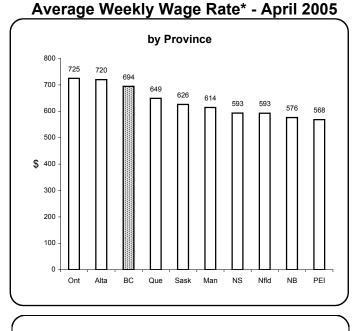
-1

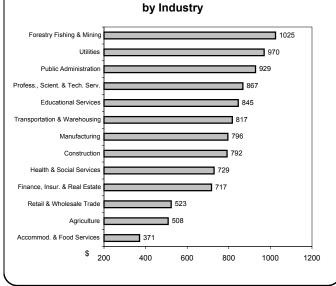
-3

BC

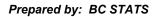
PEI Alta

Ont NS



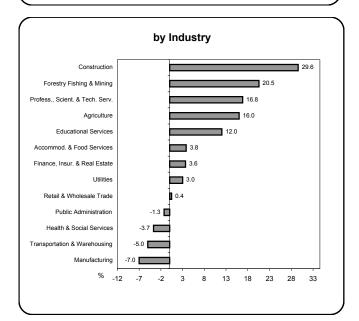


* Latest 12 month average



by Province 5 4.1 3.8 4 2 1.4 1.3 % 1.3 1.0 0.9 0.3 0.1 0

Employment Growth* - April 2005



* Month over same month previous year (unadjusted)

Source: Statistics Canada Labour Force Survey