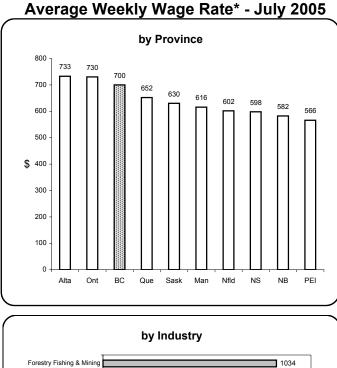




Services

Anne Kittredge (250) 387–0327 Anne.Kittredge@gov.bc.ca August 5 2005 Issue: 05–07

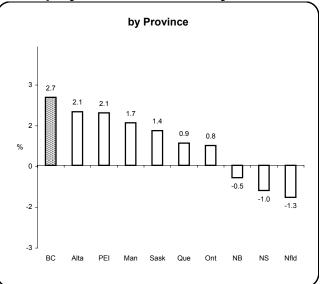


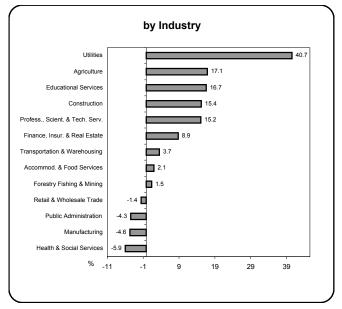
Utilities 1006 Public Administration 935 Profess., Scient. & Tech. Serv 894 Educational Services 847 Transportation & Warehousing Manufacturing 801 Construction 795 Health & Social Services 727 Finance, Insur. & Real Estate 714 Retail & Wholesale Trade 521 504 Agriculture Accommod. & Food Services 375 \$ 200 400 600 800 1000 1200

* Latest 12 month average



Employment Growth* - July 2005





* Month over same month previous year (unadjusted)

Source: Statistics Canada Labour Force Survey