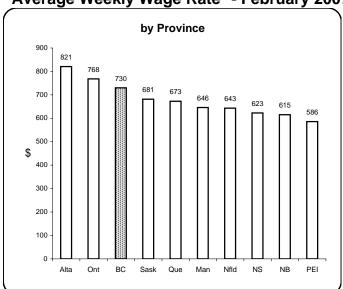


BC STATS

Service BC Ministry of Labour & Citizens' Services Karen Kirby (250) 387-0327 Karen.Kirby@gov.bc.ca March 9, 2007 Issue: 07-02

Earnings & Employment Trends ◆ February 2007

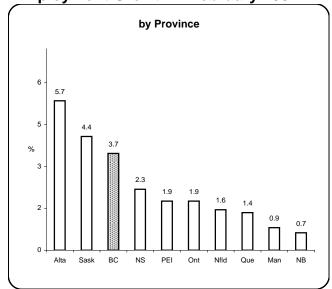
Average Weekly Wage Rate* - February 2007

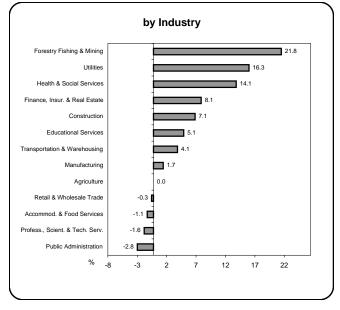


by Industry Utilities 11135 Forestry Fishing & Mining 1089 Public Administration 998 Profess., Scient. & Tech. Serv. 965 Transportation & Warehousing 853 Educational Services 846 Construction 834 Manufacturing 826 Finance, Insur. & Real Estate 764 Health & Social Services 756 Retail & Wholesale Trade 496 Accommod. & Food Services 378 \$ 200 400 600 800 1000 1200

* Latest 12 month average

Employment Growth* - February 2007





* Month over same month previous year (unadjusted)

Source: Statistics Canada Labour Force Survey

Prepared by: BC STATS