Amend Vehicle Without Fee Supplement

This supplement changes the unit number for an existing vehicle in a fleet.

Note: The effective date of a supplement is the same date that it is created by the online users and cannot be changed.

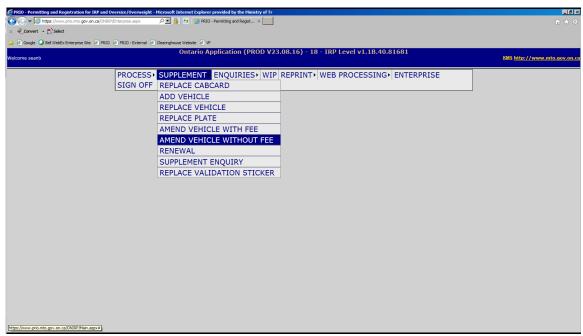
There are two things you need to do:

- Creating the Amend Vehicle Without Fee Supplement
- Amending the Vehicle

Creating the Amend Vehicle Without Fee Supplement

To create the Amend Vehicle Without Fee Supplement:

1. On the IRP Level Screen, hold mouse over **SUPPLEMENT**. A drop-down menu appears. 2. From the menu, click **AMEND VEHICLE WITHOUT FEE**.



The following screen appears:

PRIO - Permitting and Registration fo	or IRP and Oversize/Overweight - Microsoft Internet Explorer provi	ded by the Ministry of Tr		×
🚱 💿 🗢 🧉 https://www.prio.mto.gov.	.on.ca/ONIRP/Enterprise.aspx 🔎 🖬 🖘 ሯ PRIO - Permi	itting and Regist ×		
🗴 🍕 Convert 🕞 🔂 Select				
쓿 🕘 Google 🥥 Bell WebEx Enterprise Sit	te 🗿 PRIO 👂 PRIO - External 🎒 Clearinghouse Website 🎒 VP			
Welcome seanb	Ontario Applio	cation (PROD V23.08.16) - 18 - IRP Le	evel v1.1B.40.81681	KMS http://www.mto.gov.on.c
	PROCESS SUPPLEMENT EN	QUIRIES WIP REPRINT WEB P	ROCESSING	
		ny point in the transaction. Go to Web Processing : iew by MTO. After selecting SUBMIT, you will not t		
	Fleet Search		Amend Vehicle Without Fee	
	* Account No. : 37856 * Supplement Effective Date : 27/10/2016	Fleet No. :	Fleet Expiry Year :	
	[Proceed Refresh Quit	Help	

- 3. In the FLEET No. field, type the fleet number.
- 4. In the FLEET EXPIRY YEAR field, type the year of fleet expiry.
- 5. Click the **Proceed** button.

The Vehicle Details screen appears. (See top of page 4.)

Amending a Vehicle

To amend a vehicle:

- 1. On the Vehicle Details screen, under the heading, CHANGE VEHICLE DETAILS type a:
 - unit number in the UNIT No. field

Or

• VIN in the VIN field

Or

• Plate number in the PLATE No. field

Note: You can also place your cursor inside one of the three fields listed above, and select from a list of vehicles in your fleet. If applicable, you may select the "New Plate Required" checkbox if you require a new plate.

PRIO - Permitting and Registration for IRP and Oversize/Overweig			X
https://www.prio.mto.gov.on.ca/ONIRP/Enterprise.aspx	の 🔄 🔒 🖘 🏾 @ PRIO - Permitting and Regist ×		
X Convert - 🔂 Select			
🚖 🗟 Google 🥥 Bell WebEx Enterprise Site 🏮 PRIO 🗧 PRIO - Externa			
Welcome seanb	Ontario Application (PROD V	23.08.16) - 18 - IRP Level v1.1B.40.8	1681 KMS http://www.mto.gov.on.ca
	WgtGroup Vehicle Billing	Payment Credentials MainMenu Enquiries	^
Vehicle Deta			Amend Vehicle Without Fee
Change Vehic Unit No. :	le Details VIN :	Plate No.: System VIN:	Find
Account E		Plate Ho.	
Account			o. of Vehicles : 0
Expiry Mont Y	h / : 12 / 2016 Supplement No. : 1	Desc. : Amend Vehicle Without Fee	ffective Date : 27/10/2016
Vehicle Detai			
Permit Nun	ber: VIN	: * Permit Jurisdiction	
* Owner			:
Owner Phys Add			
1	/ear: Make	: Model	:
Vehicle Br	and : LCS Body Type	: LCS Vehicle Status	
Co	lour : Vehicle Cylinders		
* Unit	No.: • Vehicle Type	Financial Lessee	· · · · · · · · · · · · · · · · · · ·
A	xles : Combine Axles	: Seats	:
 IFTA Account 	No.: ON123456786 * Empty weight	Weight Group No.	
* Insurance Ex	piry : 20/02/2017 🛅 * Insurance Company	ACE INA INSURANCE * Policy No.	: 1237816
" Purchase F	rice : Purchase Date	EDD/MM/YYYY	
Purchase Loca	tion : Ontario Taxable Price		. ~
HST Nur	ber: Seller Dealer Number	Seller Dealer Override Number	
Buyer De Nurr			. ~
		Plate Disposition	
Use Existing P	late : D Existing Plate	: New Plate Required	
	on Requirements For Admin Fee and Fee Calcula	tion	
Colorado Dis	tance : Y Y UT Special Truck : N	✓ MCO Provided : N ✓	Colorado Trailer : N
Commant			^

2. Click Find.

The system displays the information for the vehicle that you requested:

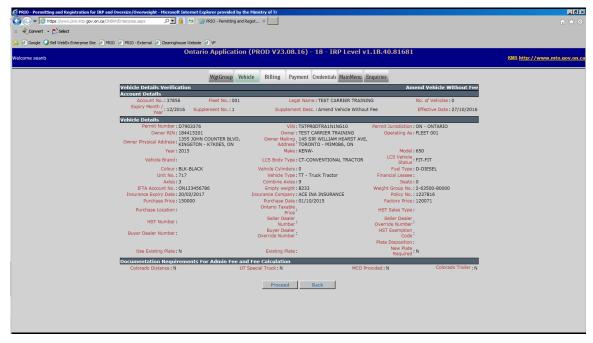
PRIO - Permitting and Registration for IR		met Explorer provided by the I			× ↑ ☆ ©
X Convert - Select					
	PRIO 🗿 PRIO - External 🧧 Clearinghouse W	abrita 🦳 VD			
by E only C on many and put out			PROD V23.08.16) - 18 -	IRP Level v1.1B.40.81681	
Welcome seanb					KMS http://www.mto.gov.on.ca
		The second se	TTT	Y Y Y	
		WgtGroup Vehicle	Billing Payment Credenti	als MainMenu Enquiries	^
	Vehicle Details			Amend Vehic	e Without Fee
	Change Vehicle Details Unit No.:	VIN:	Plate No. :	System VIN :	Find
	Account Details	VIN:	Plate No. :	System VIN :	Find
	Account No. : 37856	Fleet No. : 00	1 Legal Name : TEST CAR	RIER TRAINING No. of Vehicles :	0
	Expiry Month / : 12 / 2016	Supplement No. : 1	Supplement : Amend V	ahicle Without Fee Effective Date : 2	7/10/2016
	Year . 12 / 2010 Vehicle Details		Desc.		
1	Permit Number : D7903376		* VIN : TSTPRODTRA1N1NO	10 * Permit : ON - ONTARIO	
	* Owner RIN: 184415201		* Owner : TEST CARRIER TRA		
	Owner Physical : 1355 JOHN Address	COUNTER BLVD	Address: 145 SIR WILLIAM H	EARST AVE	
	Year: 2015		Make : KENW	Model : 650	
1	Vehicle Brand :	10	5 Body Type : CT-CONVENTIONAL	TRACTOR LCS Vehicle : FIT-FIT Status	
	Colour : BLK-BLACK		le Cylinders : 0	* Fuel Type : D-DIESEL	
	* Unit No. : 1			Financial Lessee :	
	Axles: 3		mbine Axles : 9	Seats : 0	
	* IFTA Account No. : ON1234567	786 * E	mpty weight : 8233	Weight Group No. : 2-63500-80000	✓
	* Insurance Expiry : 20/02/2013 Date:	7 Tinsuran	ce Company : ACE INA INSURANC		
	* Purchase Price : 150000		rchase Date : 01/10/2015	Factory Price : 120071	
	Purchase Location :		axable Price :	HST Sales Type : Seller Dealer	~
	HST Number :		aler Number :	Override Number	
	Buyer Dealer . Number		Buyer Dealer :	Code :	×
				Plate Disposition :	~
	Use Existing Plate : 🗌	E	xisting Plate :	New Plate Required :	
	Documentation Requiremen				
	Colorado Distance : N 🗸 🗸	UT Special	Truck : N 💙	MCO Provided : N 🗸 Colorado	irailer : N 🗸
	Comments :			^	×

- 3. Depending on what you need to change, update one or more of the following fields:
 - UNIT NO.
 - IFTA ACCOUNT NO.
 - INSURANCE EXPIRY DATE
 - INSURANCE COMPANY
 - POLICY NO.

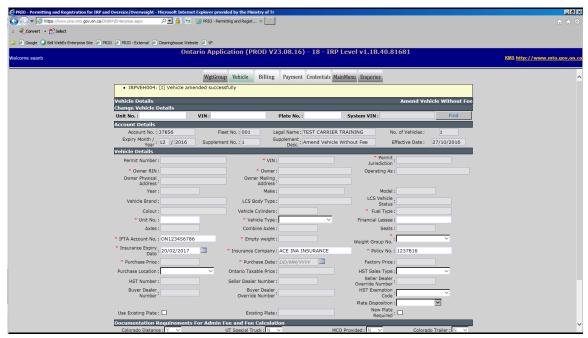
4. After updating the appropriate fields, click the **Proceed** button at the bottom of the screen:

PRIO - Permitting and Registration for	RP and Oversize/Overweight - Microsoft Internet Explorer provided by the Ministry of Tr		JE X
🔁 🕘 🗢 🥖 https://www.prio.mto.gov.a	ca/ONIRP/Enterprise.aspx 🔎 🔄 🔒 🖘 🏼 🙆 PRIO - Permitting and Regist 🗴 📃		
🗴 🍕 Convert 🝷 📩 Select			
👍 🧧 Google 🥥 Bell WebEx Enterprise Site	🖹 PRIO 🗿 PRIO - External 🧧 Clearinghouse Website 🧧 VP		
	Ontario Application (PROD V	23.08.16) - 18 - IRP Level v1.1B.40.81681	
Welcome seanb			KMS http://www.mto.gov.on.ca
	Account Details		
		Legal Name : TEST CARRIER TRAINING No. of Vehicles : 0	<u>^</u>
	Expiry Month /	Desc. : Amend Vehicle Without Fee Effective Date : 27/10/2016	
	Vehicle Details		
	Permit Number : D7903376 * VIN	: TSTPRODTRA1N1NG10 ** Permit : ON - ONTARIO Jurisdiction :	
	* Owner RIN: 184415201 * Owner	TEST CARRIER TRAINING Operating As: FLEET 001	
	Owner Physical : 1355 JOHN COUNTER BLVD Owner Mailing Address	: 145 SIR WILLIAM HEARST AVE	
		KENW Model : 650	
	Vehicle Brand : LCS Body Type	CT-CONVENTIONAL TRACTOR	
	Colour : BLK-BLACK Vehicle Cylinders		
	* Unit No.: 717 * Vehicle Type	Financial Lessee :	
	* Axles: 3 * Combine Axles	9 Seats : 0	
	* IFTA Account No. : ON123456786 * Empty weight	:: 8233 Weight Group No. : 2-63500-80000	
	* Insurance Expiry : 20/02/2017 Insurance Company	ACE INA INSURANCE Policy No. : 1237816	
	Purchase Price : 150000 Purchase Date Ontario Taxable Price		
		Sollar Daylor	
	HST Number : Seller Dealer Number Buyer Dealer Buyer Dealer	Override Number	
	Number Override Number		
		Plate Disposition :	
	Use Existing Plate : Existing Plate	: New Plate Required :	
	Documentation Requirements For Admin Fee and Fee Calcula		
	Colorado Distance : N 🗸 UT Special Truck : N	✓ MCO Provided : N ✓ Colorado Trailer : N ✓	
	Comments :	<u>Ô</u>	
		×	
	Add/Update Co	mment Clear Comment	
	Proceed Done Cancel	Vehicle List Refresh Quit Help	
			*

The Vehicle Details Verification screen appears (please verify information):



5. To complete amending the vehicle, click the **Proceed** button. The blank vehicle screen appears:



If required, you may amend more vehicles. Once you have amended all vehicles that need to be amended, click the **Done** button to move on to Billing.