

Daily Epidemiologic Summary

COVID-19 in Ontario: January 15, 2020 to October 28, 2020

This report includes the most current information available from CCM and other case management systems (CCM plus) as of **October 28, 2020**.

Please visit the interactive <u>Ontario COVID-19 Data Tool</u> to explore recent COVID-19 data by public health unit, age group, sex, and trends over time.

A weekly summary report is available with additional information to complement the daily report.

This **daily** report provides an epidemiologic summary of recent COVID-19 activity in Ontario. The change in cases is determined by taking the cumulative difference between the current day and the previous day.

Highlights

- There are a total of 73,819 confirmed cases of COVID-19 in Ontario reported to date.
- Compared to the previous day, this represents:
 - An increase of 934 confirmed cases (percent change of +12.0%)
 - An increase of 10 deaths (percent change of +100.0%)
 - An increase of 820 resolved cases (percent change of +6.1%)

In this document, the term 'change in cases' refers to cases publicly reported by the province for a given day. Data corrections or updates can result in case records being removed and or updated from past reports and may result in subset totals for updated case counts (i.e., age group, gender) differing from the overall updated case counts.

The term public health unit reported date in this document refers to the date local public health units were first notified of the case.

Case Characteristics

	Change in cases October 27	Change in cases October 28	Percentage change October 28 compared to October 27	Cumulative case count as of October 28
Total number of cases	834	934	+12.0%	73,819
Number of deaths	5	10	+100.0%	3,118
Number resolved	773	820	+6.1%	63,123

Table 1a. Summary of recent confirmed cases of COVID-19: Ontario

Note: The number of cases publicly reported by the province each day may not align with case counts reported to public health on a given day; public health unit reported date refers to the date local public health was first notified of the case.

	Change in cases October 27	Change in cases October 28	Cumulative case count as of October 28
Gender: Male	424	489	35,499
Gender: Female	410	457	37,895
Ages: 19 and under	125	138	7,591
Ages: 20-39	313	348	26,703
Ages: 40-59	230	279	21,041
Ages: 60-79	121	114	11,106
Ages: 80 and over	42	57	7,361

Table 1b. Summary of recent confirmed cases of COVID-19 by age group and gender: Ontario

Note: Not all cases have a reported age or gender reported. Data corrections or updates can result in case records being removed and or updated from past reports and may result in subset totals (i.e., age group, gender) differing from past publicly reported case counts.

Data Source: CCM plus

Table 2. Summary of recent confirmed cases of COVID-19 in school aged children by agegroup, August 30 to October 28, 2020: Ontario

	Change in cases October 27	Change in cases October 28	Cumulative case count from August 30 to October 28
Ages: 4 to 8	N/A	40	866
Ages: 9 to 13	N/A	31	1,089
Ages: 14 to 17	N/A	38	1,171

Note: Includes all confirmed cases of COVID-19 for specified ages, regardless of school attendance. Data corrections or updates can result in case records being removed and or updated from past reports and may result in subset totals (i.e., age group) differing from past publicly reported case counts.

Data Source: CCM plus

Long-term care home cases	Change in cases October 27	Change in cases October 28	Cumulative case count as of October 28
Residents	32	28	6,765
Health care workers	3	11	2,851
Deaths among residents	2	5	2,001
Deaths among health care workers	0	0	8

Table 3. Summary of recent confirmed cases of COVID-19 in long-term care homes: Ontario

Note: Information on how long-term care home residents and health care workers are identified is available in the technical notes. Also, the change in cases in these categories may represent existing case records that have been updated.

Time

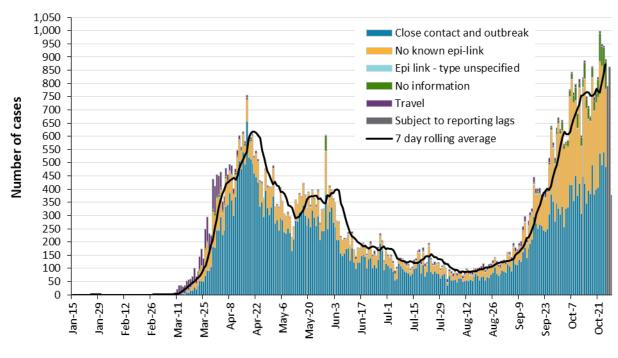


Figure 1. Confirmed cases of COVID-19 by likely acquisition and public health unit reported date: Ontario, January 15, 2020 to October 28, 2020

Reported date

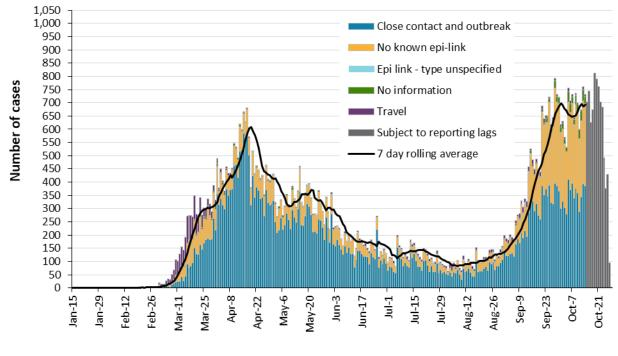


Figure 2. Confirmed cases of COVID-19 by likely acquisition and approximation of symptom onset date: Ontario, January 15, 2020 to October 28, 2020

Episode date

Note: Not all cases may have an episode date and those without one are not included in the figure. Episode date is defined and available in the technical notes.

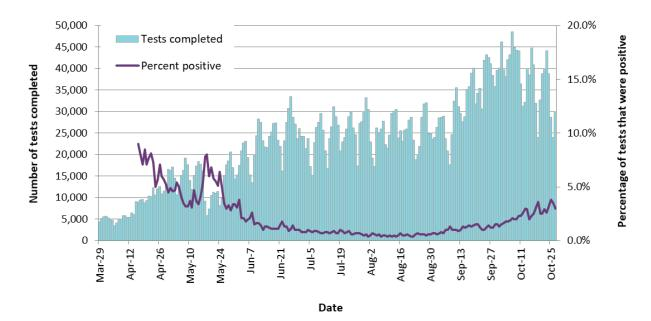


Figure 3. Number of COVID-19 tests completed and percent positivity: Ontario, March 29, 2020 to October 27, 2020

Note: The number of tests performed does not reflect the number of specimens or persons tested. More than one test may be performed per specimen or per person. As such, the percentage of tests that were positive does not necessarily translate to the number of specimens or persons testing positive.

Data Source: The Provincial COVID-19 Diagnostics Network, data reported by member microbiology laboratories.

Severity

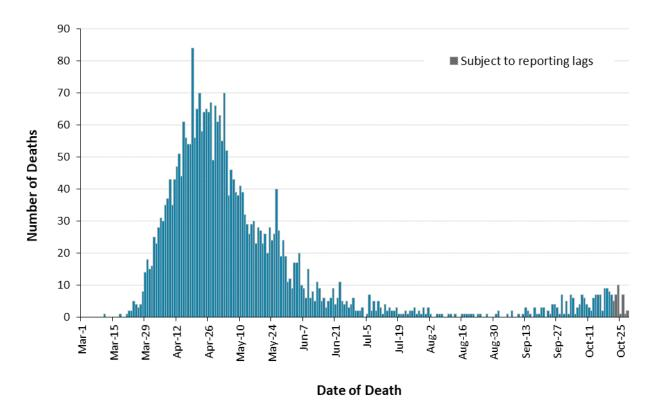


Figure 4. Confirmed deaths among COVID-19 cases by date of death: Ontario, March 1, 2020 to October 28, 2020

Note: Cases without a death date are not included in the figure.

	Cumulative case count as of October 28	Percentage of all cases
Cumulative deaths reported (please note there may be a reporting delay for deaths)	3,118	4.2%
Deaths reported in ages: 19 and under	1	0.0%
Deaths reported in ages: 20-39	11	0.0%
Deaths reported in ages: 40-59	131	0.6%
Deaths reported in ages: 60-79	835	7.5%
Deaths reported in ages: 80 and over	2,140	29.1%
Ever in ICU	1,222	1.7%
Ever hospitalized	5,906	8.0%

Table 4. Confirmed cases of COVID-19 by severity: Ontario

Note: Not all cases have an age reported. Data corrections or updates can result in case records being removed and/or updated and may result in totals differing from past publicly reported case counts. **Data Source:** CCM plus

Geography

Table 5. Summary of recent confirmed cases of COVID-19 by public health unit and region:Ontario

Public Health Unit Name	Change in cases October 27	Change in cases October 28	Cumulative case count	Cumulative rate per 100,000 population
Northwestern Health Unit	2	0	73	83.3
Thunder Bay District Health Unit	0	0	115	76.7
TOTAL NORTH WEST	2	0	188	79.1
Algoma Public Health	1	0	43	37.6
North Bay Parry Sound District Health Unit	0	1	46	35.5
Porcupine Health Unit	0	1	96	115.1
Public Health Sudbury & Districts	0	0	124	62.3
Timiskaming Health Unit	0	0	17	52.0
TOTAL NORTH EAST	1	2	326	58.3
Ottawa Public Health	76	58	6,809	645.6
Eastern Ontario Health Unit	14	13	571	273.6
Hastings Prince Edward Public Health	0	1	74	43.9
Kingston, Frontenac and Lennox & Addington Public Health	0	2	179	84.1
Leeds, Grenville & Lanark District Health Unit	2	6	448	258.7
Renfrew County and District Health Unit	1	0	97	89.3

Public Health Unit Name	Change in cases October 27	Change in cases October 28	Cumulative case count	Cumulative rate per 100,000 population
TOTAL EASTERN	93	80	8,178	424.5
Durham Region Health Department	26	19	2,933	411.7
Haliburton, Kawartha, Pine Ridge District Health Unit	1	0	252	133.4
Peel Public Health	186	169	13,382	833.3
Peterborough Public Health	0	0	147	99.3
Simcoe Muskoka District Health Unit	17	15	1,343	224.0
York Region Public Health	121	95	6,512	531.2
TOTAL CENTRAL EAST	351	298	24,569	548.3
Toronto Public Health	299	420	26,315	843.3
TOTAL TORONTO	299	420	26,315	843.3
Chatham-Kent Public Health	2	5	406	381.9
Grey Bruce Health Unit	0	-1	162	95.4
Huron Perth Public Health	0	3	147	105.2
Lambton Public Health	0	0	369	281.8
Middlesex-London Health Unit	2	9	1,120	220.7
Southwestern Public Health	0	5	317	149.9
Windsor-Essex County Health Unit	3	5	2,809	661.2
TOTAL SOUTH WEST	7	26	5,330	315.2
Brant County Health Unit	0	9	328	211.3

Public Health Unit Name	Change in cases October 27	Change in cases October 28	Cumulative case count	Cumulative rate per 100,000 population
City of Hamilton Public Health Services	18	28	1,744	294.5
Haldimand-Norfolk Health Unit	3	2	524	459.3
Halton Region Public Health	24	35	1,969	318.0
Niagara Region Public Health	17	16	1,383	292.7
Region of Waterloo Public Health and Emergency Services	11	13	2,114	361.8
Wellington-Dufferin-Guelph Public Health	8	5	851	272.8
TOTAL CENTRAL WEST	81	108	8,913	312.8
TOTAL ONTARIO	834	934	73,819	496.6

Notes: Health units with data corrections or updates could result in records being removed from totals resulting in negative counts. Due to technical issues and ongoing updates to data previously entered, data reported for Toronto may fluctuate over the next two days and differ from locally reported counts.

Outbreaks

Table 6. Summary of recent confirmed COVID-19 outbreaks reported in long-term care homes, retirement homes and hospitals by status: Ontario

Institution type	Change in outbreaks October 27	Change in outbreaks October 28	Number of ongoing outbreaks	Cumulative number of outbreaks reported
Long-term care homes	0	0	79	552
Retirement homes	4	3	53	266
Hospitals	1	2	21	127

Note: Ongoing outbreaks includes all outbreaks that are 'Open' in iPHIS without a 'Declared Over Date' recorded.

Data Source: iPHIS

Technical Notes

Data Sources

- The data for this report were based on:
 - Information extracted from the Ontario Ministry of Health (Ministry) integrated Public Health Information System (iPHIS) database for Toronto Public Health as of October 28, 2020 at 3 p.m.
 - Information successfully uploaded to the Ministry from Local Systems: Toronto Public Health (Coronavirus Rapid Entry System) CORES, The Ottawa Public Health COVID-19 Ottawa Database (The COD) and Middlesex-London COVID-19 Case and Contact Management Tool (CCMtool) as of October 28, 2020 at 2 p.m.
 - Information successfully uploaded to the Ministry from the Public Health Case and Contact Management Solution (CCM) for all other PHUs as of **October 28, 2020 at 1 p.m.**
- CCM and CCM plus (which includes CCM, iPHIS, CORES, The COD and COVID-19 CCMtool) are dynamic disease reporting systems, which allow ongoing updates to data previously entered. As a result, data extracted from CCM and the Local Systems represent a snapshot at the time of extraction and may differ from previous or subsequent reports.
- Ontario population projection data for 2020 were sourced from Ministry, IntelliHEALTH Ontario. Data were extracted on November 26, 2019.
- COVID-19 test data were based on information from The Provincial COVID-19 Diagnostics Network, reported by member microbiology laboratories.

Data Caveats

- The data only represent cases reported to public health units and recorded in CCM plus. As a result, all counts will be subject to varying degrees of underreporting due to a variety of factors, such as disease awareness and medical care seeking behaviours, which may depend on severity of illness, clinical practice, changes in laboratory testing, and reporting behaviours.
- Lags in CCM plus data entry due to weekend staffing may result in lower case counts than would otherwise be recorded.
- Only cases meeting the confirmed case classification as listed in the MOH <u>COVID-19 case</u> <u>definition</u> are included in the report counts from CCM plus. This includes persons with a positive detection of serum/plasma immunoglobulin G (IgG) antibodies to SARS-CoV-2, which was added to the confirmed case definition on August 6, 2020.
- The number of tests performed does not reflect the number of specimens or persons tested. More than one test may be performed per specimen or per person. As such, the percentage of tests that were positive does not necessarily translate to the number of specimens or persons testing positive.

- Reported date is the date the case was reported to the public health unit.
- Case episode date is based on an estimate of the best date of disease onset. This date is calculated based on either the date of symptom onset, specimen collection/test date, or the date reported to the public health unit.
- Resolved cases are determined only for COVID-19 cases that have not died. Cases that have died are considered fatal and not resolved. The following cases are classified as resolved:
 - Cases that are reported as 'recovered' in CCM
 - Cases that are not hospitalized and are 14 days past their episode date
 - Cases that are currently hospitalized (no hospital end date entered) and have a status of 'closed' in CCM (indicating public health unit follow-up is complete) and are 14 days past their symptom onset date or specimen collection date
- Hospitalization includes all cases for which a hospital admission date was reported at the time of data extraction. It includes cases that have been discharged from hospital as well as cases that are currently hospitalized. Emergency room visits are not included in the number of reported hospitalizations.
- ICU admission includes all cases for which an ICU admission date was reported at the time of data extraction. It is a subset of the count of hospitalized cases. It includes cases that have been treated or that are currently being treated in an ICU.
- Orientation of case counts by geography is based on the diagnosing health unit (DHU). DHU refers to the case's public health unit of residence at the time of illness onset and not necessarily the location of exposure. Cases for which the DHU was reported as MOH (to signify a case that is not a resident of Ontario) have been excluded from the analyses.
- Likely source of acquisition is determined by examining the epidemiologic link and epidemiologic link status fields in CCM and local systems. If no epidemiologic link is identified in those fields the risk factor fields are examined to determine whether a case travelled, was associated with an outbreak, was a contact of a case, had no known epidemiological link (sporadic community transmission) or was reported to have an unknown source/no information was reported. Some cases may have no information reported if the case is untraceable, was lost to follow-up or referred to FNIHB. Cases with multiple risk factors were assigned to a single likely acquisition source group which was determined hierarchically in the following order:
 - For cases with an episode date on or after April 1, 2020: Outbreak-associated > close contact of a confirmed case > travel > no known epidemiological link > information missing or unknown
 - For cases with an episode date *before* April 1, 2020: Travel > outbreak-associated > close contact of a confirmed case > no known epidemiological link > information missing or unknown

- Deaths are determined by using the outcome field in CCM plus. Any case marked 'Fatal' is included in the deaths data. The CCM field Type of Death is not used to further categorize the data.
 - The date of death is determined using the outcome date field for cases marked as 'Fatal' in the outcome field.
- CCM/iPHIS cases for which the Disposition Status was reported as ENTERED IN ERROR, DOES NOT MEET DEFINITION, DOES NOT MEET, IGNORE, DUPLICATE-DO NOT USE, or any variation on these values have been excluded. The provincial case count for COVID-19 includes cases that are counted once across all systems from which the case data are obtained. Duplicate records may exist if these records were not identified and resolved prior to data upload to the Ministry.
- Ongoing outbreaks are those that are reported in iPHIS as 'Open' without a 'Declared Over Date' recorded.
- 'Long-term care home residents' includes cases that reported 'Yes' to the risk factor 'Resident of a long-term care home'; or 'Yes' to the risk factor 'Resident of nursing home or other chronic care facility' and reported to be part of an outbreak assigned as a long-term care home (via the Outbreak number or case comments field); or were reported to be part of an outbreak assigned as a long-term care home (via the outbreak number or case comments field) with an age over 70 years and did not report 'No' to the risk factors 'Resident of long-term care home' or 'Resident of nursing home or other chronic care facility'. 'Long-term care home residents' excludes cases that reported 'Yes' to any of the health care worker occupational risk factors.
- The 'health care workers' variable includes cases that reported 'Yes' to any of the occupation of health care worker, doctor, nurse, dentist, dental hygienist, midwife, other medical technicians, personal support worker, respiratory therapist, first responder.
- 'Health care workers associated with long-term care outbreaks' includes 'health care workers' reported to be part of an outbreak assigned as a long-term care home (via the outbreak number or case comments field). Excludes cases that reported 'Yes' to risk factors 'Resident of long-term care home' or 'Resident of nursing home or other chronic care facility' and 'Yes' to the calculated 'health care workers' variable.
- Percent change is calculated by taking the difference between the current day and previous day, divided by the previous day count.

Disclaimer

This document was developed by Public Health Ontario (PHO). PHO provides scientific and technical advice to Ontario's government, public health organizations and health care providers. PHO's work is guided by the current best available evidence at the time of publication.

The application and use of this document is the responsibility of the user. PHO assumes no liability resulting from any such application or use.

This document may be reproduced without permission for non-commercial purposes only and provided that appropriate credit is given to PHO. No changes and/or modifications may be made to this document without express written permission from PHO.

Citation

Ontario Agency for Health Protection and Promotion (Public Health Ontario). Epidemiologic summary: COVID-19 in Ontario – January 15, 2020 to October 28, 2020. Toronto, ON: Queen's Printer for Ontario; 2020.

For Further Information

For more information, email <u>cd@oahpp.ca</u>.

Public Health Ontario

Public Health Ontario is an agency of the Government of Ontario dedicated to protecting and promoting the health of all Ontarians and reducing inequities in health. Public Health Ontario links public health practitioners, front-line health workers and researchers to the best scientific intelligence and knowledge from around the world.

For more information about PHO, visit publichealthontario.ca.

